

# Coronavirus Disease 2019 (COVID-19)

## CDC COVID Data Tracker

Maps, charts, and data provided by the CDC

Case Trends ▾

County View

Laboratory ▾

Community Impact ▾

Unique Populations ▾

COVID-19 Home

[Healthcare Personnel](#)

[Pandemic Vulnerability Index](#)

[Correctional Facilities](#)

[Underlying Medical Conditions](#)

### Confirmed COVID-19 Cases in US Correctional and Detention Facilities By State

Overall

Cases

Deaths

1,291

Affected Facilities

267,130

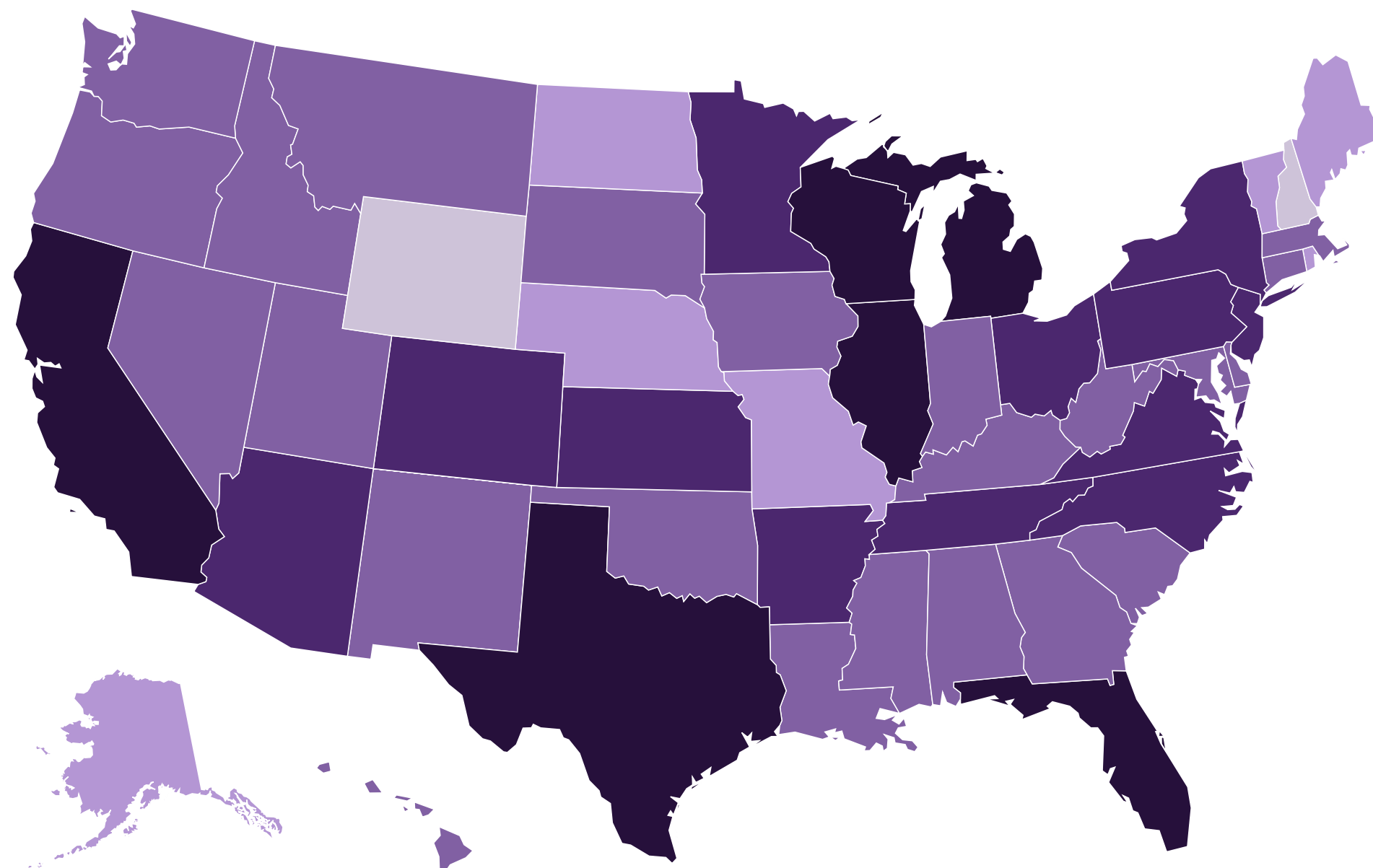
Total Cases

219,253

Total Resident Cases

47,877

Total Staff Cases



Jurisdiction	Resident	Staff	Total Cases
California*	28,453	7,166	35,619
Texas	27,908	5,965	33,873
Florida	18,277	3,845	22,122
Michigan	14,136	2,055	16,191
Wisconsin	9,285	1,856	11,141
Illinois	7,182	3,053	10,235
Arkansas	9,798	0	9,798
Ohio	7,140	2,614	9,754
Tennessee	6,279	795	7,074
Arizona	5,775	1,150	6,925
North Carolina	6,638	0	6,638
Kansas	5,504	792	6,296
New York*	2,185	3,335	5,520
Colorado	5,502	0	5,502
Pennsylvania*	4,052	1,274	5,326
Virginia	5,233	15	5,248
New Jersey	2,808	1,304	4,112

Last updated 07-Dec-20

Total Number of Cases

A: 0-100

B: 101-1,000

C: 1,001-5,000

D: 5,001-9,999

E: 10,000+

31-Mar-20

02-Dec-20

Reported data from

Data Through

Cases are reported by state Department of Corrections and the Federal Bureau of Prisons at the facility-level unless indicated by \*, which designates cumulative state-wide totals (county-wide for DC) from one or more facilities, not named, in addition to cases reported from any named facilities. Data contain cumulative confirmed COVID-19 counts in U.S. correctional and detention facilities, separately for staff and residents, starting from March 31, 2020. Data collected from the Department of Corrections websites are principally represented by prisons, with exception of a few states that include jails. Citation: UCLA Law COVID-19 Behind Bars Data Project, <https://law.ucla.edu/centers/criminal-justice/criminal-justice-program/related-programs/covid-19-behind-bars-data-project/>

Microsoft Power BI

< 2 of 3 >















[View and Download](#) COVID-19 Case Surveillance Public Use Data

#### HAVE QUESTIONS?

-  Visit CDC-INFO
-  Call 800-232-4636
-  Email CDC-INFO
-  Open 24/7

#### CDC INFORMATION

- About CDC
- Jobs
- Funding
- Policies
- File Viewers & Players

#### Privacy

- FOIA
- No Fear Act
- OIG
- Nondiscrimination
- Accessibility

#### CONNECT WITH CDC

- 
- 
- 
- 
- 
- 
- 
- 
- 
- 