

# NONCOAL CONTRACTOR MINING FACTS – 2005

The Mine Safety and Health Administration (MSHA) defines an independent contractor as any person, partnership, corporation, subsidiary of a corporation, firm, association or other organization that contracts to perform services or construction at a mine. Contractors that perform specific types of work are required to report the number of employees who work at coal mines and noncoal mines.

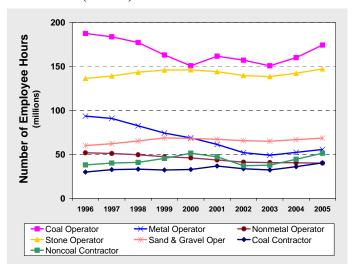
### **Companies**

In 2005, a total of 4,297 contracting companies reported employment at noncoal mines to MSHA, or 63.2% of all independent contractor companies.

## **Employees**

A total of 46,623 employees,<sup>1</sup> corresponding to 25,590 full-time equivalent (FTE)<sup>2</sup> employees, were reported by noncoal contractors to MSHA.

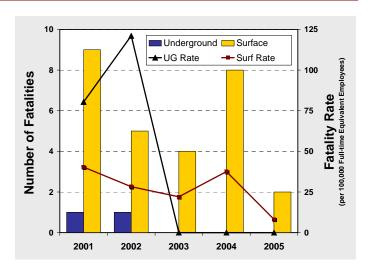
- Within the mining sectors,<sup>3</sup> noncoal contractor employees comprised 8.9% of all employee hours reported to MSHA.
- Noncoal contractor employee hours were reported for both underground (4.1%) and surface (95.9%) work locations.<sup>4</sup>



### **Fatalities**

Two occupational fatalities occurred among noncoal contractor employees in 2005, accounting for 28.6% of all fatalities attributed to independent contractors.

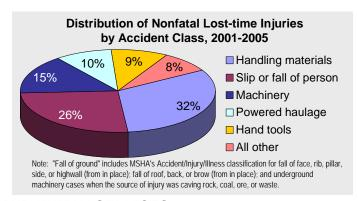
• Both fatalities were at the surface work location. The noncoal contractor fatality rate was 7.8 fatalities per 100,000 FTE employees.



# **Nonfatal Lost-time Injuries**

There were 420 nonfatal lost-time injuries among noncoal contractor employees (31 at underground and 389 at surface work locations) occurring at a rate of 1.6 injuries per 100 FTE employees. These injuries resulted in 21,011 days lost<sup>5</sup> from work, comprising 4.6% of days lost across all mining sectors.

- The underground nonfatal lost-time injury rate for noncoal contractor employees was 2.9 per 100 FTE workers, while the surface rate was 1.6.
- The most frequent classification of nonfatal lost-time injuries reported for noncoal contractor employees involved handling materials (n=130; 31.0%), followed by slip or fall of person (n=117; 27.9%).
- In 2005, the most frequently reported body parts injured were the back (n=75; 17.9%; 3,096 days lost from work) and fingers (n=57; 13.6%; 2,461 days lost from work).







Mining Characteristics, 2005						
Commodity and Type of Employer	No. of Mines	No. of Companies	No. of Employees <sup>1</sup>	No. of FTE Employees <sup>2</sup>	Fatality Rate	Nonfatal Lost-time Injury Rate
Coal Operator	2,063		78,281	87,184	19.5	3.5
Metal Operator	263		26,442	27,773	18.0	2.4
Nonmetal Operator	739		19,678	20,014	20.0	2.5
Stone Operator	4,490		69,759	73,650	20.4	3.1
Sand and Gravel Operator	7,111		37,705	34,258	26.3	2.5
Operator Total	14,666		231,865	242,879	20.6	3.0
Coal Contractor		2,503	32,639	20,136	24.8	2.7
Noncoal Contractor		4,297	46,623	25,590	7.8	1.6
Contractor Total		6 800	79 262	45 726	15.3	21

Fatality rates were computed per 100,000 FTE employees. Nonfatal lost-time injury rates were computed per 100 FTE employees.

Data source: Publicly released files of employment and accident/injury/illness data collected by MSHA under 30 CFR 50.

**Notes:** All analyses exclude office employees, except for the total number of mining operations. Analyses of fatalities exclude all individuals under 17 years of age and all individuals who were not classified as employees of a mining operator or mining contractor. Further statistical methodology is available on the NIOSH Internet [http://www.cdc.gov/niosh/mining/statistics/method.htm].

311,127

288,605

19.8

2.9

**TOTAL** 

To receive NIOSH documents or for more information about occupational safety and health topics, contact NIOSH at **1–800–CDC–INFO** (1–800–232–4636)

1-888-232-6348 (TTY) e-mail: cdcinfo@cdc.gov

or visit the NIOSH Web site at http://www.cdc.gov/niosh

DHHS (NIOSH) Publication No. 2008-156

<sup>&</sup>lt;sup>1</sup>Number of employees is the average number of persons working at individual establishments during calendar quarters of active operations.

 $<sup>^{2}</sup>$ Full-time equivalent employees were computed using reported employee hours (2,000 hours = 1 FTE).

<sup>&</sup>lt;sup>3</sup>Mining sectors: coal operators, metal operators, nonmetal operators, stone operators, sand and gravel operators, coal contractors, and noncoal contractors.

<sup>&</sup>lt;sup>4</sup>Surface work locations include surface operations at underground mines (surface shops and yards, tipple physically located at the mine site), surface operations (strip or open pit mines including associated shops and yards), dredge (mining operations conducted from a platform floating on water), other surface operations (brine pumping, etc.), independent shops and yards not associated with a specific mine, and mill or preparation plant.

<sup>&</sup>lt;sup>5</sup>Includes actual days away from work and/or days of restricted work activity. For permanently disabling injuries only, statutory days charged by MSHA were used if they exceeded the total lost workdays.