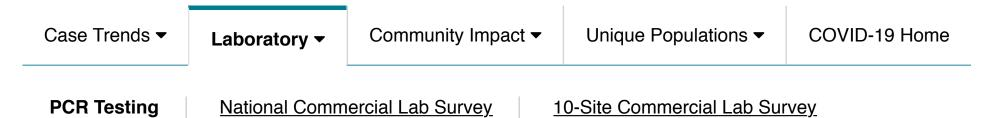
Search A-Z Index

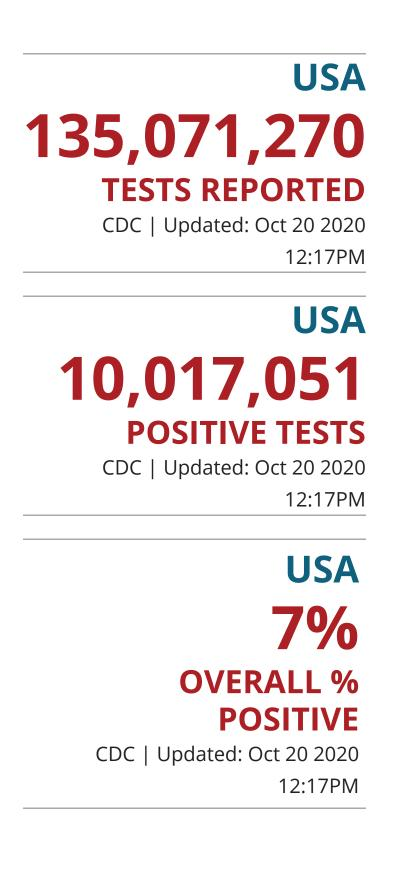
## Coronavirus Disease 2019 (COVID-19)

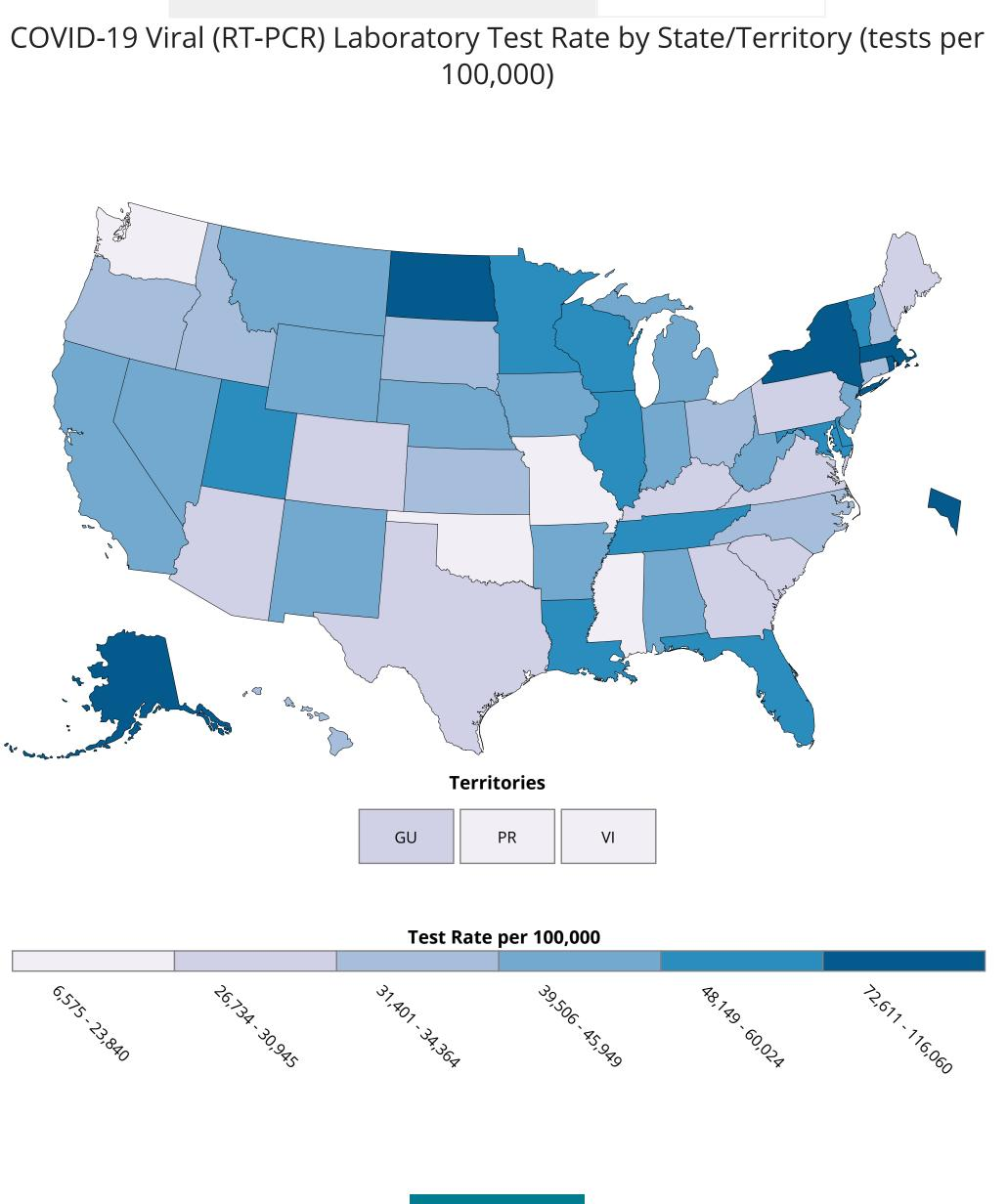
## CDC COVID Data Tracker

Maps, charts, and data provided by the CDC



## United States Laboratory Testing





**Percent Positive** 

**Tests Performed** 

COVID-19 Viral (RT-PCR) Test Rate by State/Territory

X

Tests per 100,000

State/Territory		
State <b>\$</b>	Tests per 100K	% Positive
New York	116,060	0-5%
North Dakota	97,768	0-5%
Alaska	95,651	0-5%
Rhode Island	80,551	0-5%
District of Columbia	73,244	0-5%
Massachusetts	72,611	0-5%
Vermont	60,024	0-5%
Wisconsin	56,039	6-10%
Louisiana	55,784	6-10%
Maryland	54,928	6-10%
Delaware	53,281	0-5%
Minnesota	53,148	6-10%
Florida	51,186	11-20%
Utah	50,879	6-10%
Illinois	48,612	6-10%
Tennessee	48,149	6-10%
Michigan	45,949	0-5%
Iowa	45,739	6-10%
Indiana	43,908	6-10%
West Virginia	43,038	0-5%
California	42,553	6-10%
Nebraska	42,464	11-20%
New Mexico	41,646	0-5%
New Jersey	41,381	0-5%
Alabama	40,601	11-20%
Arkansas	40,321	6-10%
Nevada	40,130	6-10%
Montana	39,649	6-10%
Myomina	39 506	N-5%

CDC | Updated: Oct 20 2020 12:17PM

**Disclaimer:** The data presented above represent viral COVID-19 laboratory test (reverse transcription polymerase chain reaction) results from laboratories in the United States, including commercial and reference laboratories, public health laboratories, hospital laboratories, and other testing locations. The data represent laboratory test totals—not individual people—and exclude antibody and antigen tests. The data are provisional and subject to change. The data presented may not include counts for the most recent 3 days due to the time it takes to report testing information. The data may also not include results from all testing sites within a jurisdiction (e.g., point-of-care test sites) and therefore reflect the majority, but not all, COVID-19 tests in the United States. The data do not include COVID-19 antigen or antibody testing results.

Download Map

The data are reported to state and jurisdictional health departments in accordance with applicable state or local law and in accordance with the Coronavirus Aid, Relief, and Economic Security (CARES) Act (CARES Act Section 18115). The data for each state are sourced from either data submitted directly by the state health department via COVID-19 electronic laboratory reporting (CELR), or a combination of commercial, public health, and in-house hospital laboratories. CELR data are used for states that either submit line-level data or submit aggregate counts that do not include antigen or antibody tests. The data are available for public use on HealthData.Gov.

