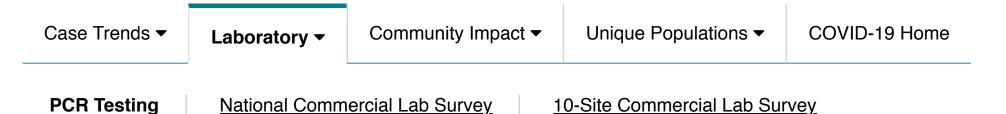
A-Z Index Q Search

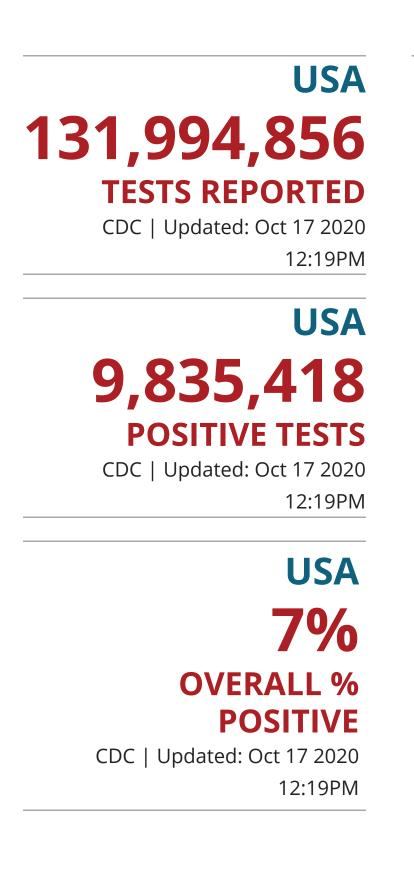
Coronavirus Disease 2019 (COVID-19)

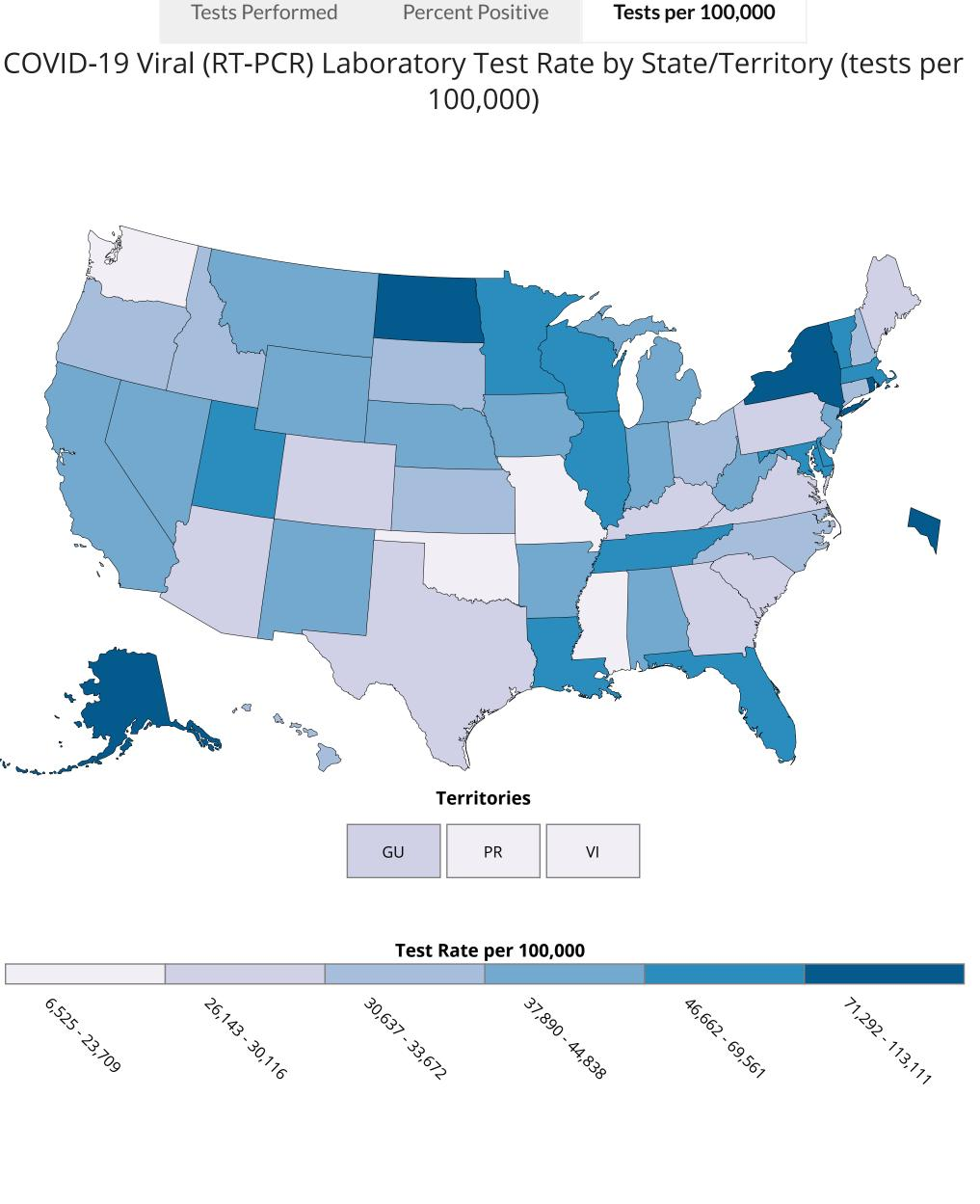
CDC COVID Data Tracker

Maps, charts, and data provided by the CDC



United States Laboratory Testing





COVID-19 Viral (RT-PCR) Test Rate by State/Territory

X

State \$	Tests per 100K	% Positive
New York	113,111	0-5%
North Dakota	95,145	0-5%
Alaska	93,332	0-5%
Rhode Island	86,280	0-5%
District of Columbia	71,292	0-5%
Massachusetts	69,561	0-5%
Vermont	57,166	0-5%
Louisiana	55,098	6-10%
Wisconsin	54,479	6-10%
Maryland	53,304	6-10%
Delaware	51,849	0-5%
Minnesota	50,430	6-10%
Florida	50,147	11-20%
Utah	49,499	6-10%
Illinois	47,140	6-10%
Tennessee	46,662	6-10%
Michigan	44,838	0-5%
Iowa	44,603	6-10%
Indiana	42,717	6-10%
California	42,293	6-10%
West Virginia	41,589	0-5%
Nebraska	41,188	11-20%
New Mexico	40,774	0-5%
New Jersey	40,092	0-5%
Alabama	39,617	11-20%
Arkansas	39,270	6-10%
Nevada	38,992	6-10%
Montana	38,144	6-10%
Wwwmina	37 <u>8</u> 90	N-5%

CDC | Updated: Oct 17 2020 12:19PM

Disclaimer: The data presented above represent viral COVID-19 laboratory test (reverse transcription polymerase chain reaction) results from laboratories in the United States, including commercial and reference laboratories, public health laboratories, hospital laboratories, and other testing locations. The data represent laboratory test totals—not individual people—and exclude antibody and antigen tests. The data are provisional and subject to change. The data presented may not include counts for the most recent 3 days due to the time it takes to report testing information. The data may also not include results from all testing sites within a jurisdiction (e.g., point-of-care test sites) and therefore reflect the majority, but not all, COVID-19 tests in the United States. The data do not include COVID-19 antigen or antibody testing results.

Download Map

The data are reported to state and jurisdictional health departments in accordance with applicable state or local law and in accordance with the Coronavirus Aid, Relief, and Economic Security (CARES) Act (CARES Act Section 18115). The data for each state are sourced from either data submitted directly by the state health department via COVID-19 electronic laboratory reporting (CELR), or a combination of commercial, public health, and in-house hospital laboratories. CELR data are used for states that either submit line-level data or submit aggregate counts that do not include antigen or antibody tests. The data are available for public use on HealthData.Gov.

