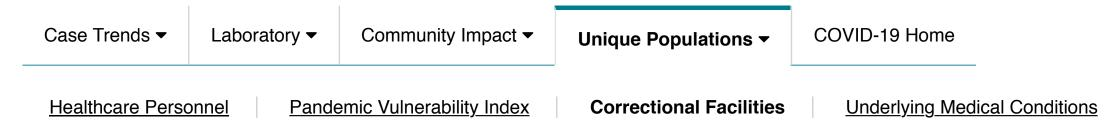


Q

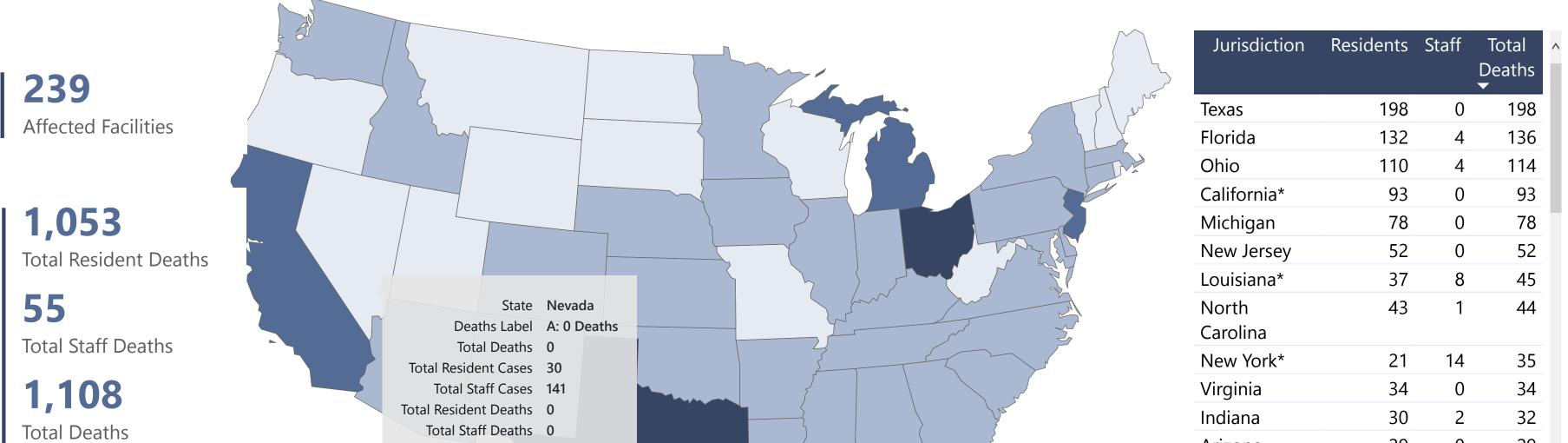
Coronavirus Disease 2019 (COVID-19)

CDC COVID Data Tracker

Maps, charts, and data provided by the CDC

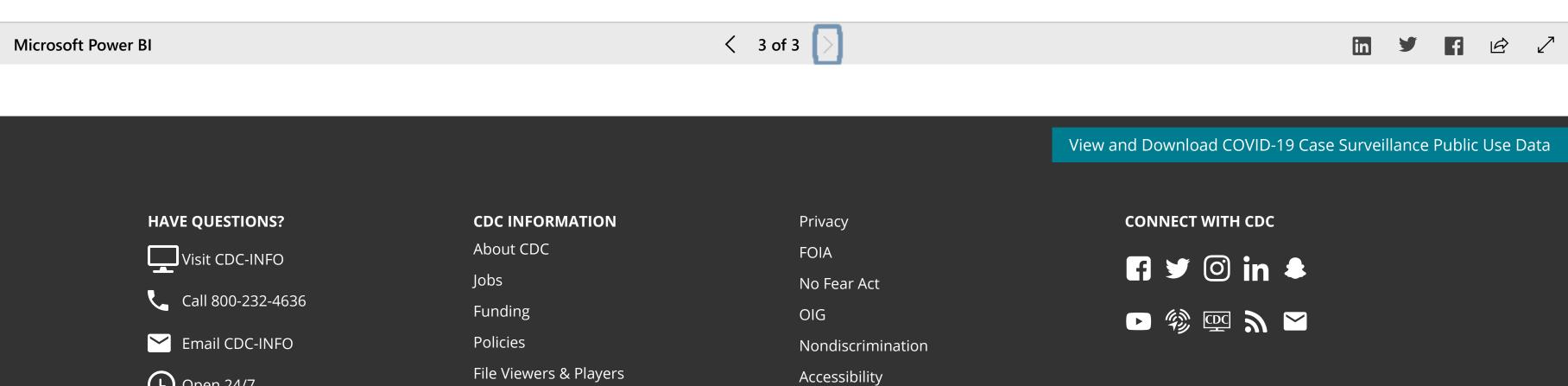


Confirmed COVID-19 Deaths in US Correctional and Detention Facilities By State



	Total Number of Deaths ■ A: 0 Deaths ■ B: 1-50 Deaths ■ C: 51-99 Deaths ■ D: 100+ Deaths			7-Oct-2(Data Through	
		Oklahoma	17	0	17
		Tennessee	22	0	22 🗸
	i ale station of a	Illinois	18	4	22
	A FRANCE	Kentucky	22	1	23
Last updated 11-Oct-20		Alabama	24	2	26
-	A many	Arizona	29	0	29

Deaths are reported by state Department of Corrections and the Federal Bureau of Prisons at the facility-level unless indicated by *, which designates cumulative state-wide totals (countywide for DC) from one or more facilities, not named, in addition to deaths reported from any named facilities. Data contain cumulative confirmed COVID-19 counts in U.S. correctional and detention facilities, separately for staff and residents, starting from March 31, 2020. Data collected from the Department of Corrections websites are principally represented by prisons, with exception of a few states that include jails. Citation: UCLA Law COVID-19 Behind Bars Data Project, https://law.ucla.edu/centers/criminal-justice/criminal-justice-program/relatedprograms/covid-19-behind-bars-data-project/





U.S. Department of Health & Human Services



