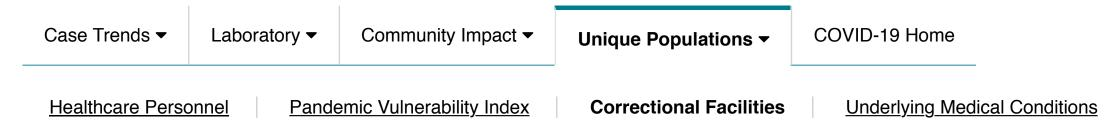


Q

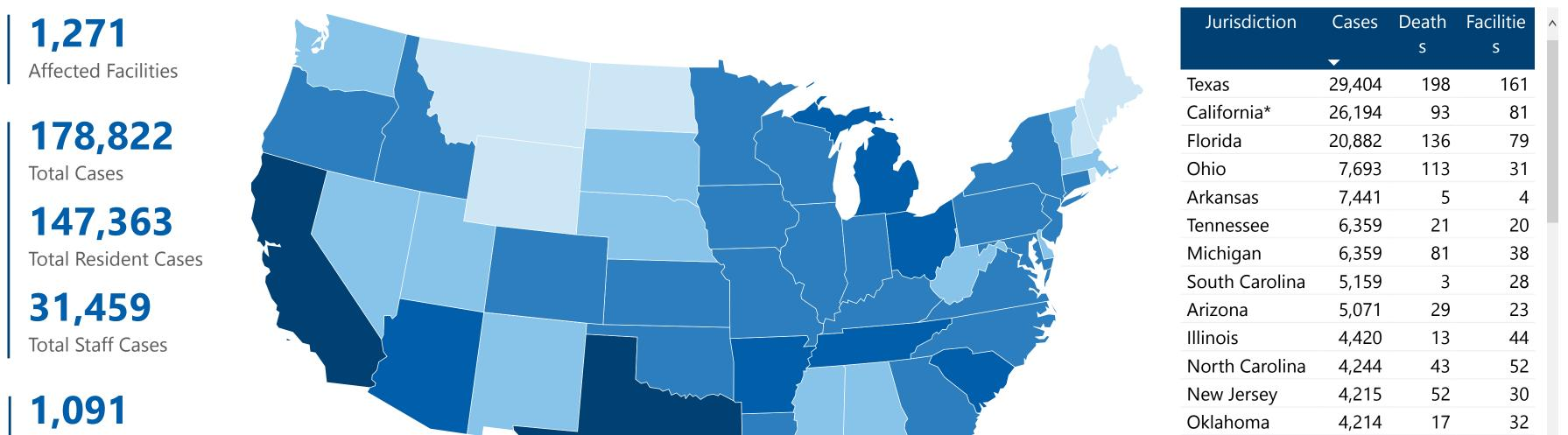
Coronavirus Disease 2019 (COVID-19)

CDC COVID Data Tracker

Maps, charts, and data provided by the CDC



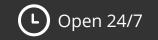
Confirmed COVID-19 Cases and Deaths in US Correctional and Detention Facilities By State



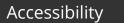
Total Deaths		Virginia	4,065	34	34	
1 0 2 6		New York*	3,977	35	38	
1,036		Louisiana*	3,513	45	13	
Total Resident Deaths		Missouri	3,057	0	25	
		Georgia	3,036	7	78	
55		Kansas	2,806	7	13	•
Total Staff Deaths		31-Mar-20		05-Oct-20		•
Last updated 07-Oct-20	Total Number of Cases ● A: 0-100 ● B: 101-1,000 ● C: 1,001-5,000 ● D: 5,001-9,999 ● E: 10,000+	Reported data from Data Through				

Cases and deaths are reported by state Department of Corrections and the Federal Bureau of Prisons at the facility-level unless indicated by *, which designates cumulative state-wide totals (county-wide for DC) from one or more facilities, not named, in addition to cases and deaths reported from any named facilities. Data contain cumulative confirmed COVID-19 counts in U.S. correctional and detention facilities, separately for staff and residents, starting from March 31, 2020. Data collected from the Department of Corrections websites are principally represented by prisons, with exception of a few states that include jails. Citation: UCLA Law COVID-19 Behind Bars Data Project, https://law.ucla.edu/centers/criminal-justice-program/related-programs/covid-19-behind-bars-data-project/

Microsoft Power BI	< 1 of 3 >		in 🎽 F 🖻 🖉
			View and Download COVID-19 Case Surveillance Public Use Data
		Drivoov	
HAVE QUESTIONS?	CDC INFORMATION	Privacy	CONNECT WITH CDC
Visit CDC-INFO	About CDC	FOIA	
	Jobs	No Fear Act	f 🎔 🞯 in 🜲
Call 800-232-4636	Funding	OIG	 ・ ・ ・
Email CDC-INFO	Policies	Nondiscrimination	







U.S. Department of Health & Human Services



