

Q

## Coronavirus Disease 2019 (COVID-19)

# **CDC COVID Data Tracker**

Maps, charts, and data provided by the CDC

Case Trends -	Laboratory -	Community Impact -	Unique Populations -	COVID-19 Home			
<u>Cases and Death</u> <u>Trends in ED Visi</u>		US and State Trends	Compare State Trends	Demographics	Trends by Population Factors	ases and Deaths by County	Forecasting

## Demographic Trends of COVID-19 cases and deaths in the US reported to CDC

CDC is working with states to provide more information on race/ethnicity for reported cases. The percent of reported cases that include race/ethnicity data is increasing.

These data only represent the geographic areas that contributed data on race/ethnicity. Every geographic area has a different racial and ethnic composition. These data are not generalizable to the entire U.S. population.

If cases were distributed equally across racial and ethnic populations, one would expect to see more cases in those populations that are more highly represented in geographic areas that contributed data.

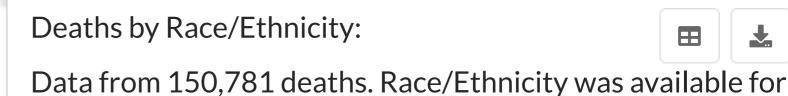
Percentages displayed in the charts below represent the percent of cases or deaths for which the demographic variable of interest is known.

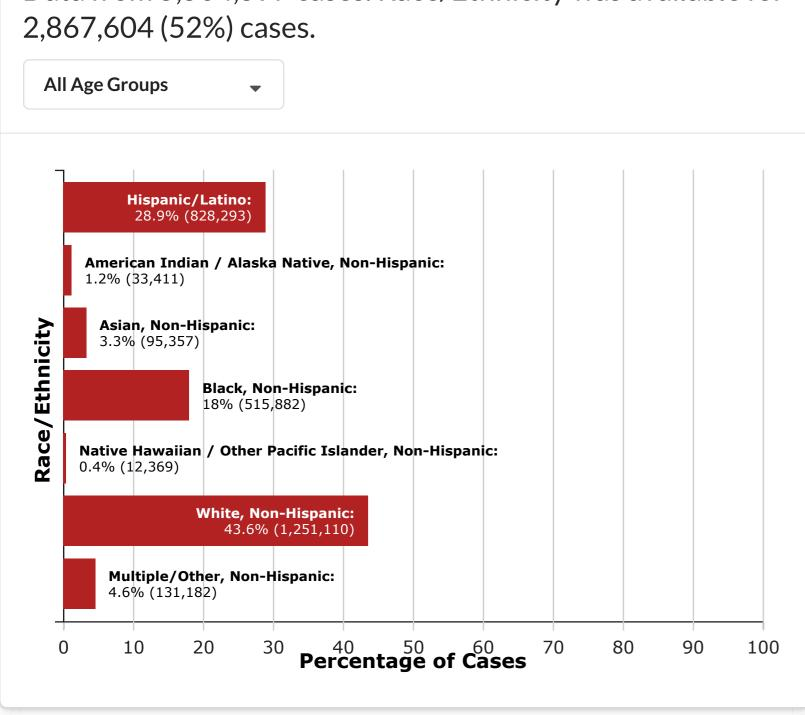
CDC | Updated: Oct 4 2020 12:17PM

Cases by Race/Ethnicity:



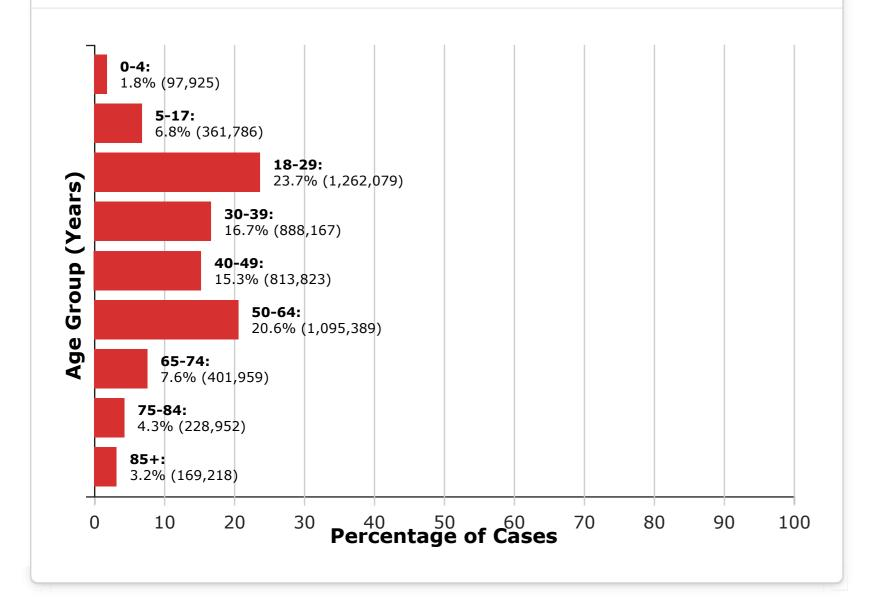
Data from 5,504,597 cases. Race/Ethnicity was available for





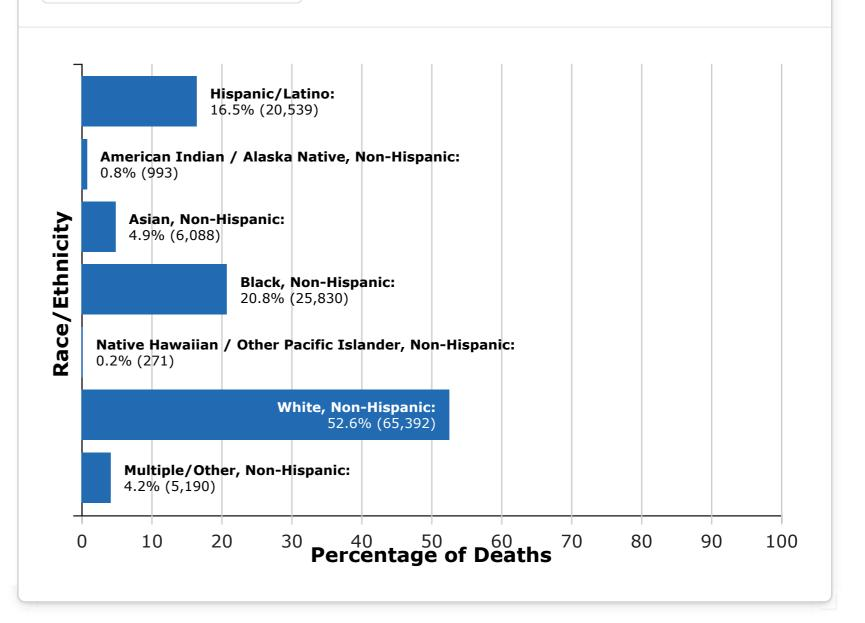
Cases by Age Group:

Data from 5,504,597 cases. Age group was available for 5,319,298 (96%) cases.



124,303 (82%) deaths.

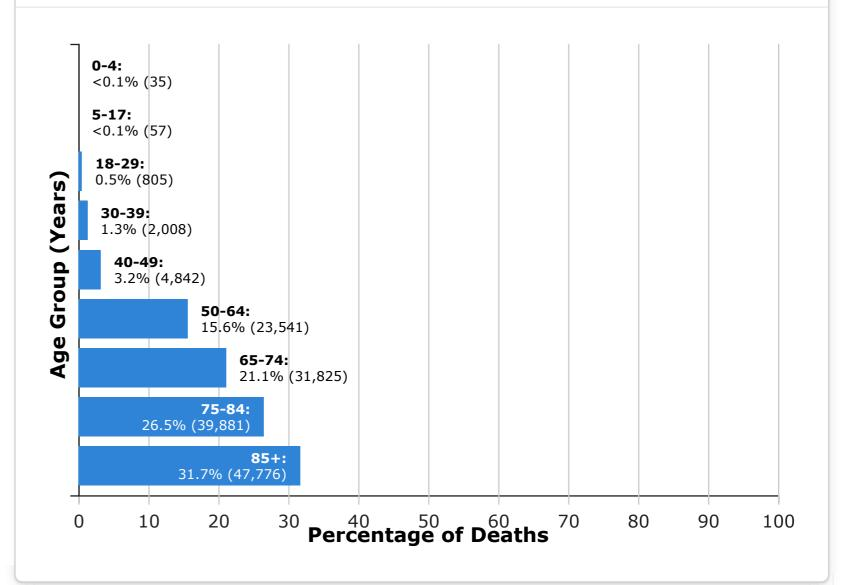
All Age Groups

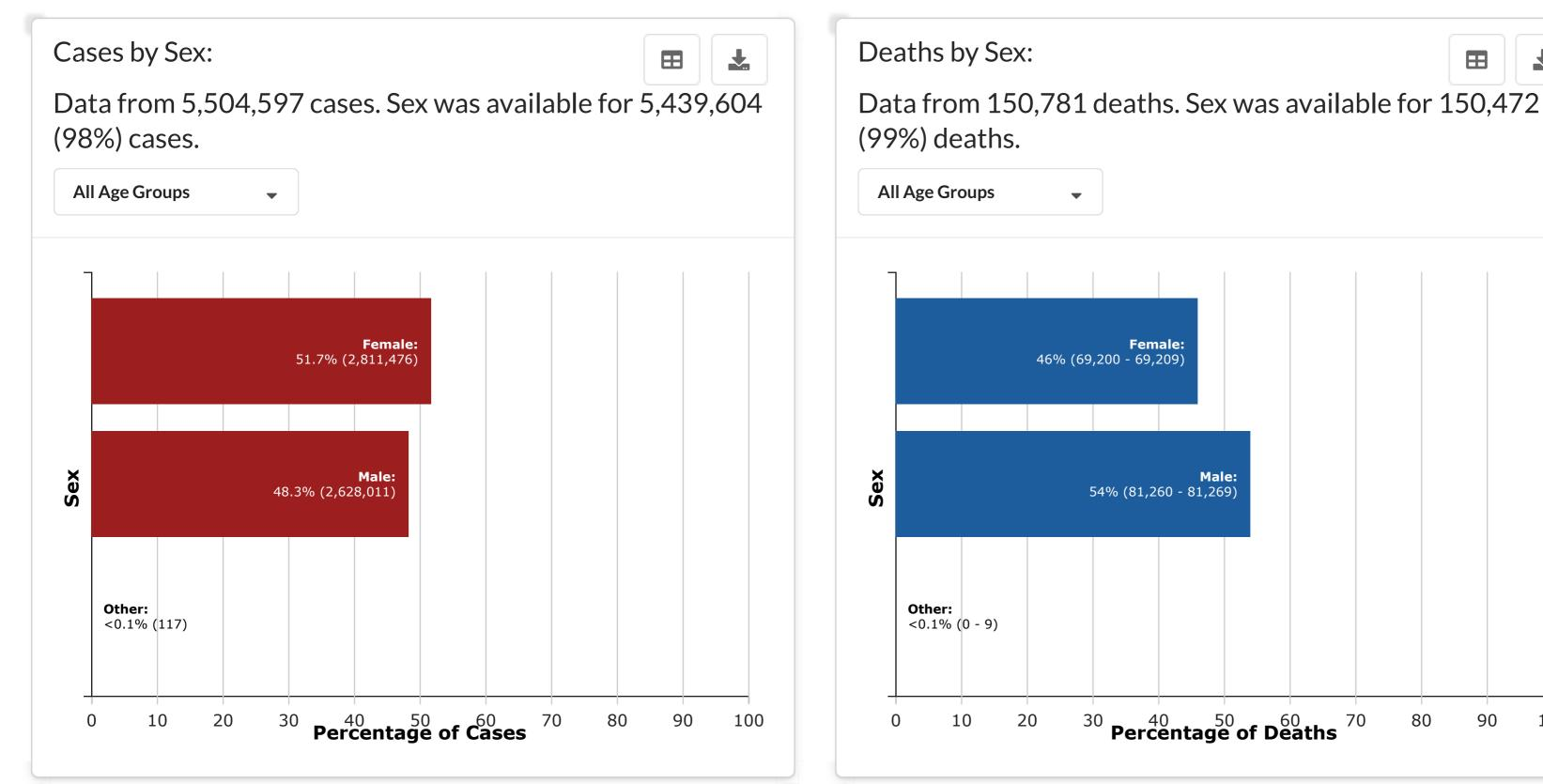


### Deaths by Age Group:

100

Data from 150,781 deaths. Age group was available for 150,770 (99%) deaths.





Data Sources, References & Notes: Data are based on COVID-19 case-level data reported by state and territorial jurisdictions to the Centers for Disease Control and Prevention (CDC). The numbers are confirmed and probable COVID-19 cases as reported by U.S. states, U.S. territories, New York City, and the District of Columbia from the previous day. Case numbers reported on other websites may differ from what is posted on CDC's website due to delays in reporting to CDC. The process used for finding and confirming cases displayed by other sites may differ.

### View and Download COVID-19 Case Surveillance Public Use Data

HAVE QUESTIONS?	CDC INFORMATION	Privacy	CONNECT WITH CDC
Visit CDC-INFO	About CDC	FOIA	F У 🖸 in 🜲
_	Jobs	No Fear Act	
Call 800-232-4636	Funding	OIG	※  型  ふ
🞽 Email CDC-INFO	Policies	Nondiscrimination	
<b>L</b> Open 24/7	File Viewers & Players	Accessibility	

#### U.S. Department of Health & Human Services

USA.gov

