



Centers for Disease Control and Prevention
CDC 24/7: Saving Lives, Protecting People™

Coronavirus Disease 2019 (COVID-19)



Cases in the U.S.

Updated August 9, 2020 [Print](#)

TOTAL CASES

4,974,959

54,590 New Cases*

TOTAL DEATHS

161,284

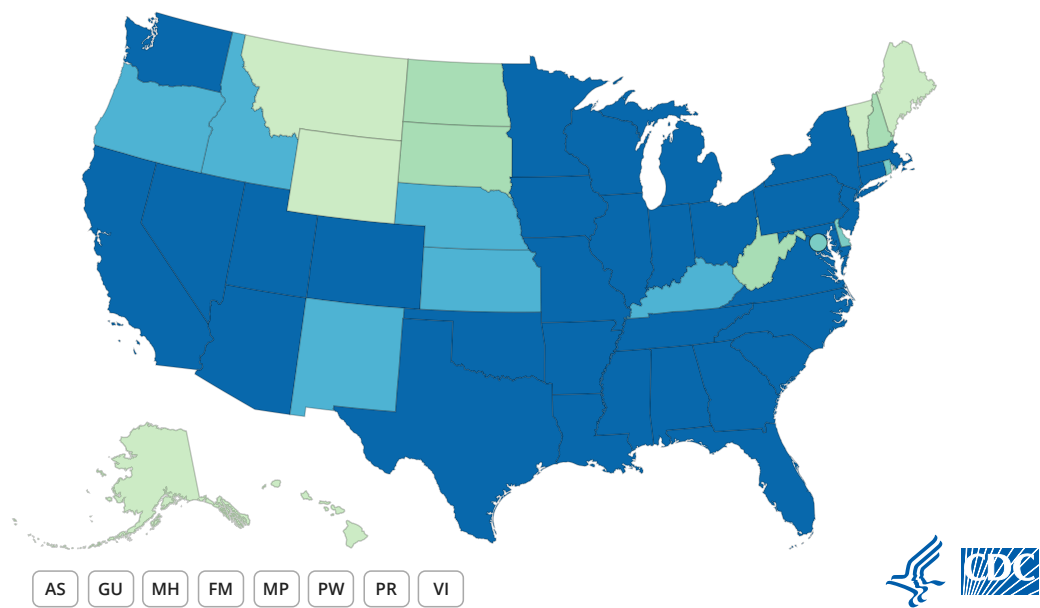
1,064 New Deaths*



This page is updated daily based on data confirmed at 4:00pm ET the day before.

Cases by Jurisdiction

This map shows COVID-19 cases reported by U.S. states, the District of Columbia, New York City, and other U.S.-affiliated jurisdictions. Hover over the maps to see the number of cases reported in each jurisdiction. To go to a jurisdiction’s health department website, click on the jurisdiction on the map.



Reported Cases

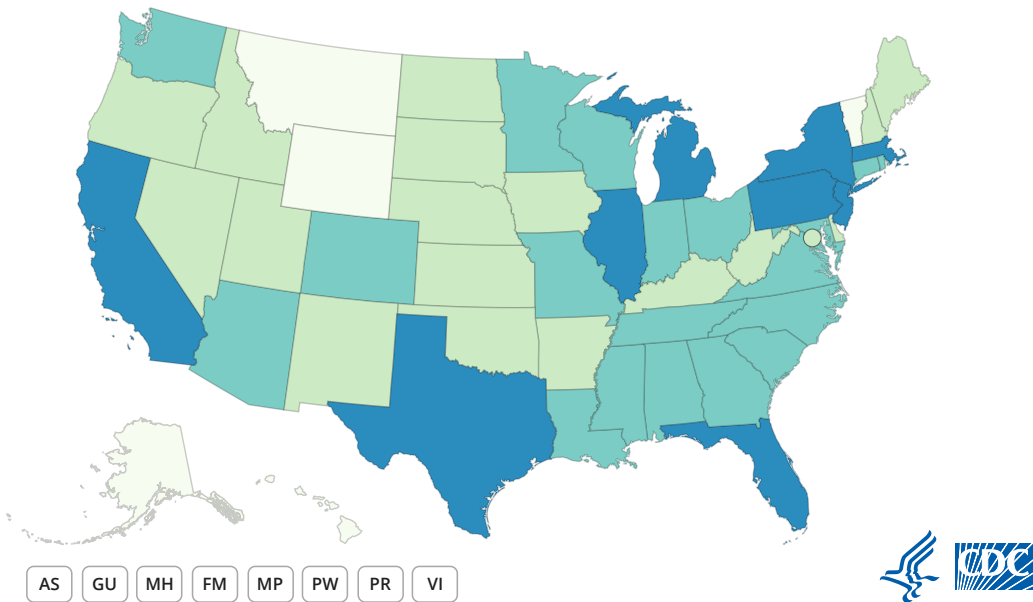
- ☐ 0 to 1,000
- ☐ 1,001 to 5,000
- ☐ 5,001 to 10,000
- ☐ 10,001 to 20,000
- ☐ 20,001 to 40,000
- ☐ 40,001 or more

Jurisdictions

Add U.S. Map to Your Website

Deaths by Jurisdiction

This map shows COVID-19 cases reported by U.S. states, the District of Columbia, New York City, and other U.S.-affiliated jurisdictions. Hover over the maps to see the number of deaths reported in each jurisdiction. To go to a jurisdiction's health department website, click on the jurisdiction on the map.



Reported Deaths

☐ 0 to 100 ☐ 101 to 1,000 ☐ 1,001 to 5,000 ☐ 5,001 or more

Jurisdictions

Add U.S. Map to Your Website

Cases & Deaths by County

Select a state to view the number of cases and deaths by county. This data is courtesy of [USAFacts.org](https://data.usafacts.org/) [↗](#)

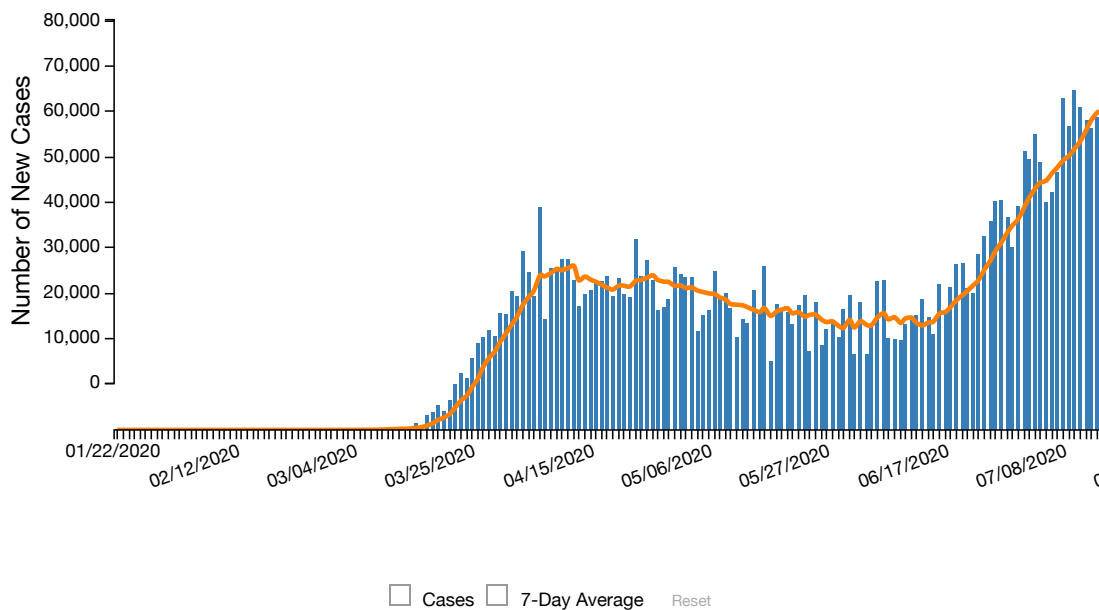
Select a State



View County Data

New Cases by Day

The following chart shows the number of new COVID-19 cases reported each day in the U.S. since the beginning of the outbreak. Hover over the bars to see the number of new cases by day.



The 7-Day moving average of new cases (current day + 6 preceding days / 7) was calculated to smooth expected variations in daily counts.

View Data



Cases & Deaths among Healthcare Personnel

Data were collected from 3,620,197 people, but healthcare personnel status was only available for 787,333 (21.7%) people. For the 124,813 cases of COVID-19 among healthcare personnel, death status was only available for 85,320 (68.4%).

CASES AMONG HCP

124,813

DEATHS AMONG HCP

600

Healthcare personnel data are scheduled to be updated on Monday, August 10, 2020, at 12:45 pm ET.

Previous Data

CDC has moved the following information to the [Previous U.S. COVID-19 Case Data](#) page.

- Level of community transmission by jurisdiction — last updated May 18, 2020
- Total number of cases by day — last updated April 28, 2020
- Number of cases by source of exposure — last updated April 16, 2020
- Number of cases from Wuhan, China and the Diamond Princess cruise — last updated April 16, 2020
- Number of cases by illness start date — last updated April 15, 2020

More Information

[COVIDView – A Weekly Surveillance Summary of U.S. COVID-19 Activity](#)

[Previous U.S. COVID-19 Case Data](#)

[FAQ: COVID-19 Data and Surveillance](#)

[Testing Data in the U.S.](#)

[World Map](#)

[Health Departments](#)

Last Updated Aug. 9, 2020, 07:00 PM

Content source: [National Center for Immunization and Respiratory Diseases \(NCIRD\), Division of Viral Diseases](#)