Coronavirus Disease 2019 (COVID-19)

MENU >

Cases in the U.S.

Updated July 23, 2020 Print

TOTAL CASES

3,952,273

70,106 New Cases*

TOTAL DEATHS

142,755

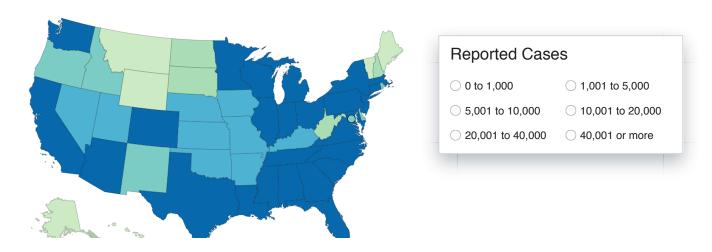
1,078 New Deaths*



This page is updated daily based on data confirmed at 4:00pm ET the day before.

Cases by Jurisdiction

This map shows COVID-19 cases reported by U.S. states, the District of Columbia, New York City, and other U.S.-affiliated jurisdictions. Hover over the maps to see the number of cases reported in each jurisdiction. To go to a jurisdiction's health department website, click on the jurisdiction on the map.







Jurisdictions				
Jurisdiction	Confirmed Cases	Probable Cases	Total Cases	
<u>Alabama</u>	70,485	1,401	71,886	
○ <u>Alaska</u> 🗹	N/A	N/A	2,132	
○ <u>American Samoa</u> 🗹	N/A	N/A	0	
○ <u>Arizona</u> 🗹	150,609	0	150,609	
○ <u>Arkansas</u> 🗹	N/A	N/A	35,246	
○ <u>California</u> 🗹	N/A	N/A	413,576	
○ Colorado 🗹	38,562	3,136	41,698	
○ Connecticut 🗹	46,203	2,020	48,223	
○ <u>Delaware</u> 🗹	12,933	991	13,924	
○ Washington D.C. 🗹	N/A	N/A	11,529	
○ <u>Florida</u> 🗹	N/A	N/A	374,920	
○ <u>Georgia</u> 🗹	N/A	N/A	152,302	
○ Guam 🗹	N/A	N/A	332	
◯ <u>Hawaii</u> 🗹	N/A	N/A	1,339	
◯ <u>Idaho</u> 🗹	15,321	1,001	16,322	
○ <u>Illinois</u> ☑	165,301	1,175	166,476	
○ <u>Indiana</u> 🗹	N/A	N/A	58,673	
○ <u>lowa</u> 🗹	N/A	N/A	40,000	
○ Kansas 🗹	23,586	518	24,104	
○ Kentucky 🗹	23,336	1,204	24,540	
○ <u>Louisiana</u> 🗹	N/A	N/A	99,354	
◯ <u>Maine</u> 🗹	3,334	403	3,737	
○ Marshall Islands 🗹	N/A	N/A	0	
	N/A	N/A	80,836	
	107,413	6,907	114,320	
◯ <u>Michigan</u> 🗹	75,248	8,482	83,730	
○ <u>Micronesia</u> Ľ	N/A	N/A	0	
○ Minnesota 🗹	N/A	N/A	48,721	
◯ <u>Mississippi</u> 🗹	47,468	585	48,053	
◯ <u>Missouri</u> 🗹	N/A	N/A	36,063	
○ Montana 🗹	2,909	0	2,909	
○ <u>Nebraska</u> 🗹	N/A	N/A	23,486	
○ <u>Nevada</u> 🗹	N/A	N/A	38,877	
○ New Hampshire 🗹	N/A	N/A	6,295	

○ <u>New Jersey</u> Ľ	N/A	N/A	177,645
○ New Mexico 🗹	N/A	N/A	17,828
○ New York 🗹	N/A	N/A	186,442
○ New York City 🗹	219,489	4,629	224,118
○ North Carolina 🗹	N/A	N/A	105,001
○ North Dakota 🗹	N/A	N/A	5,493
○ Northern Marianas 🗹	38	0	38
Ohio 🗹	74,409	4,333	78,742
Oklahoma 🗹	27,308	233	27,541
○ <u>Oregon</u> 🗹	14,587	807	15,394
○ <u>Palau</u> 🗹	N/A	N/A	0
O Pennsylvania	101,408	2,950	104,358
○ Puerto Rico 🗹	4,574	8,899	13,473
○ Rhode Island 🗹	N/A	N/A	18,062
○ South Carolina 🗹	74,761	281	75,042
○ South Dakota 🗹	N/A	N/A	8,077
○ <u>Tennessee</u> 🗹	83,582	835	84,417
◯ <u>Texas</u> 🗹	N/A	N/A	351,618
○ <u>Utah</u> 🗹	35,967	287	36,254
○ <u>Vermont</u> 🗹	N/A	N/A	1,366
○ <u>Virgin Islands</u> 🗹	N/A	N/A	336
○ <u>Virginia</u> 🗹	78,182	3,055	81,237
○ Washington ✓	N/A	N/A	49,247
○ West Virginia 🗹	5,332	129	5,461
○ Wisconsin 🗹	44,847	3,736	48,583
○ <u>Wyoming</u> 🗹	1,864	424	2,288

New York State's case and death counts do not include New York City's counts.

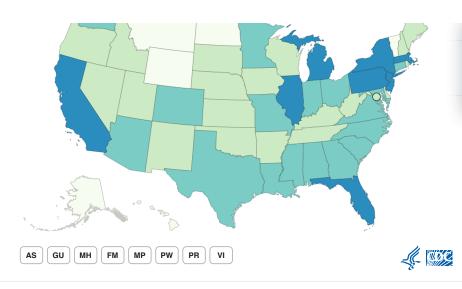
Not all jurisdictions report confirmed and probable cases and deaths to CDC. When not available to CDC, it is noted as N/A.

Add U.S. Map to Your Website

Deaths by Jurisdiction

This map shows COVID-19 cases reported by U.S. states, the District of Columbia, New York City, and other U.S.-affiliated jurisdictions. Hover over the maps to see the number of deaths reported in each jurisdiction. To go to a jurisdiction's health department website, click on the jurisdiction on the map.





Reported Deaths

O to 100

O 101 to 1,000

1,001 to 5,000

○ 5,001 or more

Jurisdictions					
Jurisdiction	Confirmed Deaths	Probable Deaths	Total Deaths		
○ Alabama 🗹	1,328	35	1,363		
○ <u>Alaska</u> 🗹	N/A	N/A	19		
○ American Samoa 🗹	N/A	N/A	0		
○ Arizona 🗹	2,974	0	2,974		
○ Arkansas 🗹	N/A	N/A	380		
○ <u>California</u>	N/A	N/A	7,870		
○ Colorado 🗹	1,435	336	1,771		
○ Connecticut 🗹	3,527	879	4,406		
○ <u>Delaware</u> ☑	471	58	529		
○ Washington D.C. 🗹	N/A	N/A	580		
○ Florida 🗹	N/A	N/A	5,345		
○ Georgia 🗹	N/A	N/A	3,335		
○ Guam 🗹	N/A	N/A	5		
○ <u>Hawaii</u> 🗹	N/A	N/A	25		
○ <u>Idaho</u> 🗹	114	21	135		
○ <u>Illinois</u> Ľ	7,347	193	7,540		
○ <u>Indiana</u> Ľ	2,666	197	2,863		
○ <u>lowa</u> 🗹	N/A	N/A	808		
○ Kansas 🗹	N/A	N/A	308		
○ Kentucky 🗹	673	4	677		
○ Louisiana	3,558	112	3,670		
○ Maine 🗹	N/A	N/A	118		
○ Marshall Islands 🗹	N/A	N/A	0		
	3,281	128	3,409		
○ Massachusetts 🗹	8,249	219	8,468		
○ Michigan 🗹	6,141	247	6,388		

Minnesota மீ 1,561 40 1,601 Missabilo மீ 1,401 35 1,496 Missaur மீ N/A N/A 1,159 Montana மீ 42 0 42 Montana மீ N/A N/A 311 New Alamashire மீ N/A N/A 402 New Hersey மீ 19,787 1,920 15,707 New Mexico மீ N/A N/A 8,800 New York மீ N/A N/A 8,800 New York மீ 18,839 4,824 23,463 North Carolina மீ N/A N/A N/A 1,698 North Execute N/A N/A N/A 97 North Execute N/A N/A N/A 97 Othic மீ 2,976 259 3,235 Ottic மீ 2,976 259 3,235 Ottic மீ 2,976 4 271 Palau மீ N/A N/A N/A 97 Palau மீ		N/A	N/A	0
Missaguil € N/A N/A 1,159 Montana € 42 0 42 Nebraska € N/A N/A 311 New Alersey € N/A N/A 730 New Hampshire € N/A N/A 402 New Jersey € 13,787 1,920 15,707 New Mexico € N/A N/A 591 New York € N/A N/A 8,800 New York € N/A N/A 8,800 New York € 18,839 4,624 23,463 North Carelina € N/A N/A 1,698 North Carelina € N/A N/A 97 North Dakota € N/A N/A 97 North Dakota € 2,976 259 3,235 Oklahoma € 473 0 473 O'regon € 267 4 271 Palau € N/A N/A N/A Puento Rico € 87 101 188	○ Minnesota 🗹	1,561	40	1,601
Montana L² 42 0 42 Nebraska L² NVA NVA 311 Newada L² NVA NVA 730 New Hamoshire L² NVA NVA 402 New Jersey L² 13.787 1,920 15,707 New Mexico L² NVA NVA 991 New York City L² 18,839 4,624 23,463 North Carolina L² NVA NVA 1,698 North Carolina L² NVA NVA 97 North Dakota L² NVA NVA 97 North Dakota L² 2 0 2 Ohic L² 2,976 259 3,235 O Cregon L² 267 4 271 Palau L² NVA NVA NVA 188 O Pennsylvania L² NVA NVA NVA 188 Puerto Rico L² 87 101 188 198 Bhode Island L² NVA NVA NVA 198 South C		1,401	35	1,436
Nebraska E NIA NIA 311 Nevada E NIA NIA 730 New Hampshire E NIA NIA 402 New Jersey E 13,787 1,920 15,707 New Mexico E NIA NIA 991 New York E NIA NIA 8,800 New York City E 18,839 4,624 23,463 North Carolina E NIA NIA 1,698 North Carolina E NIA NIA 97 North Dakota E NIA NIA 97 North Dakota E 1473 0 2 Qkishoma E 473 0 473 Oreson E 267 4 271 Palau E NIA NIA NIA Puerto Rico E 87 101 188 Bhode Island E NIA NIA NIA South Carolina E 1,242 43 1,285 South Dakota E 119 0 119		N/A	N/A	1,159
New Hampshire & N/A N/A 730 New Hampshire & N/A N/A 402 New Jersey & 13,787 1,920 15,707 New Mexico & N/A N/A N/A 591 New York & N/A N/A N/A 8,800 New York City & 18,839 4,624 23,463 North Carolina & N/A N/A 1,698 North Carolina & N/A N/A 97 North Dakota & N/A N/A 97 O horth Dakota & N/A N/A 97 O horth Dakota & N/A N/A 97 O horth Dakota & 2 0 2 Ohite & 2,976 259 3,235 O kita & 473 0 473 O regon & 267 4 271 Peansylvania & N/A N/A N/A Pennsylvania & N/A N/A N/A Bhode Island & N/A		42	0	42
New Hampshire & N/A N/A 402 New Jersey & 13,787 1,920 15,707 New Mexico & N/A N/A 591 New York & N/A N/A 8,800 New York City & 18,839 4,624 23,463 North Carolina & N/A N/A N/A 1,698 North Dakota & N/A N/A 97 Northern Marianas & 2 0 2 Qhig & 2,976 259 3,235 Oklahoma & 473 0 473 Oregon & 267 4 271 Palau & N/A N/A N/A Puento Rico & 87 101 188 Bhode Island & N/A N/A N/A 997 South Carolina & 1,242 43 1,285 South Dakota & 119 0 119 Tennessee & 855 33 888 Texas & N/A N/A	○ <u>Nebraska</u> 🗹	N/A	N/A	311
New_Jersey & 13,787 1,920 15,707 New Mexico & N/A N/A 591 New York & N/A N/A 8,800 New York & 18,839 4,624 23,463 North Carolina & N/A N/A 1,698 North Dakota & N/A N/A 97 Northern Marianas & 2 0 2 Obio & 2,976 259 3,235 Oklahoma & 473 0 473 O Cregon & 267 4 271 Palau & N/A N/A N/A 7,079 Puento Bico & 87 101 188 Puento Bico & 1,242 43 1,285 South Carolina & 1,242 43 1,285 South Dakota & 119 0 119 Texas & N/A N/A N/A 4,348 Utah & 263 0 263 Vermont & N/A N/A <t< td=""><td>○ Nevada 🗹</td><td>N/A</td><td>N/A</td><td>730</td></t<>	○ Nevada 🗹	N/A	N/A	730
New Mexico C NIA NIA NIA 8,800 New York C NIA NIA 8,800 New York City C 18,839 4,624 23,463 North Carolina C NIA NIA 1,598 North Dakota C NIA NIA 97 Oncord Dia C 2 0 2 Ohio C 2,976 259 3,235 Oklahoma C 473 0 473 Oregon C 267 4 271 Palau C NIA NIA NIA 7,079 Pennsylvania C NIA NIA NIA 7,079 Puerto Rico C 87 101 188 Phode Island C NIA NIA NIA 1,285 South Carolina C 1,242 43 1,285 South Dakota C 119 0 119 Tennessee C 855 33 888 Toxas C NIA NIA NIA 7 Vermont	○ New Hampshire 🗹	N/A	N/A	402
New York City N/A N/A 8,800 New York City City 18,839 4,624 23,463 North Carolina City N/A N/A 1,698 North Dakota City N/A N/A 97 Northern Marianas City 2 0 2 Ohio City 2,976 259 3,235 Oklahoma City 473 0 473 Otegon City 267 4 271 Palau City N/A N/A N/A 7,079 Puento Rico City 87 101 188 Phospylvania City N/A N/A N/A 997 South Carolina City 1,242 43 1,285 South Dakota City 119 0 119 Texas City N/A N/A N/A 4,348 Texas City N/A N/A N/A 4,348 Utah City 263 0 263 Vermont City N/A N/A N/A 7	○ New Jersey 🗹	13,787	1,920	15,707
New York City மீ 18,839 4,624 23,463 North Carolina மீ N/A N/A 1,698 North Dakota மீ N/A N/A 97 Northern Marianas மீ 2 0 2 Ohio மீ 2,976 259 3,235 Oklahoma மீ 473 0 473 Oregon மீ 267 4 271 Palau மீ N/A N/A N/A 0 Pennsylvania மீ N/A N/A 7,079 Puerto Rico மீ 87 101 188 Rhode Island மீ N/A N/A 997 South Carolina மீ 1,242 43 1,285 South Dakota மீ 119 0 119 Tennessee மீ 855 33 888 Texas மீ N/A N/A N/A Vermont மீ N/A N/A N/A Virgin Islands மீ N/A N/A N/A Washington மீ N/A N/A	○ New Mexico 🗹	N/A	N/A	591
North Carolina € N/A N/A 1,698 North Dakota € N/A N/A 97 Northern Marianas € 2 0 2 Ohio € 2,976 259 3,235 Oklahoma € 473 0 473 Oregon € 267 4 271 Palau € N/A N/A N/A 0 Pennsylvania € N/A N/A 7,079 Puerto Rico € 87 101 188 Rhode Island € N/A N/A 997 South Carolina € 1,242 43 1,285 South Dakota € 119 0 119 I Eennessee € 855 33 888 I Exas € N/A N/A N/A Virgin Islands € N/A N/A N/A Virginia E 1,951 103 2,054 Washington € N/A N/A N/A Virsginia € N/A N/A N/A	○ New York 🗹	N/A	N/A	8,800
North Dakota ம° N/A N/A 97 Northern Marianas 0° 2 0 2 Ohio 0° 2,976 259 3,235 Oklahoma 0° 473 0 473 Oregon 0° 267 4 271 Palau 0° N/A N/A 0 Pennsylvania 0° N/A N/A 7,079 Puerto Rico 0° 87 101 188 Rhode Island 0° N/A N/A 997 South Carolina 0° 1,242 43 1,285 South Dakota 0° 119 0 119 Tennessee 0° 855 33 888 Texas 0° N/A N/A N/A Utah 0° 263 0 263 Vermont 0° N/A N/A N/A Virgin Islands 0° N/A N/A N/A Virginia 0° N/A N/A 1,468 Washington 0° N/A N/A 1,468 Wisc	○ New York City 🗹	18,839	4,624	23,463
Northern Marianas L² 2 0 2 ○ Chio L² 2,976 259 3,235 ○ Cklahoma L² 473 0 473 ○ Oregon L² 267 4 271 ► Palau L² N/A N/A 0 ► Pennsylvania L² N/A N/A 7,079 ► Puerto Rico L² 87 101 188 ► Rhode Island L² N/A N/A 997 ► South Carolina L² 1,242 43 1,285 ► South Dakota L² 119 0 119 ▼ Tennessee L² 855 33 888 ▼ Exas L² N/A N/A N/A ▶ Vermont L² N/A N/A N/A ▶ Virgini Islands L² N/A N/A 7 ▶ Virginia L² 1,951 103 2,054 ▶ Wast Virginia L² N/A N/A N/A ▶ West Virginia L² N/A N/A N/A ▶ Wisconsin L² 865 7 87	○ North Carolina 🗹	N/A	N/A	1,698
Ohio L' 2,976 259 3,235 Oklahoma L' 473 0 473 Oregon L' 267 4 271 Palau L' N/A N/A 0 Pennsylvania L' N/A N/A 7,079 Puerto Rico L' 87 101 188 Phode Island L' N/A N/A 997 South Carolina L' 1,242 43 1,285 South Dakota L' 119 0 119 Tennessee L' 855 33 888 Texas L' N/A N/A 4,348 Utah L' 263 0 263 Vermont L' N/A N/A 7 Virgin Islands L' N/A N/A 7 Virginia L' 1,951 103 2,054 Washington L' N/A N/A N/A 1,468 West Virginia L' N/A N/A N/A 102 Wisconsin L' 865 7 872	○ North Dakota 🗹	N/A	N/A	97
○ Oklahoma ம	○ <u>Northern Marianas</u>	2	0	2
○ Oregon மீ 267 4 271 ○ Palau மீ N/A N/A 0 ○ Pennsylvania மீ N/A N/A 7,079 ○ Puerto Rico மீ 87 101 188 ○ Bhode Island மீ N/A N/A 997 ○ South Carolina மீ 1,242 43 1,285 ○ South Dakota மீ 119 0 119 ○ Tennessee மீ 855 33 888 ○ Texas மீ N/A N/A 4,348 ○ Utah மீ 263 0 263 ○ Vermont மீ N/A N/A N/A ○ Virgini Islands மீ N/A N/A 7 ○ Virginia மீ 1,951 103 2,054 ○ Washington மீ N/A N/A N/A ○ West Virginia மீ N/A N/A N/A ○ Wisconsin மீ 865 7 872	○ Ohio 🗹	2,976	259	3,235
Palau L² N/A N/A 0 Pennsylvania L² N/A N/A 7,079 Puerto Rico L² 87 101 188 Rhode Island L² N/A N/A 997 South Carolina L² 1,242 43 1,285 South Dakota L² 119 0 119 Tennessee L² 855 33 888 Texas L² N/A N/A 4,348 Utah L² 263 0 263 Vermont L² N/A N/A 56 Virgin Islands L² N/A N/A 7 Virginia L² 1,951 103 2,054 Washington L² N/A N/A N/A 1,468 West Virginia L² N/A N/A N/A 102 Wisconsin L² 865 7 872	Oklahoma 🗹	473	0	473
Pennsylvania L² N/A N/A 7,079 Puerto Rico L² 87 101 188 Rhode Island L² N/A N/A 997 South Carolina L² 1,242 43 1,285 South Dakota L² 119 0 119 Tennessee L² 855 33 888 Texas L² N/A N/A 4,348 Utah L² 263 0 263 Vermont L² N/A N/A 56 Virgin Islands L² N/A N/A 7 Virginia L² 1,951 103 2,054 Washington L² N/A N/A 1,468 West Virginia L² N/A N/A 102 Wisconsin L² 865 7 872	○ <u>Oregon</u> ☑	267	4	271
Puerto Rico C 87 101 188 Rhode Island C N/A N/A 997 South Carolina C 1,242 43 1,285 South Dakota C 119 0 119 Tennessee C 855 33 888 Texas C N/A N/A 4,348 Utah C 263 0 263 Vermont C N/A N/A 56 Virgin Islands C N/A N/A 7 Virginia C 1,951 103 2,054 Washington C N/A N/A 1,468 West Virginia C N/A N/A 102 Wisconsin C 865 7 872	○ <u>Palau</u> 🗹	N/A	N/A	0
○ Rhode Island ம' N/A N/A 997 ○ South Carolina ம' 1,242 43 1,285 ○ South Dakota ம' 119 0 119 ○ Tennessee ம' 855 33 888 ○ Texas ம' N/A N/A 4,348 ○ Utah ம' 263 0 263 ○ Vermont ம' N/A N/A 56 ○ Virgin Islands ம' N/A N/A 7 ○ Virginia ம' 1,951 103 2,054 ○ Washington ம' N/A N/A 1,468 ○ West Virginia ம' N/A N/A 102 ○ Wisconsin ம' 865 7 872	○ Pennsylvania 🗹	N/A	N/A	7,079
South Carolina ம் 1,242 43 1,285 South Dakota ம் 119 0 119 Tennessee ம் 855 33 888 Texas ம் N/A N/A 4,348 Utah ம் 263 0 263 Vermont ம் N/A N/A 56 Virgin Islands ம் N/A N/A 7 Virginia ம் 1,951 103 2,054 Washington ம் N/A N/A 1,468 West Virginia ம் N/A N/A 102 Wisconsin ம் 865 7 872	○ Puerto Rico 🗹	87	101	188
South Dakota மீ 119 0 119 Tennessee மீ 855 33 888 Texas மீ N/A N/A 4,348 Utah மீ 263 0 263 Vermont மீ N/A N/A 56 Virgin Islands மீ N/A N/A 7 Virginia மீ 1,951 103 2,054 Washington மீ N/A N/A 1,468 West Virginia மீ N/A N/A 102 Wisconsin மீ 865 7 872	○ Rhode Island 🗹	N/A	N/A	997
Tennessee ₺ 855 33 888 Texas ₺ N/A N/A 4,348 Utah ₺ 263 0 263 Vermont ₺ N/A N/A 56 Virgin Islands ₺ N/A N/A 7 Virginia ₺ 1,951 103 2,054 Washington ₺ N/A N/A 1,468 West Virginia ₺ N/A N/A 102 Wisconsin ₺ 865 7 872	○ South Carolina 🗹	1,242	43	1,285
☐ Texas E² N/A N/A 4,348 ☐ Utah E² 263 0 263 ☐ Vermont E² N/A N/A 56 ☐ Virgin Islands E² N/A N/A 7 ☐ Virginia E² 1,951 103 2,054 ☐ Washington E² N/A N/A 1,468 ☐ West Virginia E² N/A N/A 102 ☐ Wisconsin E² 865 7 872	○ South Dakota 🗹	119	0	119
○ Utah ┗ 263 0 263 ○ Vermont ┗ N/A N/A 56 ○ Virgin Islands ଢ N/A N/A 7 ○ Virginia ଢ 1,951 103 2,054 ○ Washington ଢ N/A N/A 1,468 ○ West Virginia ଢ N/A N/A 102 ○ Wisconsin ଢ 865 7 872	○ <u>Tennessee</u> ☑	855	33	888
Vermont E² N/A N/A 56 Virgin Islands E² N/A N/A 7 Virginia E² 1,951 103 2,054 Washington E² N/A N/A 1,468 West Virginia E² N/A N/A 102 Wisconsin E² 865 7 872	○ <u>Texas</u> 🗹	N/A	N/A	4,348
Virgin Islands ₾ N/A N/A 7 Virginia ₾ 1,951 103 2,054 Washington ₾ N/A N/A 1,468 West Virginia ₾ N/A N/A 102 Wisconsin ₾ 865 7 872	◯ <u>Utah</u> 🗹	263	0	263
Virginia ம 1,951 103 2,054 Washington ம N/A N/A 1,468 West Virginia ம N/A N/A 102 Wisconsin ம 865 7 872	○ <u>Vermont</u> Ľ	N/A	N/A	56
○ Washington ┗ N/A N/A 1,468 ○ West Virginia ଢ N/A N/A 102 ○ Wisconsin ଢ 865 7 872	○ <u>Virgin Islands</u> 🗹	N/A	N/A	7
○ West Virginia	○ <u>Virginia</u> ☑	1,951	103	2,054
<u>Wisconsin</u> ☑ 865 7 872	○ Washington ✓	N/A	N/A	1,468
	○ West Virginia 🗹	N/A	N/A	102
<u> </u>	○ Wisconsin 🗹	865	7	872
	○ Wyoming 🗹	25	0	25

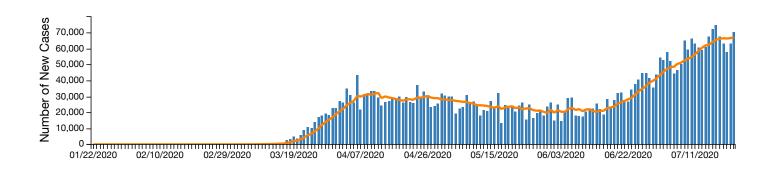
New York State's case and death counts do not include New York City's counts.

Not all jurisdictions report confirmed and probable cases and deaths to CDC. When not available to CDC, it is noted as N/A.

Cases & Deaths by County Select a state to view the number of cases and deaths by county. This data is courtesy of USAFacts.org Select a State View County Data

New Cases by Day

The following chart shows the number of new COVID-19 cases reported each day in the U.S. since the beginning of the outbreak. Hover over the bars to see the number of new cases by day.



Cases 7-Day Average Reserved

The 7-Day moving average of new cases (current day + 6 preceding days / 7) was calculated to smooth expected variations in daily counts.

View Data	l								-
	01/22/2020	01/23/2020	01/24/2020	01/25/2020	01/26/2020	01/27/2020	01/28/2020	01/29/2020	01/30/2020
Cases	1	0	1	0	3	0	0	0	
7-Day Average	0	0	0	0	1	1	1	1	

Scroll for additional info

Cases & Deaths among Healthcare Personnel

Data were collected from 2,996,967 people, but healthcare personnel status was only available for 641,477 (21.4%) people. For the 106,976 cases of COVID-19 among healthcare personnel, death status was only available for 71,397 (66.7%).

cases among hcp 106,976

DEATHS AMONG HCP

560

Previous Data

CDC has moved the following information to the Previous U.S. COVID-19 Case Data page.

- Level of community transmission by jurisdiction last updated May 18, 2020
- Total number of cases by day last updated April 28, 2020
- Number of cases by source of exposure last updated April 16, 2020
- Number of cases from Wuhan, China and the Diamond Princess cruise last updated April 16, 2020
- Number of cases by illness start date last updated April 15, 2020

٨	Nore Information
	COVIDView – A Weekly Surveillance Summary of U.S. COVID-19 Activity
	Previous U.S. COVID-19 Case Data
	FAQ: COVID-19 Data and Surveillance
	Testing Data in the U.S.
	World Map
	Health Departments

Last Updated July 21, 2020, 03:00 PM

Content source: National Center for Immunization and Respiratory Diseases (NCIRD), Division of Viral Diseases