

Coronavirus Disease 2019 (COVID-19)

Cases in the U.S.

Updated July 15, 2020

Print

TOTAL CASES

3,416,428

60,971 New Cases*

TOTAL DEATHS

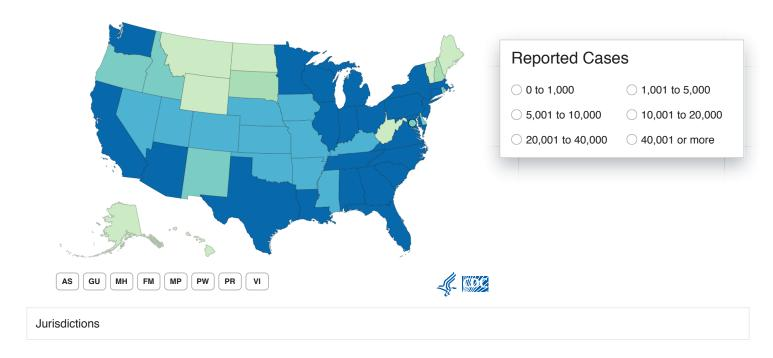
135,991

773 New Deaths*



Cases by Jurisdiction

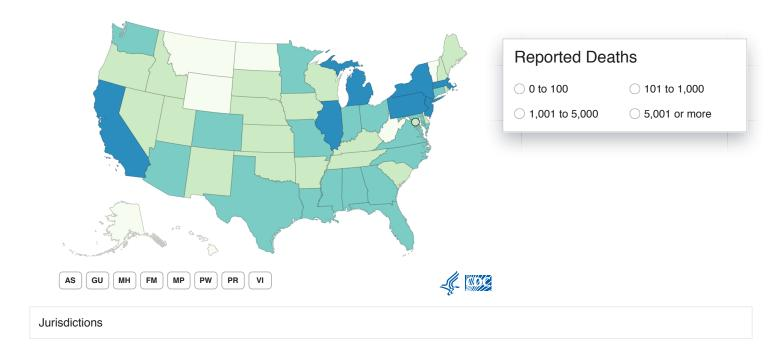
This map shows COVID-19 cases reported by U.S. states, the District of Columbia, New York City, and other U.S.-affiliated jurisdictions. Hover over the maps to see the number of cases reported in each jurisdiction. To go to a jurisdiction's health department website, click on the jurisdiction on the map.



Add U.S. Map to Your Website

Deaths by Jurisdiction

This map shows COVID-19 cases reported by U.S. states, the District of Columbia, New York City, and other U.S.-affiliated jurisdictions. Hover over the maps to see the number of deaths reported in each jurisdiction. To go to a jurisdiction's health department website, click on the jurisdiction on the map.



Add U.S. Map to Your Website

Cases & Deaths by County

Select a state to view the number of cases and deaths by county. This data is courtesy of USAFacts.org

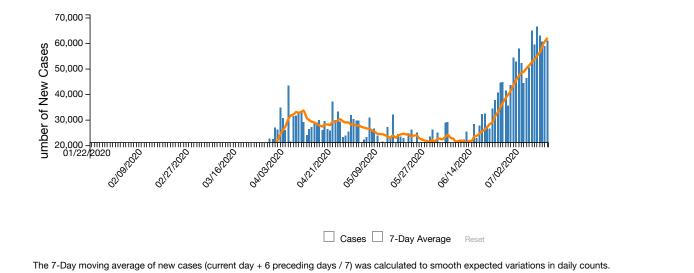
Select a State

View County Data

New Cases by Day

View Data

The following chart shows the number of new COVID-19 cases reported each day in the U.S. since the beginning of the outbreak. Hover over the bars to see the number of new cases by day.



Cases & Deaths among Healthcare Personnel

Data were collected from 2,722,448 people, but healthcare personnel status was only available for 573,445 (21.1%) people. For the 99,855 cases of COVID-19 among healthcare personnel, death status was only available for 66,045 (66.1%).



Previous Data

CDC has moved the following information to the Previous U.S. COVID-19 Case Data page.

- Level of community transmission by jurisdiction last updated May 18, 2020
- Total number of cases by day last updated April 28, 2020
- Number of cases by source of exposure last updated April 16, 2020
- Number of cases from Wuhan, China and the Diamond Princess cruise last updated April 16, 2020
- Number of cases by illness start date last updated April 15, 2020

More Information
COVIDView – A Weekly Surveillance Summary of U.S. COVID-19 Activity
Previous U.S. COVID-19 Case Data
FAQ: COVID-19 Data and Surveillance
Testing Data in the U.S.
World Map
Health Departments

Page last reviewed: July 15, 2020

Content source: National Center for Immunization and Respiratory Diseases (NCIRD), Division of Viral Diseases