CDC > Coronavirus Disease 2019 (COVID-19) > Cases & Latest Updates

Coronavirus Disease 2019 (COVID-19)



Status

Coronavirus ▼



Testing in the U.S.

(N=176,715)†

12000

Other Languages ▼

Updated April 3, 2020

This page will be updated daily at noon. Numbers close out at 4 p.m. the day before reporting.

CDC is responding to an outbreak of respiratory illness caused by a novel (new) coronavirus. The outbreak first started in Wuhan, China, but cases have been identified in a growing number of other <u>locations internationally</u>, including the United States. Public Health Laboratory Testing for COVID-19

This map includes states and territories with one or more laboratories that have successfully

verified and are currently using COVID-19 diagnostic tests. As of the evening of April 2, the total number of public health laboratories (PHL) that have completed verification and are offering

testing is 95. This includes one or more PHL in 50 states plus DC, Guam, Puerto Rico, and the U.S. Virgin Islands. This list is provided by the <u>Association of Public Health Laboratories (APHL)</u> . Contact your state health department regarding questions about testing.

Currently testing



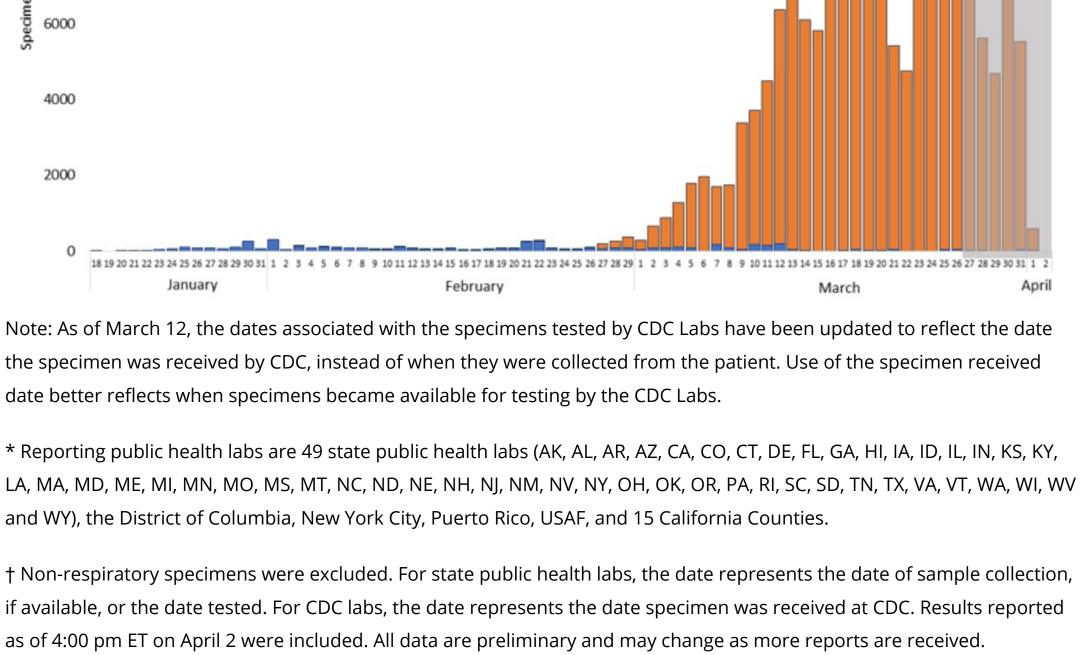
10000 8000

CDC Labs

testing at CDC no

longer required‡

■ Public Health Labs



Date Collected US Public Health Labs CDC Labs

‡ As of 14 March 2020, public health laboratories using the CDC assay are no longer required by FDA to submit samples to

CDC for confirmation. CDC is maintaining surge capacity while focusing on other support to state public health and on

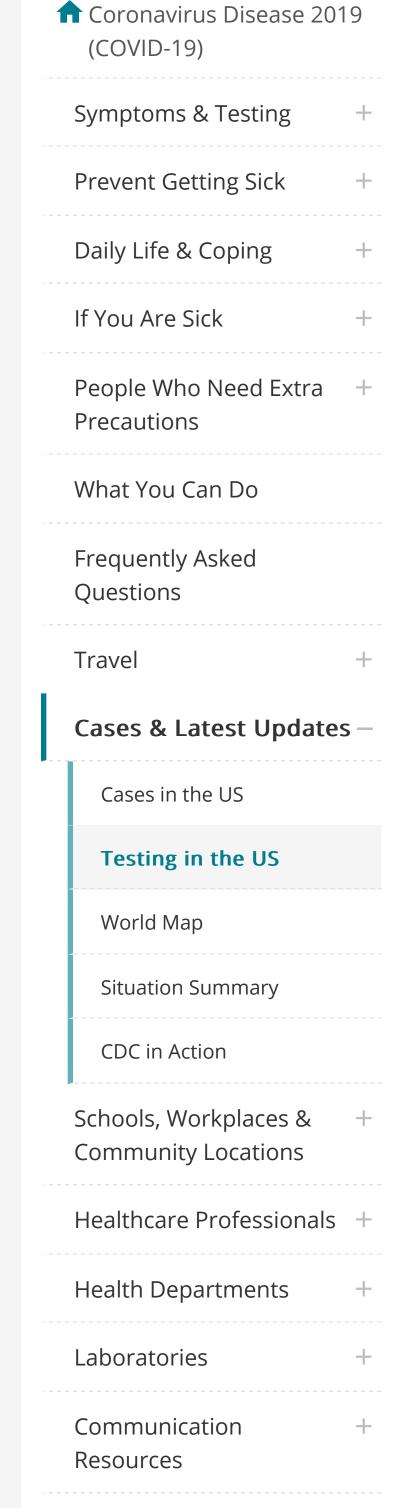
§ Data during this period are incomplete because of the lag in time between when specimens are accessioned, testing is

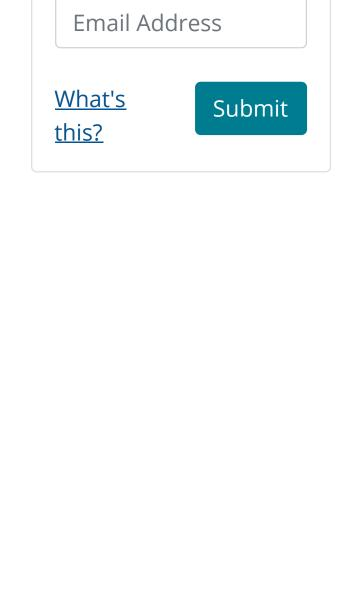
improving options for diagnostics for use in the public health sector.

performed, and results are reported. Range extended from 4 days to 7 days on March 26.

Date Collected	CDC Labs	US Public Health Labs
1/18	4	0
1/19	0	0
1/20	7	0
1/21	3	0
1/22	10	0
1/23	36	0
1/24	53	0
1/25	101	0
1/26	79	0
1/27	77	0
1/28	65	0
1/29	102	0
1/30	256	0
1/31	63	0
2/1	310	0
2/2	33	0
2/3	131	1
2/4	93	0
2/5	104	3
2/6	74	2
2/7	93	0
2/8	79	0
2/9	36	2
2/10	37	1
2/11	95	2
2/12	56	2
2/13	47	1
2/14	36	5
2/15	51	4
2/16	24	1
2/17	7	28
2/18	32	11
2/19	63	6
2/20	55	4
2/21	249	3
2/22	254	3
2/23	67	2
2/24	50	19
2/25	50	13
2/26	80	29
2/27	62	141
2/28	86	180
2/29	80	288
3/1	31	262
3/2	94	564
3/3	73	799
3/4	111	1160
3/5	86	1711
3/6	5	1969
- •	-	-

Content source: National Center for Immunization and Respiratory Diseases (NCIRD), Division of Viral Diseases





Get Email

To receive email

updates about COVID-

19, enter your email

Updates

address:

HAVE QUESTIONS?

Visit CDC-INFO

U.S. Department of Health & Human Services

3/7

3/8

3/9

3/10

3/11

3/12

3/13

3/14

3/15

3/16

3/17

3/18

3/19

3/20

3/21

3/22

3/23

3/24

3/25

3/26

3/27

3/28

3/29

3/30

3/31

4/1

179

82

36

172

143

205

29

20‡

1‡

3‡

15[‡]

31‡

15[‡]

11‡

32[‡]

1‡

2‡

4‡

29[‡]

42‡

26[‡]

9‡

1‡

5‡

34[‡]

10‡

1515

1661

3343

3538

4344

6171

6842

6081

5816

10960

11138

10300

9989

9211

5389

4752

8666

8439

8552

8712

8743[§]

5608§

4675[§]

8993§

5489§

572§

CONNECT WITH CDC

CDC Website Exit Disclaimer

Page last reviewed: April 3, 2020