Coronavirus Disease 2019 (COVID-19)

CDC > Coronavirus Disease 2019 (COVID-19) > Cases & Latest Updates











Cases in the US Testing in the US

World Map Situation Summary

CDC in Action

Schools, Workplaces & Community Locations Healthcare Professionals + Healthcare Facilities

Health Departments Laboratories Communication Resources

updates about COVID-19, enter your email address: **Email Address** What's Submit this?

Y Get Email

To receive email

Updates

Cases in U.S. Other Languages ▼

Updated March 31, 2020

This page will be updated daily. Numbers close out at 4 p.m. the day before reporting. ***On Saturday and Sunday, the numbers in COVID-19: U.S.

at a Glance and the figure describing the <u>cumulative total</u> number of COVID-19 cases in the United States will be updated. These numbers are preliminary and have not been

confirmed by state and territorial health departments. CDC will update weekend numbers the following Monday to reflect health department updates.*** CDC is responding to an outbreak of respiratory illness caused by a novel (new) coronavirus. The outbreak first started in Wuhan, China, but cases have been identified in a growing number of other locations internationally, including the United States. In addition to CDC, <u>many public health laboratories are now testing for</u>

U.S. at a Glance Cases Reported to CDC States Reporting Cases to CDC Cumulative Curve: U.S. Cases by Report Date Epi Curve: U.S. Cases by Illness Onset

On This Page

COVID-19: U.S. at a Glance*† • Total cases: 163,539 • Total deaths: 2,860

• Jurisdictions reporting cases: 55 (50 states, District of Columbia, Puerto Rico, Guam, the Northern Mariana Islands, and the U.S. Virgin Islands)

the virus that causes COVID-19.

* Data include both confirmed and presumptive positive cases of COVID-19 reported to CDC or tested at CDC since

Close contact

January 21, 2020, with the exception of testing results for persons repatriated to the United States from Wuhan, China and Japan. State and local public health departments are now testing and publicly reporting their cases. In the event of a discrepancy between CDC cases and cases reported by state and local public health officials, data reported by states should be considered the most up to date.

numbers will be modified when numbers are updated on Monday. Cases of COVID-19 Reported in the US, by Source of Exposure*† Travel-related 1,042

2,919

† Numbers updated Saturday and Sunday are not confirmed by state and territorial health departments. These

Under investigation 159,578

Total cases	163,539		
* Data include both confirmed and presumptive positive cases of COVID-19 reported to CDC or tested at CDC since January 21, 2020, with the exception of testing results for persons repatriated to the United States from Wuhan, China and Japan. State and local public health departments are now testing and publicly reporting their cases. In the event of a discrepancy between CDC cases and cases reported by state and local public health officials, data reported by states should be considered the most up to date.			
† CDC is no longer reporting the number of persons under investigation (Fast PUIs that have tested negative. Now that states are testing and reporting	,		

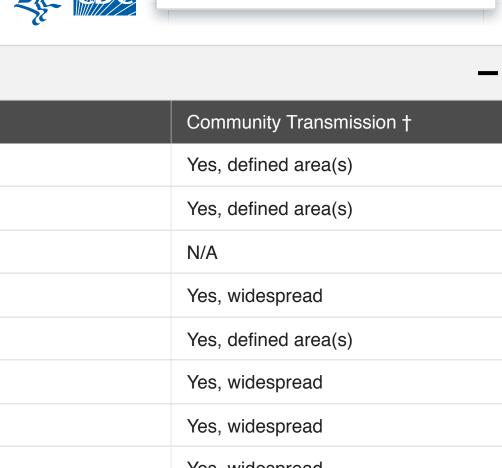
Reported Cases (last updated March 30, 2020)



are not representative of all testing being done nationwide.

States Reporting Cases of COVID-19 to CDC*





None

1 to 5

6 to 50

51 to 100

101 to 500

501 to 1000

1001 to 5000

5001 or more

American Samoa Arizona Arizona California California Colorado Connecticut Delaware Washington D.C. Florida Georgia Guam Hawaii Idaho Illinois Illinois Illinois In the samo In the sam	0 1157 504 6909 2627 2571 264 495 5489 3612 60	Yes, widespread Yes, defined area(s) Yes, widespread Yes, widespread Yes, widespread Yes, widespread Yes, defined area(s) Undetermined
Arkansas C California C Colorado C Connecticut C Delaware C Washington D.C. C Florida C Georgia C Hawaii C Idaho C Illinois C	504 6909 2627 2571 264 495 5489	Yes, defined area(s) Yes, widespread Yes, widespread Yes, widespread Yes, defined area(s)
 California	6909 2627 2571 264 495 5489 3612	Yes, widespread Yes, widespread Yes, widespread Yes, defined area(s)
Colorado C Connecticut C Delaware C Washington D.C. C Florida C Georgia C Hawaii C Idaho C Illinois C	2627 2571 264 495 5489 3612	Yes, widespread Yes, widespread Yes, defined area(s)
Connecticut C Delaware C Washington D.C. C Florida C Georgia C Hawaii C Idaho C Illinois C	257126449554893612	Yes, widespread Yes, defined area(s)
Delaware 2 Washington D.C. 2 Florida 2 Georgia 2 Guam 2 Hawaii 2 Idaho 2 Illinois 2	26449554893612	Yes, widespread Yes, defined area(s)
Delaware 2 Washington D.C. 2 Florida 2 Georgia 2 Guam 2 Hawaii 2 Idaho 2 Illinois 2	26449554893612	Yes, defined area(s)
Washington D.C. Florida Georgia Guam Hawaii Idaho Illinois	495 5489 3612	
Florida C Georgia C Guam C Hawaii C Idaho C Illinois C	5489 3612	Undetermined
Georgia 🗹 Guam 🗹 Hawaii 🗹 Idaho 🗹 Illinois 🗹	3612	Ondetermined
Guam 🗹 Hawaii 🗹 Idaho 🗹 Illinois 🗹		Yes, defined area(s)
Hawaii 🗹 Idaho 🗹 Illinois 🗹	60	Yes, widespread
Idaho 🗹		Yes, defined area(s)
Idaho 🗹	163	Yes, defined area(s)
Illinois 🗹	415	Yes, defined area(s)
_		
	5057	Yes, widespread
Indiana 🗹	1786	Undetermined
lowa 🗹	424	Yes, widespread
Kansas 🗹	368	Yes, defined area(s)
Kentucky 🗹	480	Undetermined
Louisiana 🗹	4025	Yes, widespread
_		
Maine 🗹	303	Yes, defined area(s)
Marshall Islands	0	N/A
Maryland C	1660	Yes, widespread
Massachusetts 🗹	5752	Yes, widespread
Michigan 🗹	6498	Yes, defined area(s)
Mi <u>cronesia</u>	0	N/A
Minnesota 2	576	Yes, defined area(s)
_		
Mississippi 🗹	937	Yes, defined area(s)
Missouri 🗹	1031	Yes, defined area(s)
Montana ☑	184	Yes, defined area(s)
Nebraska ☑	145	Yes, defined area(s)
Nevada 🗹	1044	Yes, defined area(s)
New_Hampshire 🗹	314	Yes, defined area(s)
New Jersey 🗹	16636	Yes, widespread
·		
New_Mexico <a>C	281	Yes, defined area(s)
New York 🗹	67131	Yes (defined area or widespread)
North Carolina 🗹	1498	Yes, widespread
North_Dakota ☑	109	Yes, widespread
Northern Marianas 🗹	1 to 5	Undetermined
Qhio ∠	1933	Undetermined
Oklahoma 🗹	481	Yes, widespread
_		
Oregon 🗹	606	Yes, widespread
Palau 🗹	0	N/A
Pennsylvania 🗹	4087	Yes, defined area(s)
Puerto Rico 🗹	174	Undetermined
Rhode Island	479	Yes, widespread
	925	Yes, defined area(s)
South Carolina C		Yes, defined area(s)
_	101	,a a.oa(o)
South_Dakota 🗹	101	Vac defined area(a)
South_Dakota 🗹 Tennessee 🗹	1834	Yes, defined area(s)
South_Dakota 🗹 Tennessee 🗹 Texas 🗹		Undetermined
South_Dakota 🗹 Tennessee 🗹 Texas 🗹	1834	
South_Dakota 🗹 Tennessee 🗹 Texas 🗹	1834 2877	Undetermined
South_Dakota 🗹 Tennessee 🗹 Texas 🖸 Utah 🗹	1834 2877 806	Undetermined Yes, widespread
South Dakota 🗹 Tennessee 🗹 Texas 🗹 Utah 🖸 Vermont 🖸	1834 2877 806 256	Undetermined Yes, widespread Yes, defined area(s)
South_Dakota 🗹 Tennessee 🗹 Texas 🗹 Utah 🗹 Vermont 🗹 Virgin_Islands 🖸	1834 2877 806 256	Undetermined Yes, widespread Yes, defined area(s) Undetermined
South Dakota 🗹 Tennessee 🗹 Texas 🗹 Utah 🗹 Vermont 🗹 Virgin Islands 🗹 Washington 🖸	1834 2877 806 256 30 1020 4896	Undetermined Yes, widespread Yes, defined area(s) Undetermined Yes, widespread Yes, widespread
South_Dakota 🗹 Tennessee 🗹 Texas 🗹 Utah 🗹 Vermont 🗹 Virgin_Islands 🗹 Washington 🗹 West Virginia 🗹	1834 2877 806 256 30 1020 4896 145	Undetermined Yes, widespread Yes, defined area(s) Undetermined Yes, widespread Yes, widespread Yes, defined area(s)
South_Dakota 🗹 Tennessee 🗹 Texas 🗹 Utah 🗹 Vermont 🗹 Virgin_Islands 🗹 Washington 🖸	1834 2877 806 256 30 1020 4896	Undetermined Yes, widespread Yes, defined area(s) Undetermined Yes, widespread Yes, widespread

120000 100000 80000 60000 40000 20000

Report Date

01/24/2020

01/25/2020

01/26/2020

01/27/2020

Total number of cases

Total number of COVID-19 cases in the United States by date reported

01/23/2020

01/22/2020

Cumulative total number of COVID-19 cases in the United

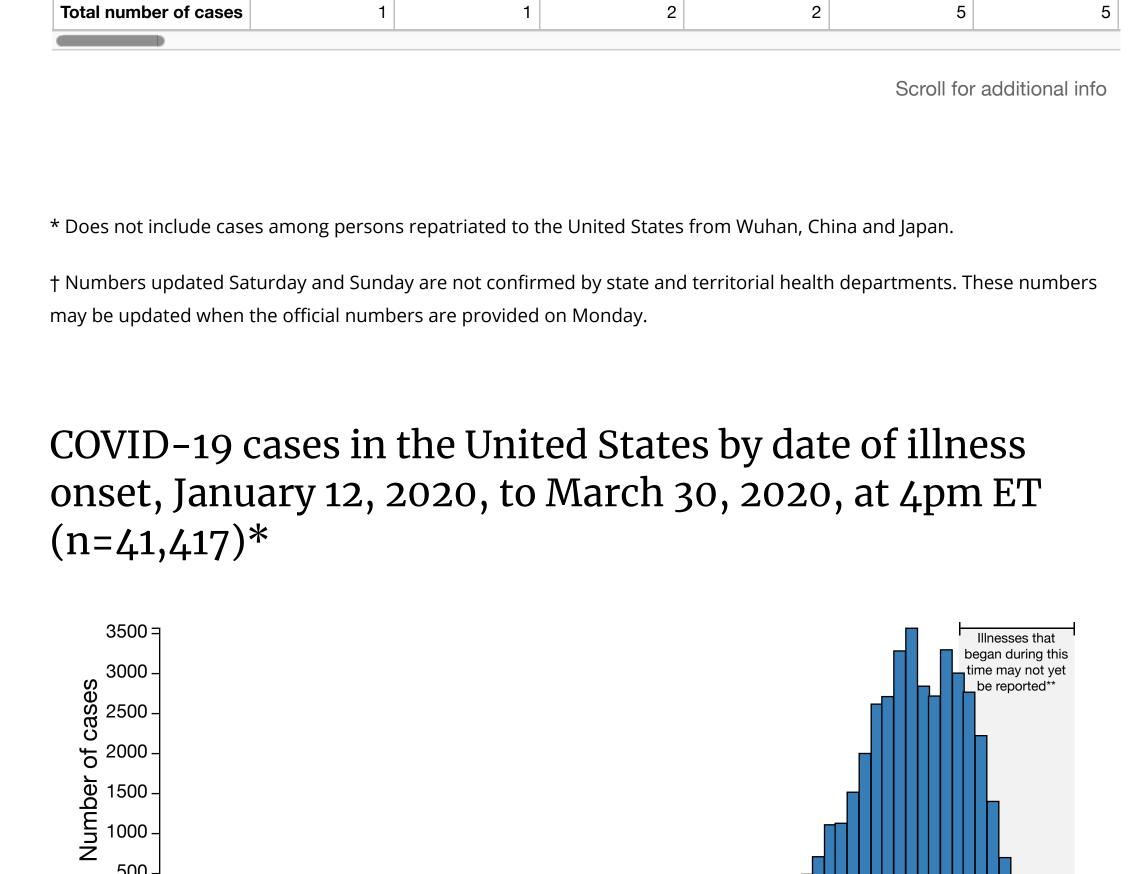
States by report date, January 12, 2020 to March 30, 2020,

at 4pm ET (n=163,539)*†

160000=

140000

lotal number



03/16/2020 Date of illness onset Number of Cases Reset

COVID-19 cases in the United States by date of illness onset

01/13/2020

01/12/2020

0

	Scroll for additional info	
Region Name	Start Date	End Date
Illnesses that began during this time may not yet be reported**	03/20/2020	03/30/2020
* Does not include cases among persons repatriated to the United States from Wu	uhan, China and Japar	ı, or U.Sidentified

cases where the date of illness onset or specimen collection date has not yet been reported. Date is calculated as illness

01/14/2020

01/15/2020

0

01/16/2020

01/17/2020

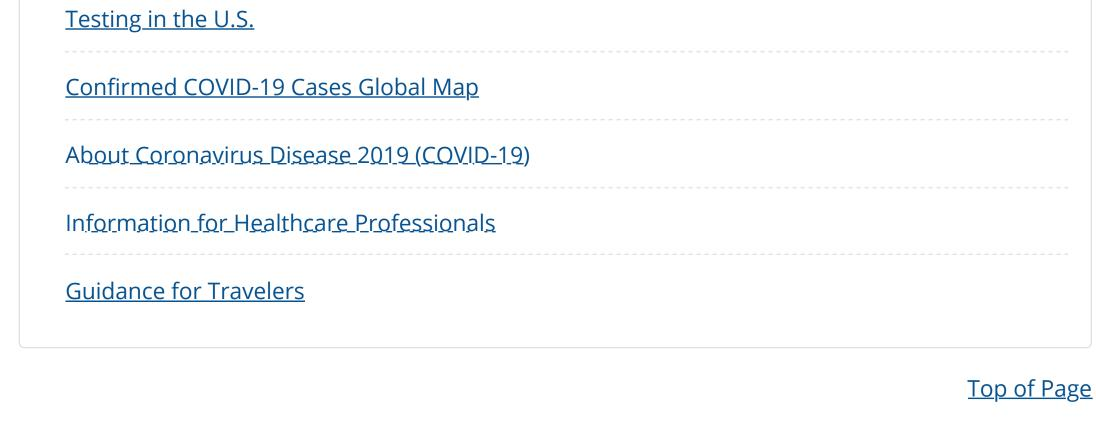
01

0

Related Pages Testing in the U.S.

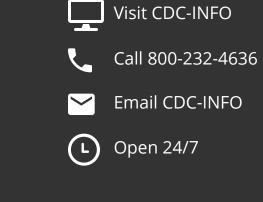
onset date if known. If not, an estimated illness onset date was calculated using specimen collection date.

Note: On March 24, CDC updated the data included in this figure to include estimated illness onset date.



Page last reviewed: March 31, 2020

Content source: National Center for Immunization and Respiratory Diseases (NCIRD), Division of Viral Diseases **CONNECT WITH CDC**



HAVE QUESTIONS?

U.S. Department of Health & Human Services



CDC INFORMATION

File Viewers & Players

About CDC

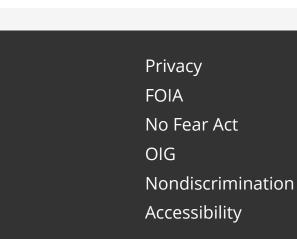
Jobs

Funding

Policies

500

Number of Cases



CDC Website Exit Disclaimer