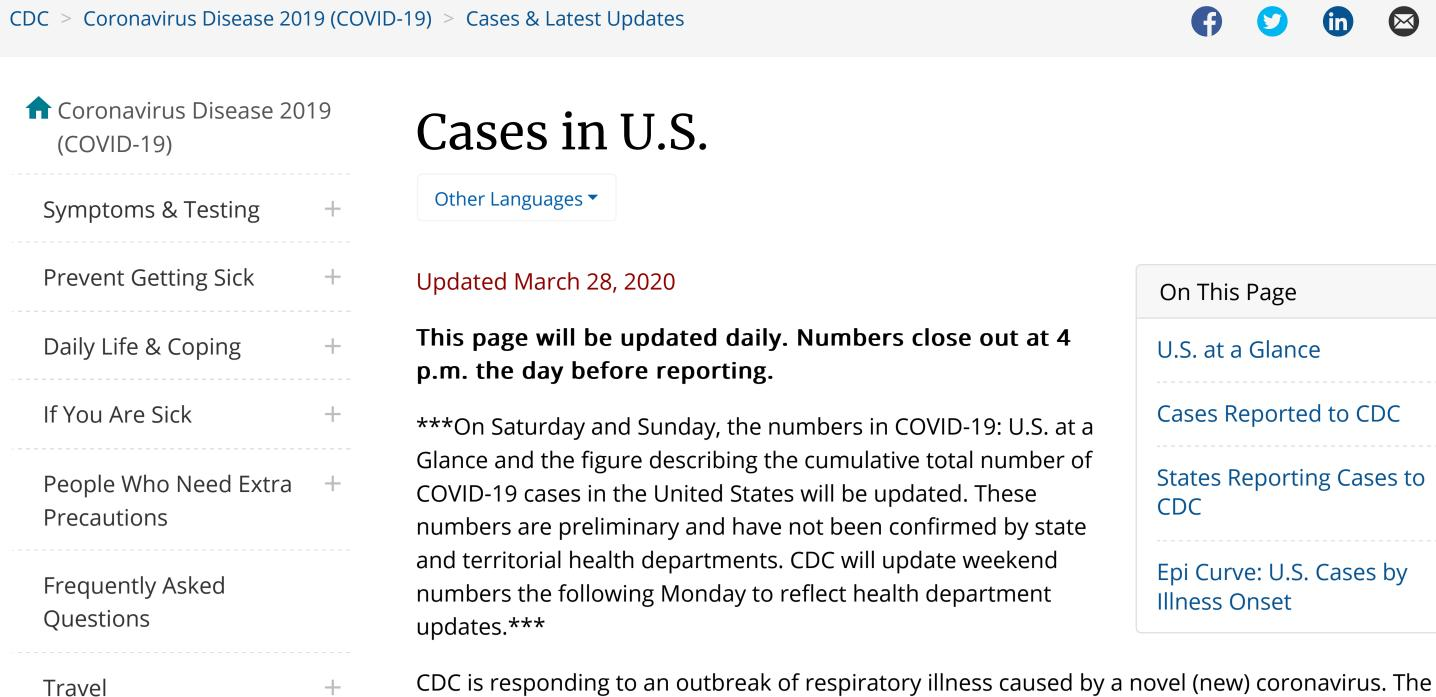
Q

Coronavirus Disease 2019 (COVID-19)

Search Coronavirus ▼



Travel Cases & Latest Updates — Cases in the US Testing in the US World Map Situation Summary CDC in Action Schools, Workplaces & **Community Locations** Healthcare Professionals + Healthcare Facilities Health Departments Laboratories Communication Resources

> Get Email Updates To receive email updates about COVID-

19, enter your email

Email Address

address:

What's this?



Submit

Cases in U.S.

Other Languages ▼

Updated March 28, 2020

This page will be updated daily. Numbers close out at 4 p.m. the day before reporting.

On Saturday and Sunday, the numbers in COVID-19: U.S. at a Glance and the figure describing the cumulative total number of COVID-19 cases in the United States will be updated. These numbers are preliminary and have not been confirmed by state and territorial health departments. CDC will update weekend numbers the following Monday to reflect health department updates.

U.S. at a Glance Cases Reported to CDC

On This Page

States Reporting Cases to CDC

Epi Curve: U.S. Cases by Illness Onset

outbreak first started in Wuhan, China, but cases have been identified in a growing number of other locations internationally, including the United States. In addition to CDC, many public health laboratories are now testing for the virus that causes COVID-19. COVID-19: U.S. at a Glance*†

Total cases: 103,321

- Total deaths: 1,668 • Jurisdictions reporting cases: 54 (50 states, District of Columbia, Puerto Rico, Guam, and US
- Virgin Islands) * Data include both confirmed and presumptive positive cases of COVID-19 reported to CDC or tested at CDC since

and Japan. State and local public health departments are now testing and publicly reporting their cases. In the event of a discrepancy between CDC cases and cases reported by state and local public health officials, data reported by states should be considered the most up to date. † Numbers updated Saturday and Sunday are not confirmed by state and territorial health departments. These

January 21, 2020, with the exception of testing results for persons repatriated to the United States from Wuhan, China

numbers will be modified when numbers are updated on Monday.

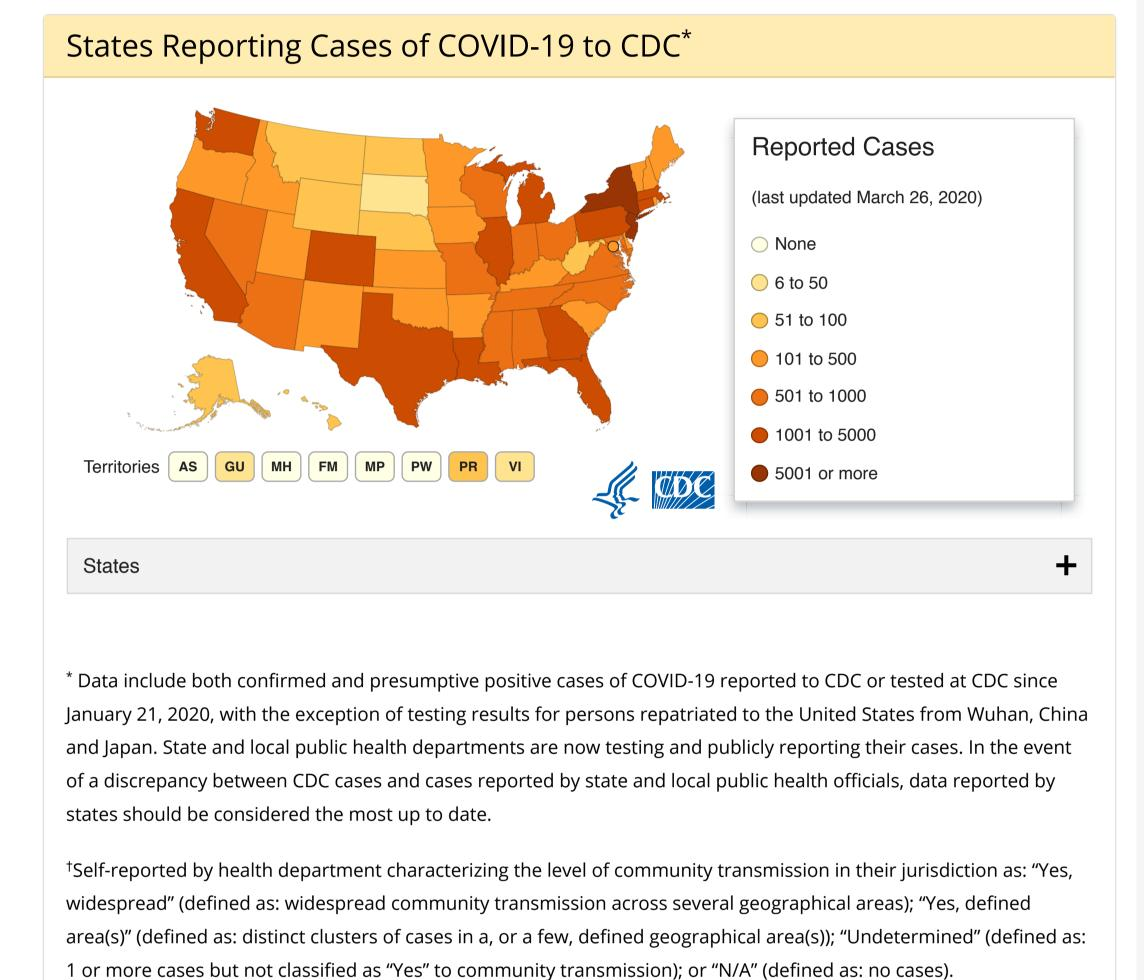
Cases of COVID-19 Reported in the US, by Source of Exposure*†

Travel-related 712 1,326 Close contact 83,318 Under investigation **Total cases** 85,356 * Data include both confirmed and presumptive positive cases of COVID-19 reported to CDC or tested at CDC

their cases. In the event of a discrepancy between CDC cases and cases reported by state and local public health officials, data reported by states should be considered the most up to date. † CDC is no longer reporting the number of persons under investigation (PUIs) that have been tested, as well as PUIs that have tested negative. Now that states are testing and reporting their own results, CDC's numbers are not representative of all testing being done nationwide.

since January 21, 2020, with the exception of testing results for persons repatriated to the United States from

Wuhan, China and Japan. State and local public health departments are now testing and publicly reporting



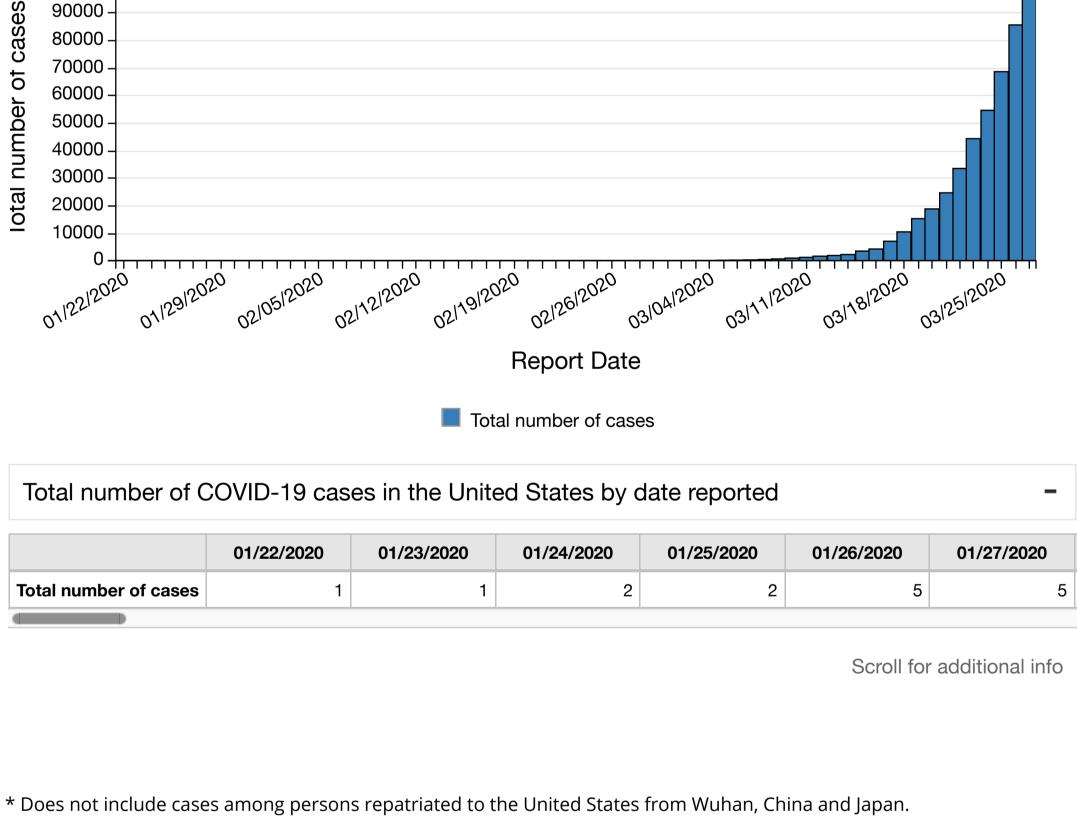
at 4pm ET (n=103,321)*† 100000 90000 80000 70000

60000

1800 -

Cumulative total number of COVID-19 cases in the United

States by report date, January 12, 2020, to March 27, 2020,



† Numbers updated Saturday and Sunday are not confirmed by state and territorial health departments. These numbers

nesses that began

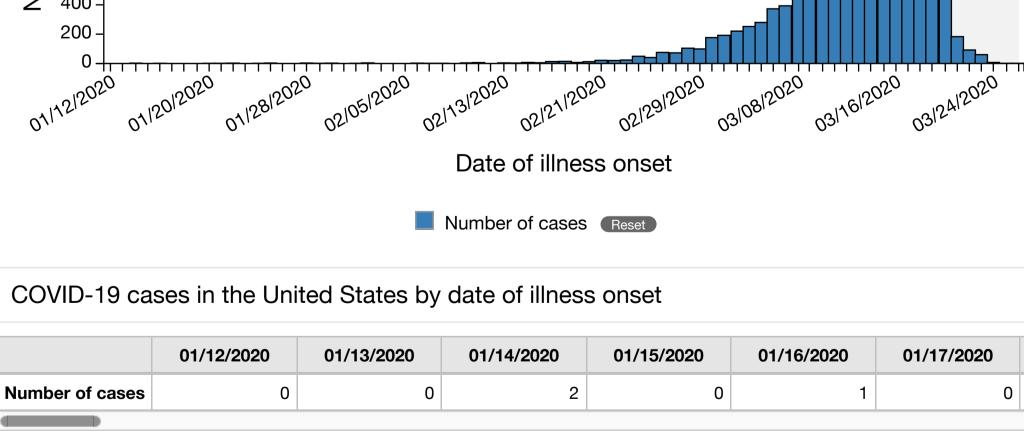
iring this time may not yet be

COVID-19 cases in the United States by date of illness

may be updated when the official numbers are provided on Monday.

onset, January 12, 2020, to March 26, 2020, at 4pm ET (n=17,849)*

1600 Number of cases reported** 1400 1200 1000 800 600 400



End Date

03/26/2020

Scroll for additional info

Start Date

03/16/2020

01

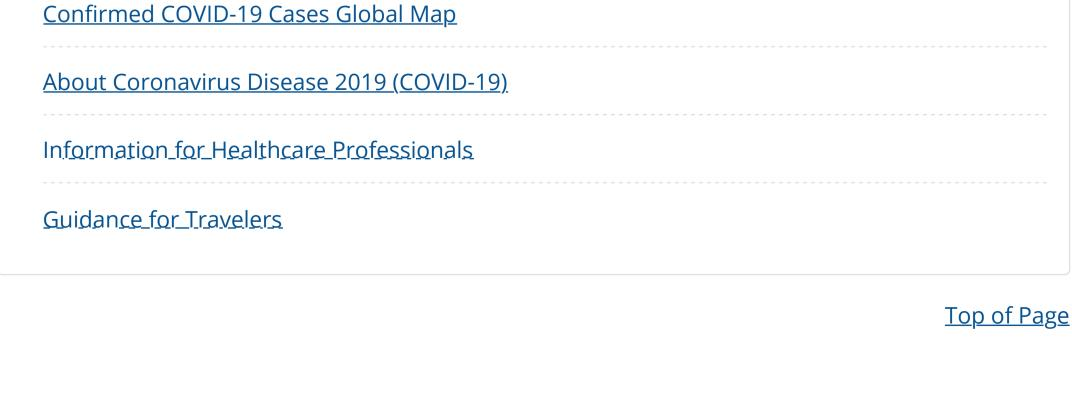
* Does not include cases among persons repatriated to the United States from Wuhan, China and Japan, or U.Sidentified
cases where the date of illness onset or specimen collection date has not yet been reported. Date is calculated as illness
onset date if known. If not, an estimated illness onset date was calculated using specimen collection date.

Related Pages

Note: On March 24, CDC updated the data included in this figure to include estimated illness onset date.

Region Name

Illnesses that began during this time may not yet be reported**



Content source: National Center for Immunization and Respiratory Diseases (NCIRD), Division of Viral Diseases

CONNECT WITH CDC

Page last reviewed: March 28, 2020



HAVE QUESTIONS?

Visit CDC-INFO

Jobs Funding Policies File Viewers & Players

CDC INFORMATION

About CDC

Privacy FOIA No Fear Act OIG Nondiscrimination Accessibility



USA.gov

CDC Website Exit Disclaimer