

Coronavirus Disease 2019 (COVID-19)

Cases in U.S.

Updated March 25, 2020

This page will be updated regularly at noon Mondays through Fridays. Numbers close out at 4 p.m. the observe reporting.

CDC is responding to an outbreak of respiratory illness caused by a novel (new) coronavirus. The outbreak first started Wuhan, China, but cases have been identified in a growing number of other locations internationally, including the U States. In addition to CDC, many public health laboratories are now testing for the virus that causes COVID-19.

COVID-19: U.S. at a Glance*

- Total cases: 54,453
- Total deaths: 737
- Jurisdictions reporting cases: 54 (50 states, District of Columbia, Puerto Rico, Guam, and US Virgin Islands)

* Data include both confirmed and presumptive positive cases of COVID-19 reported to CDC or tested at CDC since January 21, 202 with the exception of testing results for persons repatriated to the United States from Wuhan, China and Japan. State and local public health departments are now testing and publicly reporting their cases. In the event of a discrepancy between CDC cases an cases reported by state and local public health officials, data reported by states should be considered the most up to date.

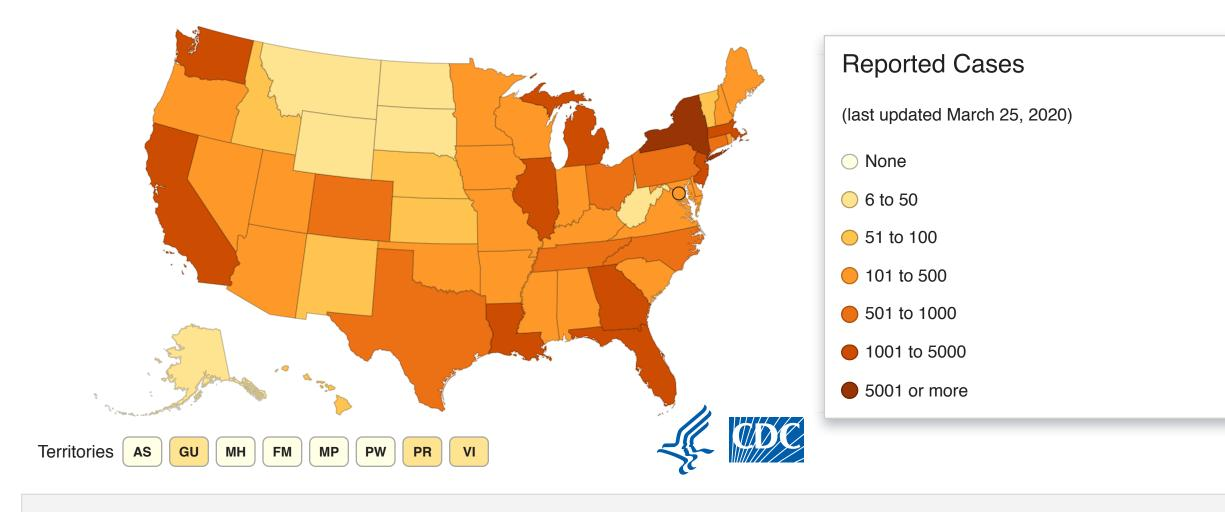
Cases of COVID-19 Reported in the US, by Source of Exposure*†

Travel-related	584
Close contact	986
Under investigation	52,883
Total cases	54,453

* Data include both confirmed and presumptive positive cases of COVID-19 reported to CDC or tested at CDC since January 21, 202 with the exception of testing results for persons repatriated to the United States from Wuhan, China and Japan. State and local public health departments are now testing and publicly reporting their cases. In the event of a discrepancy between CDC cases an cases reported by state and local public health officials, data reported by states should be considered the most up to date.

† CDC is no longer reporting the number of persons under investigation (PUIs) that have been tested, as well as PUIs that have tested negative. Now that states are testing and reporting their own results, CDC's numbers are not representative of all testing being done nationwide.

States Reporting Cases of COVID-19 to CDC*



States



* Data include both confirmed and presumptive positive cases of COVID-19 reported to CDC or tested at CDC since January 21, 2020, with the exception of testing results for persons repatriated to the United States from Wuhan, China and Japan. State and local public health departments are now testing and publicly reporting their cases. In the event of a discrepancy between CDC cases and cases reported by states should be considered the most up to date.

[†]Self-reported by health department characterizing the level of community transmission in their jurisdiction as: "Yes, widespread" (defined a widespread community transmission across several geographical areas); "Yes, defined area(s)" (defined as: distinct clusters of cases in a, or few, defined geographical area(s)); "Undetermined" (defined as: 1 or more cases but not classified as "Yes" to community transmission); or "N/A" (defined as: no cases).

Cumulative total number of COVID-19 cases in the United States by report date, January 12, 2020, to March 24, 2020, at 4pm ET (n=54,453)*



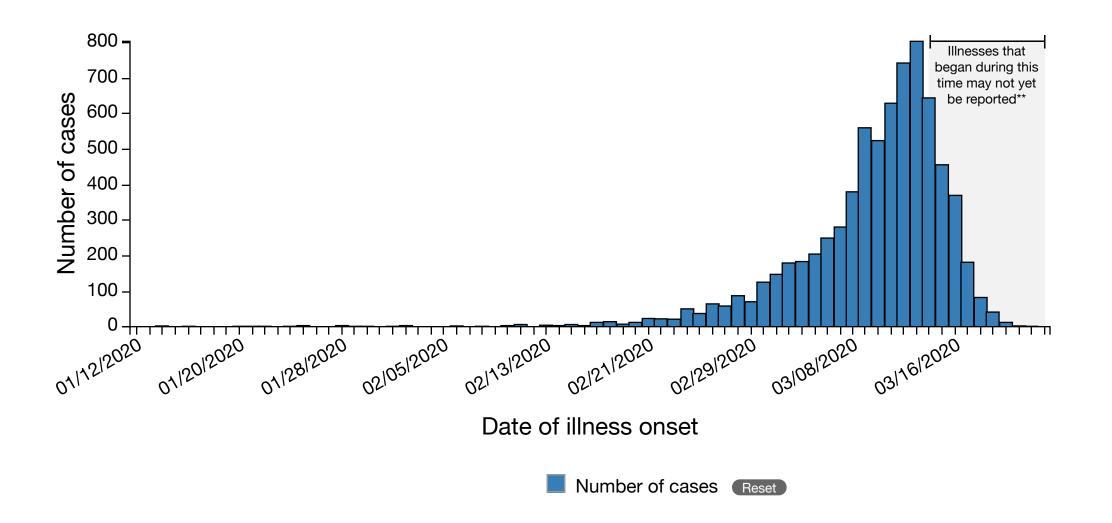
Total number of COVID-19 cases in the United States by date reported

Total number of cases 1 2 2 5 5		01/22/2020	01/23/2020	01/24/2020	01/25/2020	01/26/2020	01/27/2020	01/28/2020
	Total number of cases	1	1	2	2	5	5	5

Scroll for additional

* Does not include cases among persons repatriated to the United States from Wuhan, China and Japan.

COVID-19 cases in the United States by date of illness onset, Januar 12, 2020, to March 24, 2020, at 4pm ET (n=11,055)*



COVID-19 cases in the United States by date of illness onset

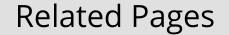
Number of cases 0 0 2 0 1 0 0		01/12/2020	01/13/2020	01/14/2020	01/15/2020	01/16/2020	01/17/2020	01/18/2020	01/
	Number of cases	0	0	2	0	1	0	0	

Scroll for additional

Region Name	Start Date	End Date
Illnesses that began during this time may not yet be reported**	03/14/2020	03/23

* Does not include cases among persons repatriated to the United States from Wuhan, China and Japan, or U.S.-identified cases where the date illness onset or specimen collection date has not yet been reported. Date is calculated as illness onset date if known. If not, an estimated illness onset date was calculated using specimen collection date.

Note: On March 24, CDC updated the data included in this figure to include estimated illness onset date.



Confirmed COVID-19 Cases Global Map

About Coronavirus Disease 2019 (COVID-19)

Information for Healthcare Professionals

Guidance for Travelers

Page last reviewed: March 25