

Coronavirus Disease 2019 (COVID-19)

Cases in U.S.

Updated March 24, 2020

This page will be updated regularly at noon Mondays through Fridays. Numbers close out at 4 p.m. the obefore reporting.

CDC is responding to an outbreak of respiratory illness caused by a novel (new) coronavirus. The outbreak first started Wuhan, China, but cases have been identified in a growing number of other locations internationally, including the U States. In addition to CDC, many public health laboratories are now testing for the virus that causes COVID-19.

COVID-19: U.S. at a Glance*

• Total cases: 44,183

• Total deaths: 544

• Jurisdictions reporting cases: 54 (50 states, District of Columbia, Puerto Rico, Guam, and US Virgin Islands)

Cases of COVID-19 Reported in the US, by Source of Exposure*†

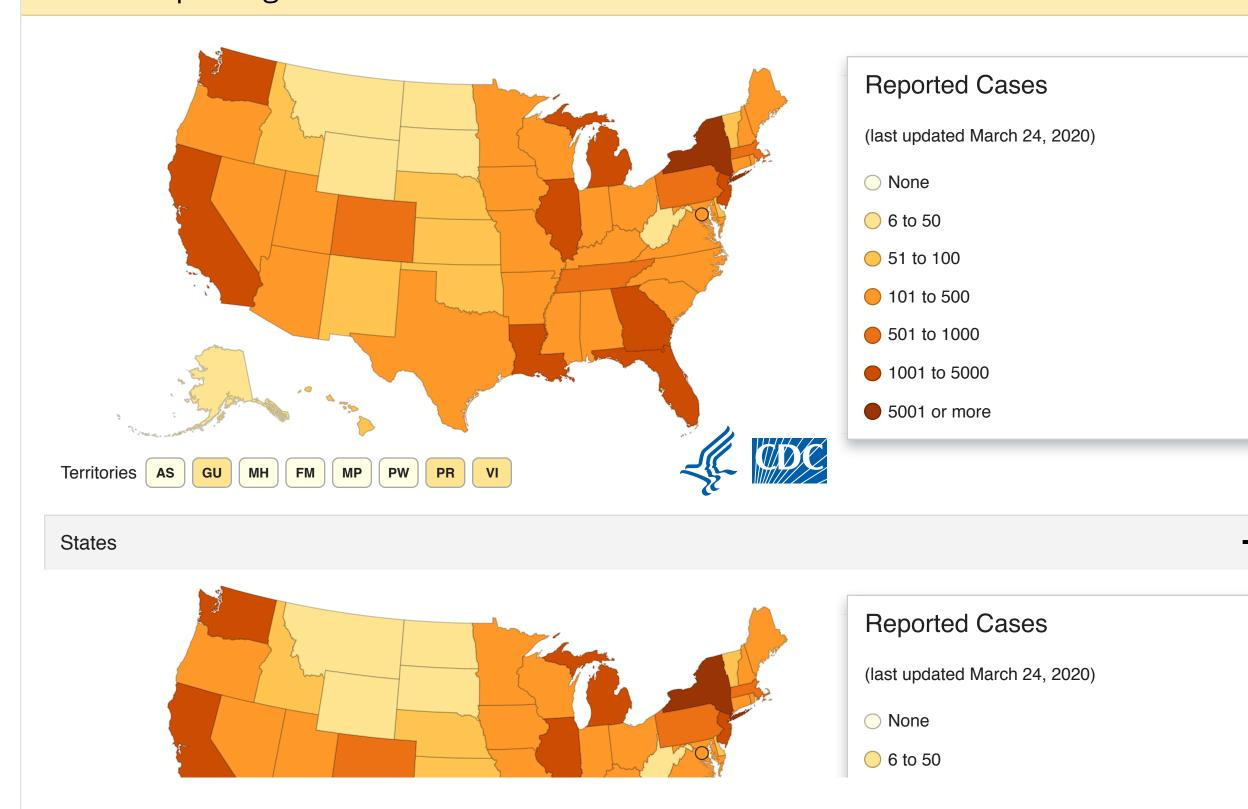
Travel-related	479
Close contact	569
Under investigation	43,135
Total cases	44,183

^{*} Data include both confirmed and presumptive positive cases of COVID-19 reported to CDC or tested at CDC since January 21, 202 with the exception of testing results for persons repatriated to the United States from Wuhan, China and Japan. State and local public health departments are now testing and publicly reporting their cases. In the event of a discrepancy between CDC cases an cases reported by state and local public health officials, data reported by states should be considered the most up to date.

† CDC is no longer reporting the number of persons under investigation (PUIs) that have been tested, as well as PUIs that have tested negative. Now that states are testing and reporting their own results, CDC's numbers are not representative of all testing being done nationwide.

^{*} Data include both confirmed and presumptive positive cases of COVID-19 reported to CDC or tested at CDC since January 21, 202 with the exception of testing results for persons repatriated to the United States from Wuhan, China and Japan. State and local public health departments are now testing and publicly reporting their cases. In the event of a discrepancy between CDC cases an cases reported by state and local public health officials, data reported by states should be considered the most up to date.

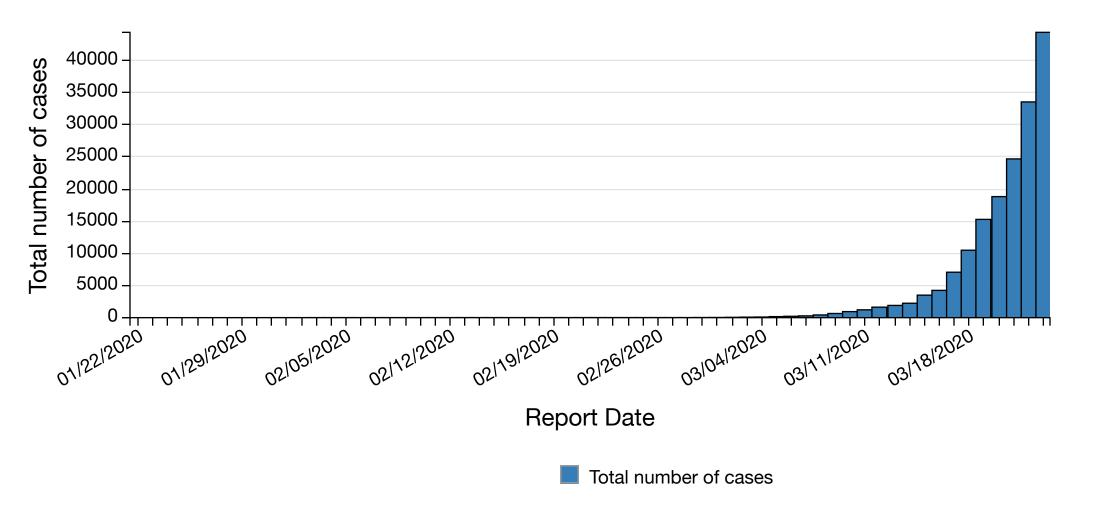
States Reporting Cases of COVID-19 to CDC*



* Data include both confirmed and presumptive positive cases of COVID-19 reported to CDC or tested at CDC since January 21, 2020, with the exception of testing results for persons repatriated to the United States from Wuhan, China and Japan. State and local public health departments are now testing and publicly reporting their cases. In the event of a discrepancy between CDC cases and cases reported by state and local public health officials, data reported by states should be considered the most up to date.

†Self-reported by health department characterizing the level of community transmission in their jurisdiction as: "Yes, widespread" (defined widespread community transmission across several geographical areas); "Yes, defined area(s)" (defined as: distinct clusters of cases in a, or few, defined geographical area(s)); "Undetermined" (defined as: 1 or more cases but not classified as "Yes" to community transmission); or "N/A" (defined as: no cases).

Cumulative total number of COVID-19 cases in the United States, January 12, 2020 to March 23, 2020, at 4pm ET (n=44,183)*



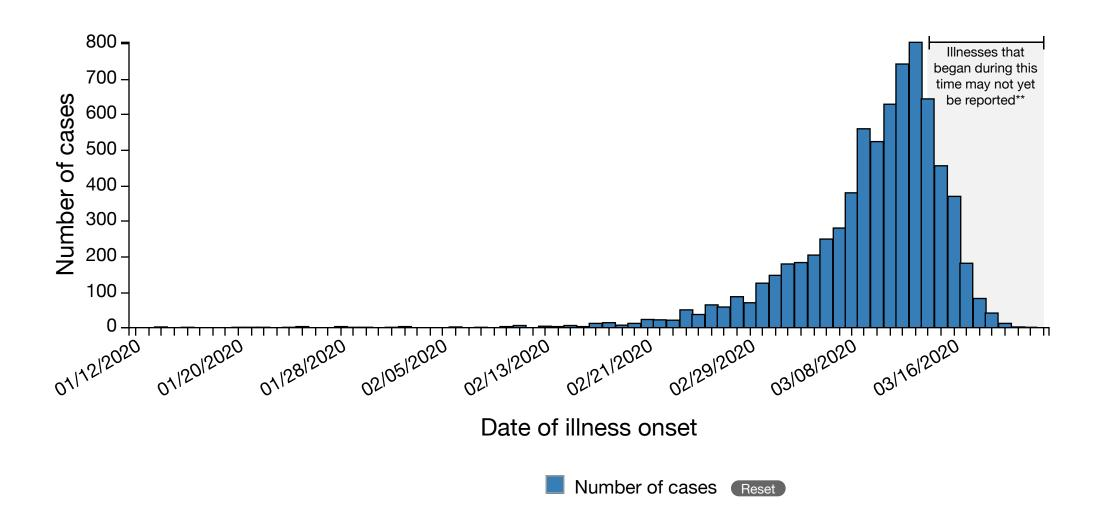
Total number of COVID-19 cases in the United States by date reported

	01/22/2020	01/23/2020	01/24/2020	01/25/2020	01/26/2020	01/27/2020	01/28/2020
Total number of cases	1	1	2	2	5	5	5

Scroll for additional

COVID-19 cases in the United States by date of illness onset, Januar 12, 2020, to March 23, 2020, at 4pm ET (n=7,309)*

^{*} Does not include cases among persons repatriated to the United States from Wuhan, China and Japan.



COVID-19 cases in the United States by date of illness onset

Number of cases 0 0 2 0 1 0 0		01/12/2020	01/13/2020	01/14/2020	01/15/2020	01/16/2020	01/17/2020	01/18/2020	01/
	Number of cases	0	0	2	0	1	0	0	

Scroll for additional

Region Name	Start Date	End Date
Illnesses that began during this time may not yet be reported**	03/14/2020	03/23

Illnesses that began during this time may not yet

Note: On March 24, CDC updated the data included in this figure to include estimated illness onset date.

^{*} Does not include cases among persons repatriated to the United States from Wuhan, China and Japan, or U.S.-identified cases where the da illness onset or specimen collection date has not yet been reported. Date is calculated as illness onset date if known. If not, an estimated illness onset date was calculated using specimen collection date.

Related Pages Confirmed COVID-19 Cases Global Map About Coronavirus Disease 2019 (COVID-19) Information for Healthcare Professionals Guidance for Travelers

Page last reviewed: March 24