PUBLIC HEALTH REPORTS

VOL. 37

SEPTEMBER 22, 1922

No. 38

THE EFFECT OF GASOLINE FUMES ON DISPENSARY ATTENDANCE AND OUTPUT IN A GROUP OF WORKERS.

By OCTAVIUS M. SPENCER, Passed Assistant Surgeon (R), United States Public Health Service.

The investigation here reported was made because of the complaint of a worker in a certain establishment that the gasoline used on the stamping machines in the plant was a health hazard and was injuring the worker's eyes and general health.

In all charts in this report the words "section" and "group" are Section Y refers to the section surveyed and the interchangeable. 42 workers employed therein. Twenty-two of these workers were operating or assisting on the stamping machines. Section F refers to the 53 workers in the southern half of the same room as represented in Figure 1. This group, it will be noticed, is in the same general room as the operators of the stamping machine, but the workers composing it are not so intimately associated with the machines or with the fumes from the gasoline, and they are engaged in a different form of work. Section D (or Group D), refers to the 196 workers on the floor below the one occupied by Sections (or Groups) Y and F. In Section D the same general room conditions prevail as in Sections Y and F, except as regards the gasoline fumes The work is the same as that in Secand the stamping machines. Section D is not shown in Figure 1, nor elsewhere; but it is located in a room of the same size as that used by Sections Y and F, is similarly situated, and has the same room conditions except as noted above and that it is on the sixth floor of the building, while Sections Y and F are on the seventh or top floor. The number of workers listed here is as of April, 1921, but it fluctuates monthly, as shown in Table I.

5738°-22---1

(2291)

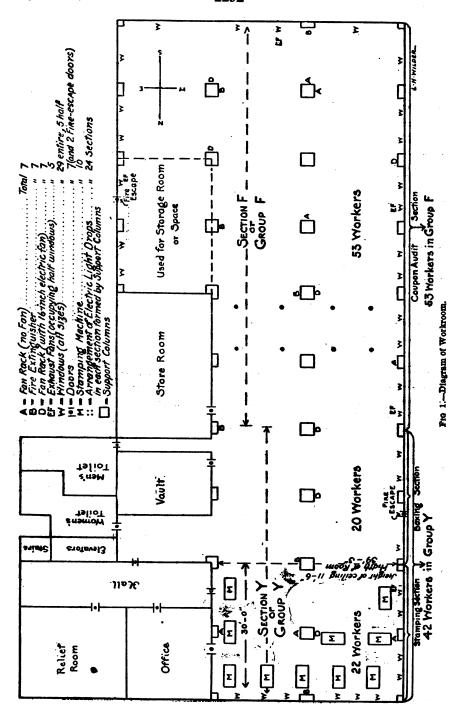


TABLE I.—Number of workers in each group per month.

ender er men.	Group Y1	Group F.	Group D.
Month.	Boxing and stamping section.	Audit section.	Arranging section.
1920.			
ugusteptember	39	63 72	
eptemberotober	39	37	23.5 22.5
Vovember		37	207
December	39	37	211
1921.			
anuary,	39	43	211
Pebruary	41	55	207
darch	41	54 53	200
April	42	53	22
fay	43	53 57	24
[illy	43	62	23
August	43	67	22
September	43	54	21
October	43	46	200
November	43	66	20
December	43	1 "	18
1922		l	
fanuary	41		. 15

¹ Including workers employed on the stamping machines.

WORKROOM CONDITIONS.

With the exception of ventilation and temperature, the sanitary conditions of the workroom were good. There was no dust hazard. Natural illumination was adequate, except with regard to the arrangement of the machines. However, these could be placed in different positions in order better to utilize natural illumination. The arrangements of the drops, the size of the globes, and the position of the desks would indicate that the artificial (electrical) illumination was satisfactory. No dust counts were made, nor were illuminometer readings taken.

TYPE OF WORKERS.

Twenty-two persons working on the stamping machines, including three males, single, three males, married, eight females, single, seven females, married, and one widow, were present and available for examination and study. The ages of the males ranged from 22 to 29 years; those of the females from 18 to 46. These 22 workers, directly exposed to gasoline fumes, received physical examinations ¹ and were closely questioned and examined in an effort to find all the factors influencing or contributing to their state of health. The workers seemed to be honest in their statements, and their complaints pertained mostly to the gasoline in use. No unusual or serious

¹ See page 2307 for the findings, symptoms, and complaints noted during the physical examination of these workers.

physical conditions were found in any of the workers during their physical examinations; consequently, all symptoms and complaints could logically be considered as resulting from a cause other than a personal impairment. Several cases of varying degrees of chronic gasoline poisoning were present in this group of 22 workers examined.

When they entered this work, all the employees were subject only to such physical and other examinations as are required for appointment in a general clerical position. Because of the nature of the work in this particular branch of the establishment, and because of several features connected with the occupation which rendered it more or less undesirable, there was occasionally a shortage of workers. For example, some of the employees objected to the noise made by the machines, to the ventilation of the workroom, to the monotony of the process, to the uncleanliness necessarily connected with the process, owing to the ink and the compounds used, and to the disagreeable odor and effects resulting from the evaporation of the gasoline used in the process.

Since the compensation offered for this work is not great in comparison with the nature and the amount of labor performed, those who engage in it as a means of livelihood are, in a number of cases, individuals who do so as a last resort; though this is not true of all the workers. The process is not one that requires education or training, but depends largely on the temperament of the workers and their ability mechanically to adjust themselves to the mechanical process.

DESCRIPTION OF THE WORK PROCESS.

The process consists of the stamping of a certain type of coupon by an electrically driven machine. The stamp shows the date (the month and the year) of the cancellation of the coupons and whence they are received.

The coupons vary in size and are also of different color and design, One group, 2 by 3½ inches, and green in color, is difficult to handle, because the green ink seems to come off and clog the rubber feed belt of the stamping machine. Another group of the same size, but blue in color, requires more ink to be stamped successfully, because the blue ink of the coupon does not take up very easily the black ink used on the stamp.

These stamping machines are constructed on the same general principle. Each machine consists principally of a motor and a machine proper. The speed of the machine and of the motor can be adjusted to suit the speed of the working ability of the operator. Each machine has six revolving metal cylinders or pulleys, one feed belt, one reverse belt, one impression belt, three guides, one feed box, and one stacking-up box. The feed box and the stacking-up box are adjust-

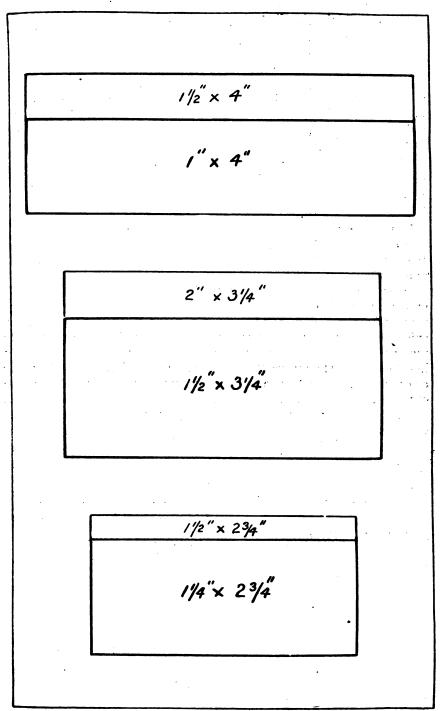


Fig. 2.—Actual sizes of coupons used in the machines.

able to the variously sized coupons. The coupons are fed into the machine at the point of contact between the rubber feed belt and the reverse belt, by the right hand of the operator and pass through the machine, which stamps, collects, and partly stacks them in the "stacking-up" place by the left hand of the operator. The operator governs the speed of the machine by a set screw, and feeds the coupons into the machine as he desires. The assistant operator, whose duty it is to find all unstamped coupons and to look after damaged or torn coupons, inspects and completes the stacking up of the coupons after they have passed through the machine. In some cases the operators and assistant operators alternate in this work, but as a rule they do not.

FACTORS INFLUENCING THE OUTPUT.

The number of coupons stamped in a given time is governed by the size and shape of the coupons, the color or nature of the ink used on them, and by their condition. If the coupons are soft, worn, or torn. more time is required to stamp them than if they are in good condition or are fairly stiff. The frequent changing, in the die of the stamping machine, of the date and the number of the establishment from which the coupons were received, causes a loss of time. Handling small lots of varying sizes of coupons causes loss of time, owing to the making of necessary records and to changing the die. It often happens that one or more of these retarding conditions arise in a day or during a week, with one or more workers or with the entire groun of workers and hence, their daily and weekly averages will be lowered. The light weight of the paper coupons will not permit of drafts or air currents from electric fans or raised windows; hence the room conditions in hot or humid weather probably affect the production to a certain extent. The output depends, to a limited extent, on the team work; therefore a slow system and a slow operator retard the output.

Table II shows for one year the average daily output, by weeks, for each stamping machine, and the number of operators and assistants in the boxing and stamping section employed on these machines.

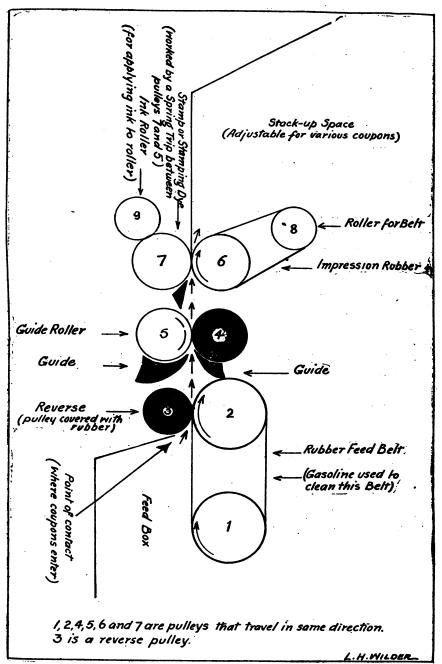


Fig. 3.—Stamping machine.

TABLE II.—Average daily output, by weeks, and number of workers.

Week ending—	Average daily output.	Number of opera- tors and assistants.	Week ending—	Average daily output.	Number of opera- tors and assistants
1921.			1921.		
Jan. 29	50,362	21	July 30		24
Feb. 5	49,721	23	Aug. 6		31
Feb. 12	49, 483	21	Aug. 13		34
Feb. 19	54, 825	24	Aug. 20		35
Feb. 26	60,070	24	Aug. 27		33
Mar. 5	45,950	27	Sept. 3		34 35 32 32 35 35 36 30
Mar. 12	58,868	23	Sept. 10	48, 281	35
Mar. 19	46,772	28	Sept. 17	53, 427	32
Mar. 26	47, 260	26	Sept. 24	58,771	30
Apr. 2		26	Oct. 1		25
Apr. 9		28	Oct. 8		24
Apr. 16		26	Oct. 15	57,385	27
Apr. 23	53, 813	19	Oct. 22		27
Apr. 30		25	Oct. 29	65, 196	
May 7		23	Nov. 5.		
May 14	57, 495	26	Nov. 12		27
May 21	57, 229	30	Nov. 19	55,947	26
May 28	46,724	32	Nov. 26		26
June 4	48,936	29	Dec. 3	46,680	
June 11	49, 240	30	Dec. 10	62,337	26
June 18	45,716	28	Dec. 17.	69,339	26
June 25	42,920	24	Dec. 24	50,832	
July 2	50,743	30	Dec. 31	25, 455	24
July 9	58,973	30	1000	1	1
July 16	63,564	29	1922.	00 710	
Jauly 23	54, 141	30	Jan. 7	62,718	j 21

As production records were available for only one year, and as the survey was made during the beginning of the fourth month of the year, a comparison of the periods before and after the survey, in so far as the production is concerned, does not afford evidence as conclusive as might be desired, but detailed study, as described in this paper, makes such comparison valuable.

FATIGUE.

A certain degree of fatigue beyond the normal physiological amount is possibly produced by the monotony of the occupation and by the speeding up induced by the desire to increase output and thereby gain favor and an increase in salary. A certain average must be maintained. This average is established by the best operators, and it is also accepted as the standard for persons of a less active nature, who are thus required to exert themselves. Faulty posture, steady work, eyestrain, monotony, loud noises, prolonged pressure of the body against the desk or the table, are all factors that tend to produce fatigue.

HEALTH HAZARDS, LENGTH OF THE WORK DAY, AND AMOUNT OF EXPOSURE.

In cleaning the rubber feed belt on pulleys 1 and 2 of the stamping machine (see Fig. III) with gasoline or a compound of gasoline and oil of wintergreen, fumes are produced and liberated in the workroom as

a result of evaporation. This cleaning of the feed belt is necessary, as the belt becomes coated with the ink and dirt from the coupons as well as with the grease and ink from the ink pad of the stamping machines. After the feed belt becomes thus coated with grease and ink it will not properly pick up the coupons and feed them into the machine. For many months previous to this investigation, the workers had used gasoline to remove the ink and grease from the feed belt. gasoline quickly removes the ink and grease which clog the pores of the rubber and, because of rapid evaporation, does not retard the speed of the operator, but increases speed in production by increasing the roughness of the feed belt so that the coupons may be fed into the machine more rapidly. This led to a more frequent use of gasoline than was necessary. The gasoline was kept in open containers within 20 inches of the face of the workers and was applied frequently to the rubber feed belt with a piece of cloth. This resulted in constant emanation of the fumes into the atmosphere. were found to be responsible for the complaints made by the workers.

It was stated by the workers that for the four months previous to the making of the investigation a much cheaper and lower grade of gasoline than that customarily used had been supplied and that the fumes from this gasoline had been extremely irritating and disagreeable. Ten gallons of gasoline a month was the average consumption for 10 stamping machines. The cubic content of the northern section of the workroom (see Fig. 1) in which these machines were installed was 13,541 cubic feet, including space occupied. Twenty-four workers normally occupied this section, giving approximately 564 cubic feet to a worker. Reducing the 10 gallons of gasoline to minims and considering twenty-four 2 7-hour days to the working month, with 24 ° workers exposed, it is estimated that each individual working on these machines was exposed to the liberation of 152.4 minims an hour. It has been determined by physiological tests that the average person inhales approximately 19.06 cubic feet of air an hour, or approximately 135 cubic feet in a 7-hour work day.4

It was found that 36.5 minims of gasoline was the maximum amount possible to be inhaled by each individual in one hour, or 255.4 minims in a 7-hour workday, 24 days to the month. However, this amount may or may not have been inhaled by each workman, because the amount inhaled was subject to variation according to the air currents and to the

¹ The space in question was not a separate room containing the air space represented by these figures, but was only the northern part of the large workroom as shown by heavy arrows in Fig. 1.

³ Because of Sundays, legal holidays, and half days on Saturdays during the summer months, 24 working days are considered a fair estimate of the exposure.

³ The relief workers and machine repairers are included with the 20 workers on the 10 machines, since they are constantly near or working on the machines.

⁴ On the basis that the amount of tidal air inhaled at each inspiration is 30.5 cu. in., or 500 c. c., and allowing 18 respirations a minute.

position of the worker in the room. The cloths used for cleaning the belt and the vessels containing gasoline were within 20 inches of the workers, and the air movement and ventilation of the workrooms were seldom satisfactory, because the extreme lightness of the coupons did not permit of the use of electric fans, or of air currents in any form, directly upon or around the machine. The method of computing the amount of gasoline inhaled seems admissible and reasonable. The computation is merely a mathematical one. No laboratory tests were made to ascertain the concentration or the percentage of various gases in the room atmosphere because the actual use of gasoline was discontinued, by order of the officials in charge, at noon of the day previous to the day of investigation. This was a matter of regret, for the investigators were in the workroom while gasoline was in use and the fumes were very noticeable. These fumes were also noticed in the hallways and the elevator shafts.

HOW DISPENSARY ATTENDANCE WAS COMPUTED.

The dispensary attendance as given in this report is the annual admission rate per employee and was computed as follows:

Each visit of an individual from a respective section was listed, and at the end of the month the total number of visits to the dispensary was divided by the total number of workers in that section for the month. This gives the actual number of visits per employee during the month. The number of visits which would occur in a year was then obtained by dividing the number of days in the year by the number of days in the month in question and by multiplying the quotient by the monthly rate. Thus the dispensary attendance rate used in this paper is the number of admissions which would occur per employee per year if the rate for the month in question should be maintained.

Data on only those conditions of the eyes, head, nose, and throat, or respiratory system, etc., most likely to be affected by the gasoline fumes were taken from the dispensary record and used in computing the admission rate. These records were carefully collected by a registered nurse, under supervision, and the same class of cases was considered over the entire period studied. Physical examination was made of all workers exposed, and every complaint and symptom was listed.

It was, of course, recognized that there are many diseases or conditions that would affect the eyes, head, nose, and throat; therefore the same types of complaints were studied in the other departments where gasoline fumes were not present.

Table III shows, by months, the number of workers employed in each section, the number of visits to the dispensary from each section, and the annual admission rate per employee for each section.

TABLE III .- Annual admission rate per employee, by sections.

	rkers.	Numb	er of disp visits.	ensary	Annual admission rate per employee.				
Month.	Section Y.	Section F.	Section D.	Section Y.	Section F.	Section D.	Section Y.	Section F.	Section D.
1920.							i -		
1920. August	1.	ദ	1	I	27	1	l	4.95	
September	39	72	235	21	20	27	6.45	3.41	1.34
October	30	37	223	17	20		4.83	6.36	1.30
November	39 39	37	207	ļ <u>2</u> i	l 12	26 25	6.45	3.89	1.3
December		37	211	- 11	12	25	3.30	8.77	1.41
1921.	1	İ	1	1	l	Į	İ	ł	
January	. 39	43	211	9	11	31	2.71	2.94	1.6
February	41	55	207	41	1 20	15	13.04	4.69	.9
March		54	200	23	26	l ii	6.59	5.65	l
April 1		53	196	21	15	15	6.08	3.41	
May		53	226	6	l īī	25	1.65	2.47	
Tune		53 57	245	13	15	13	3.65	3.16	1 .6
July		62	230	7	9	25	1.88	1.65	1.3
August	43	67	227	10	13	1 19	2.71	2.24	
September	43 43	54	216	7	12	26	1.95	2.68	1.1
October	. 43	46	209	16	14	51	4.36	3.53	121
November	43	66	200	16	17	24	4.50	3.29	1.4
December	43	77	185	9	13	28	2.47	1.88	1.7

¹ Use of gasoline discontinued. Poor grade had been in use since January. Many experiments to find a suitable substitute for gasoline were made during part of April.

THE DISPENSARY ATTENDANCE BEFORE THE SURVEY.

Figure IV gives the dispensary attendance for Groups Y, F, and D from August, 1920, to December 31, 1921. Records prior to August, 1920, were not available. One of the purposes of this graph is to show the effect, if any, of the poor grade of gasoline said to have been in use since about January 1, 1921, on the rate of dispensary attendance of the exposed group, as compared with a control or nonexposed group of workers, other conditions being identical.

It will be seen that the average annual admission rate per employee of dispensary attendance of the workers for the time here recorded while gasoline was in use, August, 1920, to March, 1921, inclusive, was as follows: Over six visits in Group Y, the exposed group; over four visits in Group F, the adjoining group; and only one visit in Group D, the control or nonexposed group on the floor below.

It is therefore evident that the gasoline fumes, together with the complicating factors of the workroom processes, produced this situation.

SELECTION OF SUBSTITUTE FOR GASOLINE.

The perpendicular lines shown in center of Figure IV represent the date of the survey and the week in which the experiments, as described below, were carried out in an effort to find a suitable substitute for gasoline.

When it had been definitely decided that gasoline was the principal health hazard in Section Y, and when the exact manner of use of the gasoline had been ascertained, the investigators immediately began to look for substitutes that would render the same service without producing harmful and obnoxious fumes or injuring the health of the workers. The first three or four days were spent in studying the efficiency of the following compounds: (1) 95 per cent alcohol, (2) ethyl acetate, and (3) carbon tetrachloride. Observations were made as to the rapidity with which these compounds removed the ink and the grease from the belts, as to the odors produced, and as to approval or objection on the part of the workers. Of the three substitutes, the operators selected the 95 per cent alcohol as the most efficient and as having the most pleasant odor. There were objec-

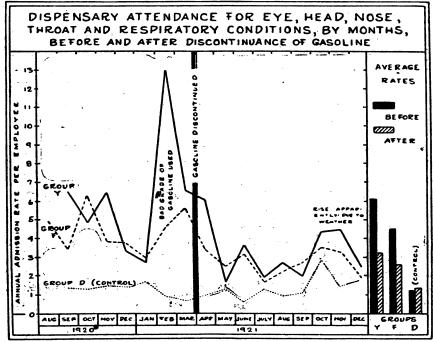


Fig. 4.—Dispensary attendance before and after discontinuance of gasoline.

tions to the use of alcohol, however, in that some of the workmen would be inclined to carry the alcohol home for medicinal or other purposes, and in the matter of expense, alcohol being 80 cents a gallon as compared with 27 cents a gallon for gasoline. Kerosene oil was next tested. As the workers objected to the odor of the kerosene, it was disguised by the addition of an essential oil. After allowing the workers to use the kerosene for three or four days, they were again furnished with the 95 per cent alcohol solution treated with a

¹ Assistant Chemist H. W. Houghton made experiments with various compounds and finally selected the one most suitable for the process.

small amount of phenolphthalein and caustic soda. After the workers had used this alcohol for several days, it was observed that they complained of headache and dizziness. Statements were also made that the alcohol was not as satisfactory as the kerosene, for the gauze used to clean the belts, when moistened with the alcohol, dried out much more quickly than when kerosene was used. In using the kerosene it was not necessary to moisten the gauze before each application. Time was thereby saved by the operator. The use of the alcohol was discontinued.

Efforts were then directed toward disguising the kerosene, in order to overcome the objection of some of the workers to its use. At first the kerosene was colored with Sudan-3 and was perfumed with birch oil. But this combination produced an odor which was unpleasant to the workers. Kerosene colored with alkanet and perfumed with anise oil and vanillin was then tried. This mixture made the room very odorous and could not be used. After this experiment, kerosene colored with alkanet and perfumed with oil of lavender flowers was tried. This mixture was also objectionable because of the odor. Finally, kerosene colored with alkanet and perfumed with a slight amount of anise oil was tried, and proved satisfactory. It was decided that kerosene colored with alkanet and perfumed with 1 ounce of anise oil to 10 gallons would be a good substitute to use in the place of gasoline. The total cost of this preparation should be less than \$2 per 10 gallons.

RESULTS OF THE STUDY AND RECOMMENDATIONS.

The use of gasoline was discontinued, and kerosene, colored with alkanet, plus 1 ounce of anise oil as a deodorant to every 10 gallons of kerosene, was substituted. The results following the adoption and use of kerosene in place of gasoline, as previously described, will be discussed in the next paragraph and are shown in Figure IV.

It will be noticed in Figure IV that immediately following the discontinuance of the use of gasoline, and the period of experimentation leading to the selection of a suitable substitute, there was a decided drop in the rate of dispensary attendance in Groups Y and F.

Comparison of the annual admission rate per employee of dispensary attendance for a period of eight months before the survey and the adoption of a substitute for gasoline, with the period of nine months after the substitution of kerosene, shows that the rate of dispensary attendance dropped approximately 48 per cent in Group Y, and approximately 42 per cent in Group F, whereas in the control group, Group D, there was a slight rise, which is accounted for. The rise in the rate of dispensary attendance in Groups Y, F, and D during the month of October, as shown in Figure IV, is attributed to a common cause, the weather conditions which existed in the city at

that time, since this rise in dispensary attendance was similar in all groups. This increase in dispensary attendance was checked with dispensary records in several other dispensaries in the same city, all of which show an increase in conditions attributable to coryza, affection of the tonsils, and inflammation of the throat, or, as commonly called, "bad colds" and light attacks of "la grippe."

The difference between the rate of dispensary attendance in Groups Y and F, as compared with Group D, after gasoline was discontinued, as shown in Figure IV, can be explained, to a certain extent, by the noises from the machines; by a certain amount of odor from the ink, the oil, and the grease used on the machines; by a lack of ventilation in the workroom; and by a habit of visiting the dispensary, acquired previous to this investigation. If certain improvements in the room conditions, and other suggestions embodied in recommendations submitted immediately after the survey, had been carried out, the annual admission rate of Groups Y and F would probably have been near that of Group D.

THE RELATION OF PRODUCTION TO DISPENSARY ATTENDANCE.

The daily average of production by weeks is computed by tabulating from day to day the output of each operator or assistant operator working on a machine, the record being the number of coupons stamped by each machine, and, at the end of the week, totaling the number of coupons stamped by each machine and dividing the total by the number of work days. This is the daily average for the week for each machine. The weekly averages for each of the 10 machines are then added and divided by 10, which gives what is known as the average daily output for that week (see Table II). The 10 machines are in almost constant operation, and when the statement is made that the average production for a certain week represented, let us say, 30,000, we mean that this is the average for each of the 10 machines per day for that week, the total output per day by the 10 machines being considered as 300,000 coupons, which was the lowest weekly day-average for any week.

It is by these records that the management is able to keep check on the production of the operators and their assistants and thereby make promotions and increase compensations.

After having tabulated the data which show such a reduction in the rate of dispensary attendance following the discontinuance of the use of gasoline, it was decided to ascertain the effect of the removal of gasoline fumes on the production of the workers.

It will be noted in Table II that the production promptly made a remarkable gain for the 10 stamping machines, increasing from a weekly average of about 47,200 coupons during the week of March

26, 1921, to a weekly average of about 68,000 coupons during the week ending April 16. This is an increase of about 44 per cent in the production. However, this remarkable increase was not maintained and it may have been largely psychological, or at least partly so. The average increase of 9 per cent for the entire 8-month period, including the great depression in June and the slight depression about the last of August, would probably be nearer the correct The drop in output from about May 21, 1921, until July 2, 1921, can be partly accounted for by the fact that at this time the majority of the skilled workers with a number of their skilled assistants were on annual leave, and in their places were individuals temporarily transferred from their usual work to the stamping machines. Also, about the middle of June and again in August. a cheap grade of kerosene was supplied to the workers. This kerosene caused a great deal of dissatisfaction and complaint among the workers, as it produced fumes which resulted in headaches and other complaints and produced a dermatitis upon the fingers of the workers. A sample of the oil obtained at that time was found to contain about 25 per cent of a heavy paraffin oil and to give a positive test for sulphuric acid. The conditions described above arose whenever the kerosene was not of high grade. If kerosene is not pure and contains any adulterant of sulphuric acid, as it did in this case, it can not be colorized with alkanet, as the sulphuric acid prevents its colorization. It will be noted that during the periods of the two drops or depressions (see Table II), there was a rise in the dispensary attendance (see Figure IV). It is believed that the impure kerosene influenced both the production and dispensary attendance.

The production from week to week in Group Y, of course, varies (see Table II); but this variation can be accounted for in almost every case by the factors previously enumerated in the section headed "Factors Influencing the Output." Variation in production was necessarily investigated, and it was found that the best operators would occasionally vary as much as 50 per cent per day in their output. This produced a marked weekly variation in the production.

It can then reasonably be stated that the substitution of pure kerosene, colored with alkanet and deodorized with anise oil, for gasoline of a more or less impure nature in the work carried on in Group Y resulted in a decrease in the annual admission rate per employee of dispensary attendance from a maximum in February of 13 visits per annum, or from an average rate of over 6 visits per annum over an 8-month period, to a constant average of a little over 3 visits per annum in the 9-month period following the adoption of the use of kerosene. The production increased from an average of 50,834 coupons for the short period before the survey to an average of 55,402 for the 8 months following the survey, an increase during the 8-month period of 9 per cent.

SYMPTOMS PRODUCED BY GASOLINE FUMES.

The symptoms, as given by Kober and Hanson,¹ Oliver,² Rambousek,³ Thompson,⁴ and Alice Hamilton,⁵ produced by low-boiling distillates of petroleum—gasoline, naphtha, and benzine—that would likely be found in individuals who are at work and suffering from what is called mild chronic cases of gasoline poisoning, are—

- 1. Dizziness.
- 2. Irritation of the throat.
- 3. Cough.
- 4. Headache.
- 5. Vertigo.
- 6. Drowsiness.
- 7. Loss of appetite.
- 8. Distaste for food.
- 9. Constipation.
- 10. Pain in the stomach.
- 11. Nausea.

- 12. Vomiting.
- 13. Stupidity and listlessness.
- 14. Loss of strength.
- 15. Insomnia.
- 16. Loss of weight.
- 17. Paleness, or loss of color.
- 18. Aching eyes.
- 19. Conjunctivitis.
- 20. Muscular twitching and impairment.
- 21. Exhaustion.

Petroleum distillates, however, produce an acute condition, the symptoms of which are usually given as "headache, nausea, stupid feeling, heaviness or sleepiness, roaring in the ears, inclination to cough, feeling of irritation and constriction in the throat, trembling of the hands and arms, sensation of crawling over the skin, excitement or irritability. Girls are said to grow talkative and foolish and laugh a great deal; men are said to be unreasonable and easily provoked to anger. These symptoms may be felt most intensely during the first hours of the day, but in other cases they come on when the person leaves work and goes out into the open air." The workpeople call an acute attack of such poisoning a "jag."

The acute cases, as here described, seldom occur; but at times they do occur, with the patient passing on to a comatose condition, with cold skin, pale and pulseless, and sometimes resulting in death.

The chronic form is a continuation of the conditions listed above, which sometimes go to the extent of extensive impairment of the health of the individual, owing to changes in the nerve or muscular systems and sometimes alteration of the blood.

RESULTS OF PHYSICAL EXAMINATIONS.

In making the physical examinations of the 22 employees working directly on the stamping machines, the following symptoms were found:

Diseases of Occupation and Vocational Hygiene (1916), p. 137.

Diseases of Occupation, p. 83.

Industrial Poisoning, p. 61.

Diseases of Occupation, p. 333.

Industrial Poisons used in the Rubber Industry. Bulletin No. 179, U. S. Department of Labor, p. 22

^{&#}x27;Idem, pp. 22,23

Symptoms.	Male.	Female.	Symptoms.	Male.	Female.
Icadache	4	. 9	Insomnia	0	. 9
arying headaches.		5	of the skin of left arm and		l
)rowsiness	š	8	fingers	0	1
Sternoon drowsiness	` 2	3	Tingling or crawling sensation		
Dizziness	3	5	of skin on right hand and fore-		l
Jeaviness in head	1.	8	arm.	0	
Oull aching pain in cyes	2	6	Complaint of extreme muscular	_	· ·
rritated eyes (burning, smart- ing, or gritty feeling)	_		weakness	0	·
ing, or gritty feeling)	2	10	Extreme tiredness in the morn-	:3	
Excessive lachrymation (wa-			ing.	.3	!
tery eyes)	1 0	10	Complaint of gradual loss of use of left ferearm, wrist, and		
Biurred Vision	Ö	1 1	hand	0	1
Puffed cyclids		1 1	Exhaustion or "all-in" condi-	U	ı
light conjunctivitis, both eyes.	i	1 5	tion by mid-afternoon	o o	1
impaired taste		l î	Overtiredness at quitting time	ŏ	1.
Continued hoarseness	Ιŏ	l i	Occasional attack of colic	Ŏ	1
Sore and inflamed throat	Ŏ	• 4	Nausea (in two cases occurred	7 -	1
Constant irritation of throat	i .		daily, other cases at various		1
(tickling or itching)	0	2	times)	2	1 .
Constant dryness of throat	0	4	Loss of appetite	1	1
Extreme nervousness		3	Constipation	0	
Feeling of worry	0	3	Loss of weight	. 0	1
Easily angered	0	5	Frequent urination, condition	•	1
Often easily excited	. 0	1 2	lasting from a few days to	2	1
Complaint of the work being	2	2	four months	2	1
nerve racking	2	Z	ii	1	1

¹ Lack of sleep no doubt the cause.

CONCLUSIONS.

1. The gasoline fumes liberated in the workroom studied had produced cases of mild chronic gasoline poisoning.

2. In workrooms where the ventilation is not adequate, the liberation of gasoline fumes from open containers or from processes will, sooner or later, depending upon the amount and the concentration of the fumes, produce cases of acute, mild chronic, or chronic gasoline poisoning.

3. The liberation of gasoline fumes above an undetermined concentration, in an improperly ventilated workroom, will result in increased dispensary attendance and absenteeism among the workers exposed.

4. Increased production and a lower rate of dispensary attendance were obtained by the removal of the gasoline fumes.

VENEREAL DISEASE SOCIAL SERVICE IN PLAINFIELD, N. J.

By A. J. Casselman, Acting Assistant Surgeon, United States Public Health Service, Consultant, Bureau of Venereal Disease Control, New Jersey State Department of Health.

The New Jersey law places upon the local boards of health in the State the duty of investigating cases of venereal disease and of ascertaining all sources of infection and all exposures. It is believed that the steps which led the Board of Health of Plainfield, N. J., to undertake this duty placed upon it by law and to appoint a venereal-disease social worker, and the methods which this worker employs

and the results already achieved, may be of interest to persons engaged in venereal-disease control work and to others.

Plainfield is primarily a home of commuters in a metropolitan district. It has many wealthy residents and, therefore, a large servant population. A group of industries, situated on either side of the city for many miles along the Central Railroad of New Jersey, employ a large number of factory workers. The population of Plainfield is 27,000, and there are perhaps as many more persons living in near-by but smaller communities who are dependent upon the Plainfield venereal disease clinic for free treatment.

The city has an efficient and progressive health board, which receives adequate financial support and employs a full-time health officer and staff of seven assistants. The city has a modern, wellequipped hospital, which houses and partially supports the public venereal-disease clinic. This clinic was one of the first to be established in the State and was supported entirely by the hospital before municipal, State, and Federal aid was given. The physicians conducting the clinic-two men and one woman-are all efficient and progressive and interested in the success of the clinic. The hospital formerly supplied the part-time service of its social worker, and still provides nursing service, medical assistance from its internes, and modern laboratory facilities (there is a paid full-time bacteriologist in charge of the laboratory). It is evident that these conditions were very favorable to the development of an efficient clinic to serve as the foundation for an effective antivenereal-disease campaign. But the physicians in charge of the clinic, and the city and State health authorities were not satisfied with the results achieved; for of the 550 patients who have attended since the clinic first received State and Federal aid, 266, or 48 per cent of the total attendance. became delinquent before treatment was completed. Only a small proportion of the persons named as the source of infection or as having been exposed to the diseases had ever been induced to submit to examination and treatment, if found infected.

This large percentage of delinquents obviously was not due to the failure of any of the units in the program. Medical attention was the best; the hospital social service worker devoted all of the time which she could spare from her other duties to the follow-up of delinquent cases from the clinic; ample clinic hours were provided to encourage attendance; and the local board of health, with the aid of the State department of health, had carried on a number of educational campaigns, which included talks on the subject of venereal disease given to the employees in the factories, newspaper advertisements calling attention to the campaign and to the clinic, and social hygiene lectures in the schools, in the churches, and before as many general groups as could be reached. Yet there was no evidence that

any effective control of disease was being accomplished, or that those persons who were spreading disease to others had been reached. The percentage of delinquents among the persons who had been induced to begin treatment pointed to the necessity of additional effort.

The Plainfield Board of Health called upon the State department of health to supply a social worker from the bureau of venereal disease control to demonstrate to the city the need for and the value of medical social service as an adjunct to the health department and the venereal-disease clinic staff. The Plainfield Board of Health pointed out to the municipal authorities the fact that the venereal-disease program was not complete, and that little progress could be made if only those persons who know themselves to be infected with gonorrhea or syphilis and who seek medical treatment are treated either by private practitioners or at the public clinic. It was pointed out that a considerable proportion of all venereally diseased persons are not aware of their infection, and that many more, realizing that they may be infected, refuse treatment. Such cases are the ones which continue to spread the disease; and, without an investigator to discover these unknown diseased persons and to persuade them to take adequate treatment, venereal-disease control would be impossible.

The board explained the fact that while the private practitioner may induce some of his patients to bring to him for examination the immediate family of the patient and perhaps others whose actions the patient can control, not every practitioner can or will give the time needed to perform this unpaid public-health work. In a similar manner the physicians in charge of the public clinic may be able to induce some of the clinic patients to do the same thing; but, again, the action of the patient is voluntary; actual experience in the Plainfield clinic demonstrated that this persuasion is not enough.

Finally, the board of health made it evident that the investigation of cases of venereal disease is a public-health activity and is so defined by the law; that the physician has no legal duty to perform other than to report all cases to the State department of health and all delinquent cases to the local board; and that the hospital housing the clinic has no duty or authority other than that placed upon the private physician. All of the authority granted by law and all of the duties imposed by it devolve upon the local health board.

With the understanding that the board of health would continue venereal disease social service in the clinic if a demonstration proved its value, the State department of health conducted a three months' demonstration from November, 1921, through January, 1922. The field agent assigned to this demonstration was made temporarily an officer of the Plainfield Board of Health; she attended all of the clinic hours and kept the records for the clinicians. At the completion of

the demonstration, the board of health presented a report to the common council, and funds were provided sufficient not only to pay the salary of the social worker but to support the clinic and to pay an honorarium to the attending physicians:

The Social Service Program in Plainfield.

The nurse employed by the board of health as its social worker reports to the health officer for a weekly conference, but during the remainder of the week she works in connection with the hospital. Her three principal duties are—

- (1) To take and record a brief social history of all the patients under treatment at the public clinic and all those reported as delinquent by private practitioners; in each case to determine, if possible, the source of infection and to find all persons exposed after the case has become infectious.
- (2) To persuade all patients to continue treatment until cured, if cure should be possible, or at least until the danger of infection has passed.
- (3). To discover foci of infection through sources other than those of cases under treatment at the public clinic.

I. THE HISTORY OF KNOWN CASES.

The term "known cases" includes all persons under treatment at the public clinic, all persons who have stopped treatment at the clinic without permission and who are still within the jurisdiction of the local department of health, and all cases reported as delinquent by private practitioners.¹

In order to get the history of the clinic patients, the social worker must attend all clinic hours, not only that she may know the patients but that the patients may learn to know who she is and have confidence in her. In the Plainfield clinic, as in others of the smaller clinics, the social worker can keep all of the clinic records, both social and medical. She must have access to these records; and by keeping the files she can assist materially in conducting the clinic, thereby assuming the share in the maintenance of it which should be borne by the local board of health. The social worker finds that, as a member of the staff of the clinic, she can ascertain the facts which she must have without arousing the suspicion or animosity of the patient.

¹ Ch. 253, P. L., 1918, sec. 6, provides: "* * * If a person in the infectious stage of a venereal disease shall fail to report to said physician for treatment by the physician when directed so to do, said physician shall report such failure on the part of said person to the local board of health, and such board or its health officer may thereupon require said person to be examined as provided for in section 1 of this act, and if, upon examination, said person is found to be suffering from a venereal disease in its infectious stage and does not present evidence to show that he is being regularly treated by a reputable physician for such disease, he shall be isolated, as described in section 3 of this act."

Persons exposed by the known cases include, of course, all persons with whom the patient may have had sexual intercourse and the immediate family of the patient as well. The social worker must determine for each case the best method by which the family of the patient shall be induced to seek a medical examination—whether the case can be discussed frankly or whether the relatives must be induced to submit to examination without a definite statement of the reasons for the examination will depend entirely upon the mental, moral, and emotional conditions of the individual. In this work the medical case worker has the greatest opportunity to display her initiative and tact.

Between the visits of the patient to the clinic she can make any investigations necessary to corroborate such points in the information given as she believes need substantiation. The social worker must determine the relative importance of the source of infection and the persons exposed; in cases of chronic syphilis of long standing, the source of infection may be relatively unimportant; more importance should be attached to the persons who may have been exposed during the period in which the patient was infectious and to the immediate family of the patient as well. In cases of acute gonorrhea the source of infection is of great importance, for the presence of the acute case suggests the existence of other persons who likewise may have been exposed to this infection. The social worker must decide in each case how best to obtain the history and the facts which she needs. It is obvious that the method by which an illiterate laborer would be questioned would vary from the method by which information could be obtained from an intelligent but perhaps wayward girl.

II. CONTINUANCE OF TREATMENT.

Experience at the Plainfield clinic demonstrated the fact that in spite of the instructions given by the physicians to the patients, and in spite of printed information prepared by the State department of health, and distributed by the clinicians to the patients, many persons refuse to be impressed with the necessity for adequate treatment for either gonorrhea or syphilis. One of the most obvious duties of the social worker is to insure the return of delinquents for treatment until a probable cure has been effected or until there is no further danger of the patients becoming again infectious.

The Plainfield Board of Health is fortunate in having obtained a social worker with an adequate medical background, so that she can explain to the patients the necessity for continuing treatment for long periods of time, the nature of the treatment to be employed, and the probable course of the disease. She is of great assistance to

the clinicians in this educational work and relieves them of a burden which consumes too much of their limited time in the clinic.

In educating the patient in the nature of his disease and the treatment which he must undergo, the social worker refers him to particular statements in each of several pamphlets,¹ on the assumption that the reference to a particular statement will induce the patient to read the entire pamphlet. Thus, in discussing the nature of venereal disease, particular statements in "Man Power" or "On Guard" are used as a reference. "Information about Gonorrhea and Syphilis" is used when the necessity for adequate treatment is being urged. If the patient is interested in the public health aspect of the work, he is given a copy of Irwin's "Fighting an old enemy." Parents may be assured of the value of proper home influence and sex education for their children by placing a copy of "Sex Education" in their hands. Persons who desire to marry are given a copy of the pamphlet, "The Right to Marry."

The social worker finds it more difficult to deal with illiterate patients and must give more time to each individual. A brief leaflet of information, with only the essential facts written in easily understood language, is given to this class of patients. This leaflet and illustrated wall charts form the only means of abridging the educational work which the social worker must undertake.

After the treatment has been continued sufficiently long to alleviate any distressing or obvious symptoms, many patients become delinquent in spite of all educational efforts; and, since relapses are so common in persons inadequately treated, the return of these delinguent cases is perhaps the most important public health problem. The social worker in Plainfield notifies the delinquent patient by letter that he must return to the clinic for treatment. Of course a personal visit is more effective than a letter; but experience has shown that the letter is sufficient in most cases to bring back the patient for treatment, or it will produce information explaining the reasons for the delinquency. If the first letter is not acknowledged within a week, a second letter is sent before a visit is made to the patient. When a reasonable time has elapsed after the delivery of the second letter and no reply has been received, the social worker visits the patient at his home to learn the reason for his delinquency and to persuade him to return for treatment if he has not made other arrangements.

This work is of the utmost importance, for failure to respond to letters is an indication of the person's mental or moral condition; either he is too ignorant or lazy to care about his own condition, and, if this be the case, he would care nothing about the danger of

¹ Some of these pamphlets are issued by the United States Public Health Service and others by the New Jersey State Department of Health. They are supplied to the clinic without charge by the State department of health.

infecting others. Such persons frequently change their addresses. and, although the follow-up entails a considerable effort, the social worker finds it worth while to give all the time she can to such cases. If a single interview fails to return the patient for treatment, she does not waste more time but turns the case over to the health officer, who is empowered by law to isolate the delinquent patient until he agrees to submit to examination, and to treatment should the examination prove the necessity for it.1

III. THE DISCOVERY OF UNKNOWN FOCI OF INFECTION.

Besides the persons reported as the source of infection or as having been exposed to infection by the known clinic patients and delinquents reported by private practitioners, there are many other cases which the social worker may discover if she can devote the time to outside investigation. In Plainfield it has been found that the records of deaths and stillbirths reveal many foci of infection which would otherwise have remained undiscovered. The social worker finds that the advice of the clinic physicians is essential in determining which of the records of deaths and stillbirths may lead to the discovery of syphilitic or gonorrheal infections, and before attempting any investigation she calls upon the physician who made the report, obtains his permission to continue the investigation, and enlists his cooperation.

The social worker in Plainfield keeps in touch with the local judge and police court and has enlisted their support in determining the infectiousness of persons arrested on charges involving sex offenses. It has been found that in practice it is necessary only for the judge to ask the person charged with a sex offense to submit to medical examination. Such a request coming before the case is tried is almost sure to be complied with, and persons found infected can be paroled in custody of the health officer if their offenses do not warrant incarceration. The school truant officer also refers suspected cases to the social worker, and when the presence of the social worker was made known to the physicians practicing in Plainfield they began to refer an increasing number of cases to her for investigation. These are among the more important means by which the social worker is beginning to gather in all of the foci of infection.

^{1 &}quot;Any person who refuses to submit to the examination provided for in section 1 of this act, or who refuses to supply or permit to be taken the specimens provided for in said section, or who upon examination is found to be suffering from a venereal disease in its infectious stage, and who by reason of his habits, occupation, or for any other reason, is likely to spread the disease to others, may, in the discretion of said board of health or health officer, be isolated either in a hospital or in his own home and such isolation continued until such person is determined by suitable examination to be no longer infectious. In establishing isolation said board or officer shall define the place and the limits of the area within which said person is to be isolated, and no person other than the attending physician or nurse shall enter or leave the area of isolation without the permission of said board or health officer."—Sec. 3, ch. 253, P. L., 1918.

The Limitations of a Venereal Disease Social Worker.

Plainfield is fortunate in having appointed a social worker who is constantly on the alert to guard herself from assuming unnecessary work. Her duty is solely that of controlling venereal disease, and every activity is measured from that standpoint. The question is always, "Will this effort help to control venereal disease?" There is a charity organization society and a visiting nurse association, both of which work in close cooperation with the department of health in its venereal disease control work. When the investigation of a case reveals the presence of antisocial factors, which have nothing to do with venereal disease control, the case is referred to these agencies for The board of health reciprocates by taking from these organizations the burden of disposing of the investigation and treatment of venereal disease cases coming under their care. The social worker has familiarized herself with all of the State agencies available for caring for physical and mental deficients and, as the need for this help arises, the patient is referred without loss of time to the proper agency.

Perhaps a greater danger which the social worker in Plainfield avoids is that of interfering in the medical treatment of the case. The social worker, being a registered nurse, is familiar with medical treatment, but in no case does she interfere in the province of the clinician, even though conditions appear which she may believe to indicate neglect. The cordial relation with the physicians which she has developed is one of the most hopeful signs for the success of the work.

The Results of the Work.

Since the appointment of a social worker by the Plainfield Board of Health, the new admissions to the clinic have risen from a monthly average of 13 to that of 23, and the number of delinquents has been reduced to a minimum. The increase in the attendance has been caused not by any sporadic and voluntary attendance of new cases. for the educational campaigns conducted by the department of health brought in all cases of this character which could be induced to come. The increase has been brought about by the attendance of the relatives of and the persons exposed by the known cases, which would probably not have been reached without a social worker. This is a hopeful sign and an indication that Plainfield has gone a long way toward solving the problem of venereal disease control. It has a modern efficient public clinic for the treatment of indigent cases; it has a body of practicing physicians interested in the treatment of venereal diseases; and it has an efficient, adequately supported health department and a trained social worker.

VACCINATION IN THE PHILIPPINES.

The following extracts from correspondence, printed in a recent issue of The Boston Medical and Surgical Journal, are of interest in connection with the effectiveness of vaccination in the prevention of smallpox and as a refutation of attacks sometimes made upon the procedure.

A LETTER FROM MAJ. GEN. LEONARD WOOD, M. D.

MANILA, May 9, 1922.

MR. EDITOR: Your letter of March 21 received on-April 26.

I am inclosing copies of two letters which I think will prove interesting to the readers of The Boston Medical and Surgical Journal, and hope that both the letter and its answer may be given wide publicity, as it will, perhaps, tend to check the unthinking and dangerous attacks which are made upon vaccination from time to time.

Wherever vaccination has been carried out carefully in the Philippine Islands, smallpox has practically disappeared. Wherever it has been neglected or inefficiently done, we have had frightful loss of life. The people who are familiar with the situation are keenly appreciative of the benefits of vaccination.

The general health situation is complex and difficult. The Philippines are greatly in need of doctors, nurses, and well-trained sanitary inspectors. Efforts are being made to encourage the study of medicine and surgery and to greatly increase the number of nurses and sanitary inspectors. With approximately 11,000,000 people, we have less than 1,100 trained nurses, about 1,200 physicians and surgeons, and altogether too few well-trained sanitary inspectors. We need at least three times the number of nurses we now have and a very great increase in the number of well-educated medical men. Arrangements are being made for a brief intensive course of training for sanitary inspectors.

A medical survey of the islands is being made under the direction of the Rockefeller Foundation, and steps are being taken to give widespread instruction to the people in food values and to correct the tendency to use too much polished rice, to which is traceable directly 50 per cent of the heavy annual infant death rate from infantile beriberi. The present infantile death rate is very heavy; about one-third of all children born die in the first year.

We are also reorganizing the great leper colony at Culion of over 5,000 lepers, so that better and more extensive treatment of the lepers may be possible and the results made available for the medical profession everywhere.

¹ Vol. 183, No. 25, June 22, 1922, pp. 865-866.

There is a growing interest among the people in sanitary matters, and no efforts are being spared to build up an appreciation of the value of preventive medicine and sanitation.

There is an excellent field for the medical missionary and the small, well equipped and maintained hospital in the Philippines. The hospitals which have been established by the various churches and missionary organizations are all much appreciated and are doing good work and have been of great value in supplementing the vigorous efforts of the Government. They meet, however, only in part the demand of the situation. Arrangements for the better care and treatment of the insane are also under consideration. The institutions at present in use are largely lacking in the facilities of proper treatment. Much was done while William Cameron Forbes was Governor General to improve the water supply through the provision of many artesian wells, but an adequate supply of pure water is still one of the great problems.

The Filipinos are naturally a healthy people and their houses so built that they have ample ventilation; but there is, nevertheless, a good deal of tuberculosis. We have also a difficult problem to deal with in controlling malaria.

I have but indicated some of the medical and sanitary problems, but I am sure I have said enough to indicate that there is plenty to do for the dietitian, the sanitarian, and the medical profession generally.

Very sincerely yours,

LEONARD WOOD.

THE AMERICAN HUMANE ASSOCIATION.

ALBANY, N. Y., March 22, 1922.

Maj. Gen. LEONARD WOOD,

Governor General Philippine Islands, Manila, P. I.

DEAR GENERAL WOOD: * * * A correspondent in Tampa, Fla., has just sent me a clipping which discusses the matter of smallpox vaccination in the Philippines. It states:

In 1918 the Philippine Health Service shot 3,286,376 slugs of pus into that number of Filipinos and reaped a harvest of 47,369 cases of smallpox with 10,447 deaths.

In 1919 they improved the service and delivered 7,670,252 pus puncheries into their brown brethren and reaped a harvest of 65,180 cases of smallpox with 44,408 deaths.

I have no means of determining the truth of such a statement. If you can put me in the way of getting definite and reliable facts in regard to the conditions referred to, I shall be very glad to have the information.

Hoping that you are well and realizing that you will do everything to make good for our Filipino brethren, I am

Faithfully your friend,

W. O. STILLMAN, President.

P. S.—Does the above mean that the vaccination was a failure? 1 am a physician.

S.

OFFICE OF THE GOVERNOR GENERAL OF THE PHILIPPINE ISLANDS.

Manila, April 29, 1922.

DEAR DR. STILLMAN: Your letter of March 22, quoting statement from a correspondent in Florida, which would seem to throw doubt upon the efficacy of vaccination, has just been received. The real facts are diametrically opposite; instead of there being any doubt as to the value of vaccination against smallpox it has been doubly confirmed.

According to the reports of the Philippine Health Service, 1918, there have been even a larger number of deaths reported than quoted by your correspondent. When the records are analyzed they show that something like 90 per cent of the deaths occurred in children, most of whom were born since 1913. The records show that vaccination has been steadily continued since 1913, but on investigation it was found that, owing to the inefficient inspection, vaccination consisted mostly in destroying the vaccine and submitting reports to the main office that it had been applied. In brief, a huge unvaccinated population had accumulated in the Philippines; it only required a spark to set it into conflagration, and in a short time a smallpox epidemic began among these unvaccinated children which assumed huge proportions and eventually gained such virulence that it affected persons who under ordinary conditions would have been The figures of the city of Manila bear out this statement in a striking manner. Among 989 deaths that were recorded, all but 100 occurred in children under 10 years of age. Again, of 1,826 cases received at the Manila Infectious Disease Hospital, 813 had never been vaccinated; and of these 680 died; 336 had been vaccinated with negative results; of these 249 died. Of the total 1,826 cases received at the hospital only 176 had evidence of vaccination, many of which were undoubtedly performed many years prior to the attack of the Among this number there were 60 deaths. During 1919 more effective vaccination was begun, and there was such a decline in the smallpox epidemic that by 1920 there were only 5 cases in Manila, and none in 1921.

From the accompanying table it will be seen that after effective vaccination had been established in the city of Manila there were no

deaths for seven years. It is also interesting to observe that before the days of systematic vaccination in the Philippine Islands there were approximately 40,000 deaths per year from smallpox. As effectual vaccination was carried out the disease disappeared province by province.

It is apparent, therefore, that the foregoing information makes concrete proof of the value and desirability of vaccination when it is effectually applied. * * *

Yours very sincerely,

LEONARD WOOD.

Dr. WILLIAM O. STILLMAN,

President American Humane Association, Albany, N. Y.

Deaths caused by smallpox in the city of Manila.

[Transients and residents included.]

	Age group.											•	
Year.	30 days.	30 days to 1 year.	1–2 years.	3-4 years.	5–9 years.	10-14 years.	15–19 years.	20-29 years.	30–39 years.	40–49 years.	50 years and over.	Un- known.	Total
904		3	10		1		3	10		1		1	2
905 906		2	1				1 2						
907 908 909		16 4	58 11		20	3	9 2	9	5 2	i	1		12
910 911													1
912 913													
914 915				ļ									1
916 917		i	····i							1			
918	3 2	193 10	193 6	336 13	148 9	23	40 4	44 7	5 3	2	2		9
)20)21		1	3					1					

DEATH RATES IN A GROUP OF INSURED PERSONS.

COMPARISON OF DEATH RATES FOR PRINCIPAL CAUSES, JUNE AND JULY, 1922.

The accompanying table is taken from the Statistical Bulletin of the Metropolitan Life Insurance Co. for August, 1922, and presents the mortality experience of the industrial department of the company for June and July, 1922, and July and year, 1921. The figures are based on a strength of approximately 14,000,000 insured persons.

It is stated that the death rate for July, 1922 (7.6 per 1,000), equals that for August, 1919, the lowest rate ever recorded for this group of persons. This represents a drop of 16.3 per cent from the rate for June, 1922, and of 4 per cent from that for July, 1921. It is stated that despite the influenza flurry in the early part of this year, the cumulative death rate is only 3 per cent in excess of that for the first seven months of 1921.

Death rates (annual basis) for principal causes per 100,000 lives exposed, June and July, 1922, and July and year, 1921.

[Industrial department, Metropolitan Life Insurance Co.]

	Death r	ste per 100,	000 lives ex	rposed.
Cause of death.	July, 1922.	June, 1922.	July, 1921.	Year 1921.
Total, all causes	756. 9	904.7	788.3	870.6
Typhoid fever	6.8	5.2	7.4	6.7
Measles		7.6	3.0	3. 2
Scarlet fever	2.3	2.4	4.7	7.0
Whooping cough		2.1	3.6	3.9
Diphtheria		11.1	13.3	23.8
Influenza	3.9	10.1	2.6	8.7
Tuberculosis (all forms)	105. 4	133.7	109. 0	117. 4
Tuberculosis of respiratory system		119.5	97.4	105, 6
Cancer Cerebral hemorrhage	64.1	72.5	69.8	71.7
Cerebral hemorrhage	49.0	62.8	52.4	62.1
Organic diseases of heart	100. 0	126.9	101.8	117.4
Pneumonia (all forms)	29.3	52.1	28.9	67.8
Other respiratory diseases	10.7	11.4	9.0	14.1
Diarrhea and enteritis. Bright's disease (chronic nephritis) Puerperal state	14.1	11.9	21.3	14.2
Bright's disease (chronic nephritis)	59.9	73.4	59.9	68.0
Puerperal state	15.2	20.6	16.8	19.8
Suicides	7.0	8.6	7.0	7.6
Homicides	5.6	5.7	6.4	6.7
Other external causes (excluding suicides and homicides)	68.8	63.3	77.2	57.6
Traumatism by automobile		13.7	10.7	12.2
All other causes	199.1	223.3	194.5	192, 9

FIFTY-FIRST ANNUAL MEETING OF THE AMERICAN PUBLIC HEALTH ASSOCIATION.

To Be Held at Cleveland, Ohio, October 16-19, 1922.

Announcement has been made that the fifty-first annual meeting of the American Public Health Association will be held at Cleveland, Ohio, October 16–19, 1922.

The following sections will conduct programs: Public health administration, laboratory, vital statistics, sanitary engineering, industrial hygiene, food and drugs, and child hygiene. There will also be special programs on public health publicity and education, and public health nursing.

An interesting part of the general sessions of the program will consist of the presentation of a summary and conclusions from a survey of 85 city health departments, conducted by a committee under the chairmanship of Prof. C.-E. A. Winslow. Another important feature will be a symposium on the subject, "How can we safeguard public health from political interference?"

Reduced railroad rates have been granted to members of the association.

Further information may be obtained from the secretary of the association, 370 Seventh Avenue, New York City.

DEATHS DURING WEEK ENDED SEPTEMBER 9, 1922.

Summary of information received by telegraph from industrial insurance companies for week ended September 9, 1922, and corresponding week 1921. (From the Weekly Health Index, September 13, 1922, issued by the Bureau of the Census, Department of Commerce.)

Policies in force	Week ended Sept. 9, 1922. 49, 933, 345	Corresponding week 1921. 47, 554, 690
Number of death claims.		6, 710
Death claims per 1,000 policies in force, annual rate	7. 0	7.4

Deaths from all causes in certain large cities of the United States during the week ended September 9, 1922, infant mortality, annual death rate, and comparison with corresponding week of 1921. (From the Weekly Health Index, September 13, 1922, issued by the Bureau of the Census, Department of Commerce.)

		Week Sept. 9		Annual death rate per	Death 1	Infant mor- tality	
City.	Estimated population July 1, 1922.	Total deaths.	Death rate.1	1,000, corre- sponding week 1921.	Week ended Sept. 9, 1922.	Corresponding week 1921.	rate, week ended Sept. 1 1922.2
Total	27, 860, 666	5, 571	10. 4	10.7	884	930	
krcn. Ohio	3 208, 435	24	6.0	9.3	11	21	11
krcn, Ohio Ibany, N. Y tlanta, Ga altimore, Md	3 208, 435 116, 223 220, 047 762, 222	33	14.8	14.5	.3	2	•
tianta, Ga	782 222	66 175	15.6 12.0	16. 1 12. 6	11 35	3 28	
irmingham, Ala	191,017	69	18.8	15.7	9	l îî	
oston, Mass.	764, 017	166	11.3	11.1	33	26	
ridgeport, Conn	* 143, 555	21	7.6	9.0	6	12	1 7
uffalo, N. Y	528, 163	138	13.6	15.6	35	36.	13
ambridge, mass	110,944	18 38	8. 5 16. 3	11.3	6	6 5	
ırmıngnam, Aia oston, Mass. ridgeport, Conn. ulflalo, N. Y. ambridge, Mass. amden, N. J. hicago, Ill. incinnati, Ohio. leveland, Ohio olumbus, Ohio allas, Tex	110, 944 121, 915 2, 833, 288	549	10.3	8.7 10.2	92	108	١ '
incinnati, Ohio.	404, 865	98	12.6	13.6	15	13	10
leveland, Ohio	404, 865 854, 003 253, 455 171, 974	150	9.2	8.8	32	24	1 - 1
elumbus, Ohio	253, 455	64	13.2	11.9	9	8	1
		41 33	12.4 10.6	9. 1 6. 6	3	5 2	
ayton, Ohioenver, Colo	161, 824 267, 591	56	10.0	11.9	111	3	+
etroit. Mich.	993,678	161	8.4	9.6	31	48	
all River, Mass	120, 790	36 22	15.5	14 7	11	ii	1
ort Worth, Tex	114,717	22	10.0		4		
rand Rapids, Mich	143, 572	22	8.0	7.8	3	3	1
louston, Tex	150,087	29 82	10.1 12.8	12.3 11.4	10	13	
prov City N T	150, 087 333, 257 305, 911	69	11.8	13.1	13	18	İ '
ansas City, Kans	113, 801	28	12.8	12 0	2	1 2	1
ansas City, Mo.	343, 988	86	13.0	11.9	12	2 7	1
os Angeles, Calif	634, 846	139	11.4	12 4	15	15	
ouisville, Ky	236, 877	64	14.1	15.5	6	3	
enver, Colo etroit, Mich all River, Mass ort Worth, Tex rand Rapids, Mich louston, Tex ndianapolis, Ind. ersey City, N. J ansas City, Kans ansas City, Kans on Angeles, Calif outsville, Ky owell, Mass lemphis, Tenn lillwaukee, Wis linneapolis, Minn leashville, Tenn lew Bedford, Mass low Haven, Conn. lew Orleans, La.	114, 423 167, 862	28 57	12.8 17.7	13.3 14.5	5 5	1 6	1
filwaukee. Wis	476,603	86	9.4	9.8	18	15	
linneapolís, Minn	400, 970 122, 832 127, 542	70	9.1	8.8	10	6	1
lashville, Tenn	122, 832	30	12.7	15.8	9	4	1
lew Bedford, Mass	127, 542	19	7.8	11.3	6		1
low Haven, Conn	169, 987 399, 616	123	12.9 16.0	10.6 15.2	19	3 12	1
law York N Y	5,839,746	999	10.0	9.6	158		ļ
iew Bedford, Mass. iow Haven, Conn. iew Orleans, La. iew York, N. Y. iewark, N. J. iorfolk, Va. akland, Calif. maha, Nebr. aterson, N. J. Philadelphia, Pa. Pittsburgh, Pa. Ortland, Oreg. Providence, R. I. ichmond, Va. Sochester, N. Y. St. Louis, Mo. St. Fanl, Minn. salt Lake City, Utah an Antonio, Tex. an Francisco, Calif. Seattle, Wash. Spokane, Wash.	431,792	63	8.9 7.6	10.7	12	21	1
orfolk, Va	124,915	25	10.4	13.8	2	6	
Dakland, Calif	233, 279 200, 739	41	9.2	8.3	2		1
Mana, Nebr	. 200,739	35 20	9.1 7.5	11.1 9.1	3 3		
hiladelphia Pa	138,521 1,894,500	373	10.3	10.6			1
ittsburgh. Pa	607,902	116	10.0	12.1	18	25	.
ortland, Oreg	269,240	52	10.1	8.7	3	6	
rovidence, R. I	. 241,011	57	12.3	10.2			
Sechnond, Va	. 178,365	40	11.7	12.2	10	1 .6	
t Louis Mo	. 311,548	37 171	6.2 11.2	10.8 9.8			
st. Paul. Minn	795,008 239,836 123,918	49	10.7	7.0	1 7	1 5	
alt Lake City, Utah	. 123,918	14	5.9	8.6	0) 6	
en Antonio, Tex	178,056 529,792	38	11.1		. 5		-
an Francisco, Calif	. 529,792	139		11.1	13		: 1
Rokana Wash	. 315,312 . 104,445		7.9 15.5	5. 1 14. 0	3	3	
Springfield, Mass	140,052	12			il 3	:	
roledo, Ohio	260,717	'I 56	11.2	12.7	1 7	· }	
Frenton, N. J	125,075 437,571 115,568	28	11.7	13. 2			
Washington, D.C	. 437,571	101	12.0	11.8		: 1	
Wilmington, Del	. 115,568	25					()
vonkere N V	. 188, 449 . 105, 422	12					31

Annual rate per 1,000 population.
 Deaths under 1 year per 1,000 births—an annual rate based on deaths under 1 year for the week and estimated births for 1921. Cities left blank are not in the registration area for births.
 Enumerated population Jan. 1, 1920.

PREVALENCE OF DISEASE.

No health department, State or local, can effectively prevent or control disease without knowledge of when, where, and under what conditions cases are occurring.

UNITED STATES.

CURRENT STATE SUMMARIES.

Telegraphic Reports for Week Ended September 16, 1922.

These reports are preliminary, and the figures are subject to change when later returns are received by the State health officers.

ARKANSAS.	_ [GEORGIA	
Case	- 1	Cas	as.
Diphtheria	12	Chicken pox	
	4	Dengue	
Measies	6	Diphtheria	57
	6	Dysentery (amebic)	1
Scarlet fever	12	Hookworm disease	31
Tuberculosis	11	Influenza.	18
Typhoid fever	"1	Malaria	95
Whooping cough	*	Measles	19
COLORADO.	- 1	Pneumonia	1
(Table of Decemb	ı	Scarlet fever	11
(Exclusive of Denver.)	ا م	Septic sore throat.	1
Chicken pox	2	Tuberculosis (pulmonary)	6
Diphtheria	7	Typhoid fever	23
Pneumonia	1	Whooping cough	12
Scarlet fever	2	ILLINOIS.	
Septic sore throat	1	Diphtheria:	
Smallpox	1	Cook County (including Chicago)	81
Tuberculoris	29	Chicago	71
Typhoid fever	21	Scattering	71
Whooping cough	2	Influenza	3
DELAWARE.		PneumoniaPoliomyelitis:	76
Cerebrospinal meningitis—Wilmington	1	Chicago	5
Diphtheria	1	Crawford County.	1
Malaria.	7	McLean County.	i
Pneumonia	1	Rock Island County	ī
Scarlet fever.	5	Scarlet fever:	•
Tuberculosis	7	Cook County (including Chicago)	13
Typhoid fever	9	Chicago	
Whooping cough	2	La Salle County	9
		Peoria County	•
FLOR IDA.		Scattering.	
Dengue	421		
Diphtheria	22	Smallpox	. •
Influenza	2	Typhoid fever: Cook County (including Chicago)	2
Lethargic encephalitis	1		
Malaria	31	Chicago	
Smallpox	1	Scattering	-
Typhoid fever	2	Whooping cough	. 102
	19	291\	

(2321)

IOWA.		MASSACHUSETTS—continued.	
Diphtheria	ses. 46	Case	
Scarlet fever.	28	Trachoma	1
Smallpox	3	Tuberculosis (all forms)	
Typhoid fever	3	Typhoid fever	
		Whooping cough.	
Kansas.			
Cerebrospinal meningitis	2	MONTANA.	
Chicken pox	1	Diphtheria	4
Diphtheria	99	Poliomyelitis	4
Favus	1	Smallpox	
Hookworm disease	1	Typhoid fever	5
Measles.	3	NEBRASKA.	
Mumps	5	Diphtheria—Omaha	21
Pneumonia	10	Measles.	21
Poliomyelitis	1	Mumps	ĩ
Scarlet fover	36	Poliomyelitis:	-
Tuberculosis	26	McCook	1
Typhoid fever	39	Smithfield	1
Whooping cough	20	Scarlet fever	18
LOUISIANA.		Tuberculosis	1
Dengue	673		. 9
Diphtheria	13	Whooping cough	6
Influenza		NEW JERSEY.	
PoliomyelitisScarlet fever	2 1	Cerebrospinal meningitis	3
Smallpox		Chicken pox.	7
Typhoid fever		Diphtheria	84
MARYLAND.1		Influenza	5 5
• •		Measles.	38
Cerebrospinal meningitis	1	Pneumonia	80
Chicken pox.		Poliomyelitis	3
Diphtheria	26	Scarlet fever.	. 38
Influenza		Typhoid fever	28
Lethargic encephalitis		Whooping cough	91
Malaria		NEW MEXICO.	
Measles	8	Chicken pox	1
Mumps		Diphtheria	18
Paratyphoid fever		Malaria	1
Pneumonia (all forms)		Pneumonia. Scarlet fever.	3
Poliomyelitis		Tuberculosis	6 15
Scarlet fever		Typhoid fever.	16
Tuberculosis		Whooping cough	1
Typhoid fever		NEW YORK.	
Whooping cough			
Massachusetts.		(Exclusive of New York City.)	
Chicken pox	14	Diphtheria	
Conjunctivitis (suppurative)	6	Influenza	
Diphtheria	99	Lethargic encephalitis	1 52
Influenza	. 1	Measles Pneumonia Pneumo	51
Lethargic encephalitis		Poliomyelitis	
Malaria		Scarlet fever	91
Measles		Smallpox	3
MumpsOphthalmia neonatorum		Typhoid fever	46
Pneumonia (lobar)		Whooping cough	123
Poliomyelitis		OREGON.	
Scarlet fever	. 58	Cerebrospinal meningitis	1
Septic sore throat	. 1	Chicken pox	1
Tetanus	. 1	Diphtheria	3
¹ Week ended Friday.			

OREGON—continued.		Washington.	
C	ases.	Case	35.
Measles		Chicken pox.	6
Mumps		Diputnera:	
Pneumonia		Spokane.	9
Poliomyelitis—Ontario	-	Scattering.	9
Scarlet fever	- 6	Measles. Mumps.	1
Smallpox:		Scarlet fever	8
PortlandScattering.			13 4
Tuberculosis			19
Typhoid fever		Typhoid fever	9
Whooping cough		Whoming owigh	14
W.200P		WEST VIRGINIA.	
TEXAS.		Diphtheria	16
IEARS.		Scarlet fever	13
Cerebrospinal meningitis	1	Typhoid fever	8
Dengue			
Diphtheria		1 200	
Dysentery		OLZ-L	2
Malaria		Diphtheria	7
Measles	1	German measles	1
Mumps	1	Measles.	13
Paratyphoid fever	1	Ophthalmia neonatorum	1
Pellagra	4	Scarlet fever	13
Pneumonia	ŧ	Whooping cough.	24 38
Scarlet fever		Scattering:	90
Trachoma		Cerebrospinal meningitis	1
Tuberculosis		Chicken pox	6
Typhoid fever		Diphtheria	41
Whooping cough	8		. 1
		Influenza.	2
VERMONT.		Lethargic encephalitis	1
Chicken pox	1	Measles. Pneumonia.	24 1
Diphtheria		Poliomyelitis	8
Influenza.	1	Scarlet fever.	33
Poliomyelitis	1	Smallpox	13
Scarlet fever		Tuberculosis	11
Typhoid fever			5
Whooping cough	17	Whooping cough	80
Delayed Reports for	Wee	k Ended September 9, 1922.	•
DISTRICT OF COLUMBIA,		KENTUCKY—continued.	
•	Cases.	Cou	98S.
Diphtheria		• • • • • • • • • • • • • • • • • • • •	3
Pellagra			1
Scarlet fever			5
Tuberculosis			3
Typhoid fever			12
Whooping cough	••	240000000	
KENTUCKY.		Jefferson County	21
Chicken pox.	:	Scattering	5
Diphtheria:		1 y photo level	25 6
Jefferson County	1	Whooping cough	9
Scattering			
1 Death.		•	
			
5738°—22——3			

SUMMARY OF CASES REPORTED MONTHLY BY STATES.

The following summary of monthly State reports is published weekly and covers only those States from which reports are received during the current week:

State.	Cerebrospinal meningitis.	Diphtheria.	Influenza.	Malaria.	Measles.	Pellagra.	Poliomyelitis.	Scarlet fever.	Smellpox.	Typhoid fever.
July, 1922. Colorado	1 1	106 41	5	<u>5</u>	8 39	•••••	33	54 21	14	73 4
Arkansas. Florida Nebraska New Jersey New Mexico New York	1 1 8 22	37 69 26 347 100 906	7 235 5 21 63	1,042 184 	7 2 9 214 1 606	36 16 2	3 1 1 29 4 99	23 10 36 165 13 453	11 15 5 1 5	117 43 13 124 41 397

DENGUE.

Charleston, S. C., and Dallas, Tex.

On September 16, 1922, dengue was reported present in Charleston, S. C. The disease was stated to be of a mild type.

According to the August bulletin issued by the city department of health of Dallas, Tex., several cases of dengue were reported at that place on August 9, 1922, and since that time the infection has spread gradually throughout the entire city.

CITY REPORTS FOR WEEK ENDED SEPTEMBER 2, 1922.

CEREBROSPINAL MENINGITIS.

The column headed "Median for previous years" gives the median number of cases reported during the corresponding weeks of the years 1915 to 1921, inclusive. In instances in which data for the full seven years are incomplete, the median is that for the number of years for which information is available.

City.	Median for pre-		ended 2, 1922.	Median for pre-			
	vious years.	Cases.	Deaths.		viõus years.	Cases.	Deaths
Colorado: Denver. Connecticut: New Haven. Florida: Tampa. Illinois: Aurora Indiana: Hammond. Muncie. Kansas: Parsons. Kentucky: Louisville. Maryland: Baltimore. Massachusetts: Lowell. Peabody. Michigan:	0 0 0 0 0 0 0	1 1 1 3	1 2 1 1 1 1 1 1 1 1 1 1 1 1 1 1 1 1 1 1	Missouri: St. Louis. Nebraska: Omaha New York: Lackawanna New York Syracuse. Ohio: Cleveland Pennsylvania: Monessen. Pittsburgh Texas: Beaumont Dallas West Virginia: Charleston Clarksburg Huntington.		1 1 1 2 2 1 1 1 1 1 1 1 1 1 1 1 1 1 1 1	
Highland Park	0	ļ	1	Fond du Lac	0	.1	

CITY REPORTS FOR WEEK ENDED SEPTEMBER 2, 1922—Continued.

DENGUE.

City.	Cases.	Deaths.
Florida: Tampa	50	
DIPHTHERIA. See p. 2330; also Telegraphic reports from States, p. 2321, and Mo	nthly su	mmaries

by States, p. 2324. INFLUENZA.

	Cas	es.	Deaths.		Cas	Deaths.	
City.	Week ended Sept. 3, 1921.	Week ended Sept. 2, 1922.	week ended Sept. 2,	City.	Week ended Sept. 3, 1921.	ended	week ended Sept. 2, 1922.
California: Los Angeles Oakland San Francisco Santa Barbara	2 1 1	63	i	Massachusetts: Eoston. Haverhill. New Jersey: Newark.	1 2 1	11	
Connecticut: Fairfield. Florida: Tampa. Georgia:		1	1.	Orange New York: Auburn Binghamton Middletown.	1 1	- 2 1	1
Valdosta Illinois: Chicago Louisiana: Baton Rouge	8 2			New York Ohio: Akron Cleveland Ponnsylvania:	5 1	1 1	2
Maryland: Cumberland		1		Philadelphia Wisconsin: Kenosha.	i	6	4

LEPROSY.

	City.	Cases.	Deaths.
Alabama: Birmingham			1
			<u> </u>

LETHARGIC ENCEPHALITIS.

Connecticut:
New Haven.

MALARIA.

City.	Cases.	Deaths.	City.	Cases.	Deaths.
Alabama: Anniston Birmingham Mobile Montgomery. Arkansas: Little Rock. California: Oaklaud. Sacramento. Georgia: Augusta Louisiana: New Orleans Maryland: Baltimore.		1	New Jersey: Jersey City Newark New York: New York Ohio: Findlay Oklahoma: Oklahoma Tennessee: Memphis Texas: Dallas Houston Virginia: Porsmouth Richmond	1 3 1 17 2	1 2 1 1 1

CITY REPORTS FOR WEEK ENDED SEPTEMBER 2, 1922—Continued.

MALTA FEVER.

City.	Cases.	Deaths.	City.	Cases.	Deaths.
Connecticut: Derby		1			

MEASLES.

See p. 2330; also Telegraphic weekly reports from States, p. 2321, and Monthly summaries by States, p. 2324.

PELLAGRA.

City.	Cases.	Deaths.	City.	Cases.	Deaths.
Georgia: Atlanta North Carolina: Winston-Salem	1	, 2	Texas: Corpus Christi Fort Worth Virginia: Richmond	1	1 2 1

PNEUMONIA (ALL FORMS).

Alabama:			Massachusetts:		
Birmingham		3	Boston		10
California:		- 1	Cambridge	•••••	10
Bakersfield		1			
Long Rosch	•••••••	- 1	Chicopee Everett	• • • • • • • • •	
Long BeachLos Angeles			Cincopee	•••••••	1
Los Angeles	. 10	7	Everett	2	. 1
Oakland		3	Fall River		i 3
Oakland Pasadena Sacramento San Francisco	1		Framingham	1	
Sacramento		2	Malden New Bedford	2	
San Francisco	38	4	New Bedford	ī	
Colorado:	-	-	Newton	-	***************************************
Denver		3	Springfield		1
Connecticut:		١	Springfield	•	1
Dei-Reid			wodurii	• • • • • • • • • •	
Fau neru	• • • • • • • • • • • • • • • • • • • •	1	Worcester		1
Fairfield Hartford Now Haven	2		Michigan:		l
New Haven		2	Ann Arbor		1
Waterbury		2	Detroit	20	
		1	Kalamazoo		1
District of Columbia: Washington		4	Muskegon	1	١ .
Florida:		•	Minnesota:	•	l
Tampa		1	Duluth	1	1
Georgia:			Minnes alla	1	[
Atlanta		ا م	Minneapolis		:
			St. Paul		
Augusta		3	Missouri:		i .
Minois:		l i	Kan as City	!	1 :
· Aurora			Nebraska:		1 `
Chicago	55	17	Lincoln		1 1
Decatur	2		Omaha		1
Decatur	_	i	New Jersey:		1 '
Francet			A Alamaia Cita	۔ ا	ł
Freeport	į		Atlantic City	2	
Acwanee	1		East Orange		
Oak Park	2		Hackensack		1 :
Peoria		3	Newark	14	1 :
Rockford		1 1	Orange	1 2	l
ndiana:			Passaic	2	
Fort Wayne		1	Paterson	í	
Fort Wayne		i	Trenton	3	1
Indianapolis.		1 4	West Orange	1	I
Kansas:		•		1	
			New York:	l	i
Kansas City	4		Albany	1	1
Wichita		1	Buffalo	3	1 :
Kentucky:		1	Cohoes	2	
Lexington	l 	1	Elmira	1 3	1
Louisville	2	I	Ithaca		
Louisiana:	_		Lackawanna	1 1	
New Orleans	12	8	Middletown	1	
Waine:	1.2	8	middletowii	·····	. ا
	_		New York	114	
Bangor	1		Niagara Falls		1
Portland		1	Port Chester	1	
Maryland:		1	Rochester	5	
Baltimore	11	5	Schenectady	2	

CITY REPORTS FOR WEEK ENDED SEPTEMBER 2, 1922—Continued.

PNEUMONIA (ALL FORMS)-Continued.

City.	Cases.	Deaths.	City.	Cases.	Deaths.
New York—Continued. Syracuse	1 1 3 1 1 1 1 1 1 1 1 1 1 1 1 1 1 1 1 1	3 11 2	Tennessee: Momphis. Nashville. Texas: Beaumont. Dallas. El Paso. Fort Worth. Galveston. Houston. Utah: Provo. Salt Lake City. Vermont: Burlington. Virginia: Norfolk. Petersburg. Portsmouth. Richmond. West Virginia: Huntington. Wisconsin: Kenosha.	2	1 1 1 1 5 5 1 1 1

POLIOMYELITIS (INFANTILE PARALYSIS).

The column headed "Median for previous years" gives the median number of cases reported during the corresponding weeks of the years 1915 to 1921, inclusive. In instances in which data for the full seven years are incomplete, the median is that for the number of years for which information is available.

City.	Median for pre-		ended 2, 1922.	City.	Median for pre-	e-	
City.	vious years.	Cases.	Deaths.		vious years.	Cases.	Deaths.
Alabama: Birmingham Connecticut:	0	1		New York: Auburn New York	4	7 8	
BridgeportIllinois:	0	3		Syracuse	0	1	ļ
Indiana: Muncie	0	1	ļ	Cleveland Pennsylvania: Philadelphia	1	1 2	
Massachusetts: Boston New Bedford	1 0	2 1	1	West Virginia: Bluefield			
Michigan: Detroit Missouri:	1	1		Wisconsin: Madison Stevens Point	0	2 1	
St. Louis New Jersey:	1	1	1				1
Paterson Union	0	i					

RABIES IN ANIMALS.

City.	Cases.	City.	Cases.
California; Los Angeles Missouri: Kansas City	_	Tennessee: Memphis	1

SCARLET FEVER.

See p. 2330; also Telegraphic weekly reports from States, p. 2321, and Monthly summaries by States, p. 2324.

CITY REPORTS FOR WEEK ENDED SEPTEMBER 2, 1922—Continued.

SMALLPOX. : -

The column headed "Median for previous years" gives the median number of cases reported during the corresponding weeks of the years 1915 to 1921, inclusive. In instances in which data for the full seven years are incomplete, the median is that for the number of years for which information is available.

City.	Median for pre-		ended 2, 1922.	City.	Median for pre-			
	vious years.	Cases.	Deaths.	5,	vious years.	Cases.	Deaths.	
Alabama: Montgomery California: Los Angeles San Francisco. Colorado: Denver Connectient: Bridgeport. Indiana: Indianapolis Michigan: Detroit Minnesota: Duluth Minnespolis.	0 1 1 2 0 0 0	1 1 10 2 4 1	1	Montana: Great Falls Ohio: Chillicothe Fremont Hamilton Texas: El Paso West Virginia: Clarksburg Fairmont Wisconsin: Superior	0 0 0	1 1 1 1 1 1 3		

TETANUS.

City.	rnia: os Angeles 1 1 an Francisco 1 1 is: httcsgo 4 3	City.	Cases.	Deaths.	
California: Los Angeles San Francisco Illinois: Chicago Louisiana: New Orleans	1 1 4	1 1 3	Missouri: St. Louis New York: Elmira Pennsylvania: Philadelphia Tennessee: Nashville.	1 1 1	1

TUBERCULOSIS.

See p. 2330; also Telegraphic weekly reports from States, p. 2321.

TYPHOID FEVER.

The column headed "Median for previous years" gives the median number of cases reported during the corresponding weeks of the years 1915 to 1921, inclusive. In instances in which data for the full seven years are incomplete, the median is that for the number of years for which information is available.

City.	Median for pre- vious		ended 2, 1922.	City.	Median for pre- vious	Week Sept. 2	
.	years.	Cases.	Deaths.	·	years.	Cases.	Deaths.
Alabama: Birmingham Mobile Montgomery Arkansas: Fort Smith Little Rock. North Little Rock California: Los Angeles. Richmond Sacramento San Francisco Colorado: Denver Trinidad	7 1 1 0 2 1 3 0 1 3 4	11 1 4 1 2 5 1	2 	Connecticut: Bridgeport. New Haven. Waterbury. District of Columbia: Washington. Florida: Tampa. Georgia: Atlanta. Augusta. Illinois: Alton. Aurora. Chicago. Reekford.	2 4 3 8 4 0 1 9 0	1 3 1 2 2 2 4 2 2 2 12 2 2 12 3	1

CITY REPORTS FOR WEEK ENDED SEPTEMBER 2, 1922—Continued.

TYPHOID FEVER—Continued.

City.	Median for pre- vious	Week Sept.	ended . 2, 1922.	City.	Median for pre- vious	- Oopt. 2, 1822.		
·	years.	Cases.	Deaths.	· •	years.	Cases.	Deaths	
ndiana:				Ohio:				
Huntington	.0	1		Akron	2	1		
Indianapolis	6	6	·····i	Alliance	0	1]	
Terre Haute	0		1	Ashtabula	0	1		
ansas:	!			Canton	0	15	·	
Kansas City	1	3 2	•••••	Cincinnati	3	1	·····	
Lawrence	0	í	•••••	Cleveland Dayton	9	5 1		
Parsons	ŏ	î		Fremont.	Ô	l i	ļ	
SalinaWichita	ž	2		FremontSpringfield	ŏ	li		
entucky:	_	_		ToledoZanesville	3	11		
Louisville	7	6	l	Zanesville	l i			
ouisiana:			1	Oklahoma:	l			
New Orleans	4	2		Oklahoma	1	3	1	
(aine:	_			Tulsa	4	. 1		
Portland	3	1	1	Oregon: Portk.nd	Ι.	١.	1	
faryland: Baltimore	17	17		Porticing	1	5		
Baltimore	1.	17 3	1	Pennsylvania: Allentown	2	1		
Cumberland	**	٥		Canonsburg		l i		
(assachusetts:	7	3	1 1	Carlisla	Ĭŏ	l i		
BostonFall River	6	. 4		Carlisle	l ŏ	l ī		
Haverhill	ĺ	ī		Coatesville	. O	1		
Leominster	0			Dubois	Ö	l ī		
Lvnn	1	1 2 1	1	Easton	. 0	2		
Lynn Newburyport	0			Erie Johnstown Lancaster New Castle	. 1	1		
Northampton	Ų	1	· · · · · · ·	Johnstown	. 1	. 2		
Springfield	2	1		Lancoster	. 0	1		
lichigan:	١,	1	1	New Castle	. 1	2		
Alpena	11	7	······ż	Norristown Philadelphia	. 1 25	18		
Detroit	0	l i	í	Pittsburgh	7	1 6		
Holland	ŏ	i		Reading	: l			
Kalamazoo		î		Washington	l î			
Sault Ste. Marie		2		South Carolina:	1 -			
Minnesota:	l .			Charleston	. 4			
Duluth	. 1	1		Columbia	. 2		·	
Duluth	. 3	3		_ Greenville	. 0	1	٠	
St. Paul	. 1	1		Tennessee:	1 .	1 1		
Missouri:	1	2		Knovville				
Kansas City	. 5	12		Memphis	. 5	'	,	
St. Louis		14	í	Dallas	. 2		5	
Springfield Montana:			-	El Paso	1 6) i	3	
Great Falls	2	1	1	Fort Worth] i		2	
Nebraska:	-	i -	1	Utah:	1	1	1	
Lincoln	ه ا	1		Salt Lake City			₽	
Nevada:	1			Virginia:	1 .	. 1 .	. 1	
Reno	. 1	, 1		Virginia: Danville	- 1		<u> </u>	
New Hampshire:	1 -	1		n Peterspuig	-1 4		i	
Berlin	.\ 0		. 1	Portsmouth	4		3	
Dover	. 0		.] 1	Richmond	1 3	31	7	
New Jersey:	1	1 4	. 1	Washington:	'	1		
Atlantic City Hoboken	i			Everett	.1 (o i	3	
Newark				Seattle		3 1	3	
Perth Amboy	1 6			West Virginia:	- 1		1	
Trenton				Charleston			1	
New York:	1 -			Huntington	1	0	1	
Aibany	. 1		3	Martinsburg		1	1	
Buffalo New York		1 3		Wisconsin:		١	2	
New York	. 70			La Crosse		0	î	
Rochester	- !			Milwaukee	•••	•	i ::::	
Troy			l	West Ams			-	
watertown	٠-١ ،	' · · · ·	٠	· [[1	1	1	
North Carolina: Durham	. 4		ι	11	.	1	1	
Raleigh			i	N	1	1	1	
Trancitin			2	II .	1			

CITY REPORTS FOR WEEK ENDED SEPTEMBER 2, 1922—Continued. DIPHTHERIA, MRASLES, SCARLET FEVER, AND TUBERCULOSIS.

	Popula-	Total deaths	Dipht	theria.	Mea	sles.	Scar fev	rlet er.	Tub culo	
City.	tion Jan. 1, 1920.	from all causes.	Cases.	Deaths.	Cases.	Deaths.	Cases.	Deaths.	Cases.	Deaths.
Alabama:										
Anniston	17, 734 178, 806	<u>:</u> -	17		i	• • • • •				•••••
Birmingham	60, 377	51 21	. 4	1 1	1		6 1		10	. 5 1
Montgomery	43, 464	21 7	2	l			ī			2
Tuscaloosa	11, 996		1							•••••
Arkansas: Fort Smith	28, 870	7	1							1
Hot Springs	11, 695	5	l <u>.</u> .							i
Little Rock	65, 142 14, 048	ļ					1		1	•••••
North Little Rock	14, 048		1					• • • • • • •	2	2
Alaweda	28, 806	1	i						1 1	
Bakersfield	18, 638 55, 593	5	<u>-</u>							
Long Beach	55, 593	16	l <u></u> -							•••••
Los Angeles	576, 673 216, 261	177 46	60		1		10	1	56	20 3
Oakland Pasadena	45, 354	14	ļ		i		l		2	
Richmond	10.843	6	4						1 1	i
Riverside	10, 341	9					1		3	1
Sacramento	65, 908 18, 721	15 12	2		· · · i	• • • • • •	3		2	1
San Bernardino San Diego	74.683	22	l''i				2		3	1
San Francisco	506, 676	22 120	18	1	3		5		28	10
Santa Ana	15, 485	3	1						{	
Santa Barbara	19, 441 10, 917	4 2		·						•••••
Vallejo	21, 107	ĺí								
Colorado:	1	ì	1	1						
Denver	-256, 491	56	25	3			5			9
Greeley	10, 958 43, 050	6	····i	i			}			1
Trinidad	10,906		l î	1	· · · i		1		1	
Connecticut:	· '		1				1			
BridgeportBristol	143, 555 20, 620 11, 238	20	4		1		2		3	4
Derby	11 238	0					1	····	2	
Fairfield (town)	1 11, 475	6			i		i	1		
Greenwich (town)	22, 123 138, 036			.			. 		1	
Hartford	138, 036	21	5		4			·	. 3	
Milford (town)	10.193	4					1			
New Haven New London	162,537	19	2		1				5	
New London	25,688 22,304	6	····						2	{
Norwich (city)	91,715	ıı	1				2		1	
District of Columbia:	1	i	1				1 -		1	
Washington	437,571	105	3				. 2		. 19	15
Florida: Tampa	51,608	14	3			1	l		. 1	2
Georgia:			1 "	1		1			1 *	_
Atlanta	200,616	65	15	1			. 8		. 5	8
Augusta Brunswick	52,548	20			·	·	·	·	• ••••	2
Kome	14,413 13,252 10,783		. i			,	2			l
Valdosta	10,783	4							J	
Idaho: Boise	1	1	1	1	1	1	1	ł	1	Ì
Illinois:	21,393	5		-		·]		•	· ····	·····
Alton	24,682	7		1	.	.	. 3	1	.l	l
Aurora	36,397 28,725	8	1			.			. 1	
Bloomington	12 401	5	î		-				-	· · · · · ·
Chicago	12,491 2,701,705	506	62	3	25	2	21	4	146	40
Chicago Heights	. 19.653	1 3	1	.		.		-		1
Cicero Decatur	44,99 6 43,818	8	1		-	-	-	-	. 3	1
Elgin	27, 434	10	i I*	1		1	1	1		1
Evanston	27, 454 37, 234	1 8	3 I		.					
Freeport	. 19,669) 7			-	-	-			. 2
Galesburg	23,834 16,026	1		1	-	-		-		
Mattoon	. 13,552	: 1 2	1	1]	: :::::	.	. 2	1
Oak Park	39,858	. I - g	ii	1	1	1	2	1	1 -	1

CITY REPORTS FOR WEEK ENDED SEPTEMBER 2, 1822—Continued, DIPHTHERIA, MEASLES, SCARLET FEVER, AND TUBERCULOSIS—Continued.

	Popula-	Total deaths	Dipht	heria.	Mea	sles.	Scar fev	rlet er.	Tub culo	er- sis.
City.	tion Jan. 1, 1920.	from all causes.	Cases.	Deaths.	Cases.	Deaths.	Cases.	Deaths.	Cases.	Deaths.
llinois—Continued.										
Peoria	76, 121 35, 978 65, 651	20	1				1			
Quincy Rockford	35,978 85 651	10 11	2	•••••	····i	•••••	•••••			
RockfordSpringfield	59, 183	17	ا ـ ً ـ ـ ـ ـ ـ ـ						5	
ndiana:	:								•	
Anderson	29,767 11,595	6	1				4			••••
Bloomington	10, 139	3		•••••	• • • • • •		• • • • • • •	•••••	·····	
East Chicago	35,967	7	···i	i						
Fort Wayne	86,549	22	3			1				
Frankfort	11,585	1 7		•••••				•••••		
Hammond	36,004 14,000	4	1					•••••		••••
Huntington Indianapolis Kokomo	314, 194 30, 067	69	10		3		4		2	
Kokomo	30,067	3			:		1		1	••••
La Fayette	22,486 21,626	1		• • • • • •						• • • •
Mishawaka	15, 195	3 2								
Mancie	36,524	10			1					
Newcastle	14,458	3	<u>-</u> -		<u>-</u> -				• • • • • • • • • • • • • • • • • • • •	
South Bend Terre Haute	70,983 66,083	9	2 2		1		5		·····	
owa:	00,000	13	-				1 -			ŀ
Burlington	24,057	l	1	ļ		 			1	
Council Bluffs	36, 162 56, 727 126, 468	3					2	· · · · · ·		٠
Davenport	126,727		12		i	·	4			l····
Des MoinesDubuque	39,141		1				i	1		
Marshalltown	39,141 15,731						1			ļ
Mason City	20,065	3	2			.}				ļ
Muscatine	16,068 71,227	4	3			-	i			
Sioux CityWaterloo	36,230		ı		2		5			
Cansas:	1		-				1	1 .	1	Ė.
Coffeyville	13,452	3	<u>-</u>			-		-	-	·[
Fort Scott	10,693 101,177	0	2 2		· ····		5		. 13	1
Kansas CityLawrence	12, 453	4								
Leavenworth	12,453 16,912		i			.		-		·
Parsons	16,028	5 4		·[•		-		
SalinaTopeka	15, 085 50, 022	10	8	i			i	1	. 4	1
Wichita	50,022 72,217	32	2	i			. 2		. 2	1
Centucky:				1		1		1	1	1
Covington	57, 12L	14			.					:1
Lexington	231,591	53	6				i		. 20	1
Owensboro	17, 424		. 1		. 1		.	-	-	· ···
Paducah	57, 121 41, 534 231, 591 17, 424 24, 735		6		. 3		-	-	-	٠,٠٠٠
ouisiana: New Orleans	387, 219		7	1			. 1	l	. 25	1
faine:	1	1	1	1 -	1	1	1		1	1
Auburn	16, 985 25, 978 18, 008	3			-	-	- ;		-	· ···
Bangor	. 25,978	2	• ••••	-	-]		- 1			
BiddefordLewiston	31, 791	8			1		. i			.[
Portland	31, 791 69, 272 10, 691	14	1 6				.] 1	٠		-
Sanford (town)	. 10,691	3	·	-						-
Maryland: Baltimore	733 936	165	25	. 4		·		·	. 22	:
Cumberland	. 733, 826 . 29, 837	7					.] i		. 3	: [
Massachusetts:	1	1		1	1	1	t	1	1	
Amesbury (town)	. 10,036	1		-	: ;	:-	-1			1
Arlington (town)	. 18,663 10 721	1		1	ا ۔۔۔ ا					:['''
AttleboroBelmont (town)	18, 665 19, 731 10, 749 22, 561		1 2					3		-
Boverly	. 22, 561		: I				1	<u> </u>	35	: 1:
Boston	. 748,080	18		r 1	1		1. "			
Braintree (town) Brookline	748,060 10,580 37,748			2						
Cambridge	_ 109.094	1 2	5 1	5 [.	2	••••••	;-
Chelsea	43, 184 36, 214	L 14	,	B		•• ••••	1	1	··I '	7

CITY REPORTS FOR WEEK ENDED SEPTEMBER 2, 1922—Continued. DIPHTHERIA, MEASLES, SCARLET FEVER, AND TUBERCULOSIS—Continued.

	Popula-	Total deaths	Dipht	heria.	Mea	sles.	Sca. fev	rlet er.		
City.	tion Jan. 1, 1920.	from all causes.	Cases.	Deaths.	Cases.	Deaths.	Cases.	Deaths.	Tub culo \$5880 1 2 6 1 3 3 3 2 4 2 2 9 1 1 1 1 2 1 1 2 8 8 8 47 3 1 1 2 2 9 1 2 2 9 1 2 2 1 3 3 3 3 2 4 4 7 3 3 1 2 2 2 9 1 2 2 9 1 2 2 9 1 2 2 9 1 2 2 9 1 2 2 9 1 2 2 9 1 2 2 9 1 2 2 9 1 2 2 9 1 2 2 9 1 2 2 9 1 2 2 9 1 2 2 9 1 2 2 9 1 2 2 9 1 2 2 9 1 2 2 9 1 3 3 3 3 1 2 2 9 9 1 2 2 9 9 1 2 2 9 9 9 1 2 2 9 9 9 1 2 2 9 9 9 9 9 9 1 2 2 9 9 9 9 9 9 9 9 9 1 2 2 9	Deaths.
[assachusetts—Continued.	-									
Clinton	12,979	2								 -
Danvers	11, 108 10, 792	·····		•••••		• • • • • •		• • • • • • •	1	
Everett	40, 120	6	4	i			3		2	
Fall River	120, 485	32			8	1	1		6	
Framingham	17,033	5 2	1			• • • • • •				
Greenfield	15, 462 53, 884	7					i			ļ
Holvoke		13	2						3	
Lawrence	94, 270	17	1						3	
LeominsterLowell	19, 744 112, 759 99, 148	3 24	····i		i	•••••	1			
Lynn	99, 148	20	3		i		i			l
Malden	49, 103	6	J		î		4	ļ	2	l
Medford	39, 038	4					1		2	ļ
Metrose	18, 204	7					1			
Methuen New Bedford	15, 189 121, 217	3 30	4	l	2					
Newburyport	15,618	3			ĩ				l	L
Newton	46,054	6			ļ				i	I
North Adams Northampton	22, 282	5								
Northampton	21, 951	4 5	2							
Peabody Pittsfield	19, 552 41, 763	6	1				····i			
Plymouth	13,045	ľ	l							
Quincy	47,876	9	i						1	
Salem	42, 529	11	1				1		<u>-</u> -	1
Somerville	93, 091	17	2		2				2	
Southbridge	14, 245	0 26	3 2		i	····				
Taunton	129, 614 37, 137	9			1					1
Wakefield	13,025	3 5							ļ	l
Waltham	30, 915	5			1				·	
Watertown	21, 457	6	4	1						1
West Springfield Westfield	13, 443 18, 604	1 4	2		1			1		1
Winchester	10, 485	Ì	1							
Winthrop	15.455	4	1		. 1		ļ			
Woburn.	16, 574 179, 754	4					2			
Worcesterichigan:	179, 134	43	3	1			2		8	1
Ann Arbor	19, 516	8	l				1	1	1	
Benton Harbor	12, 233 993, 678	2								
Detroit	993,678	175	30	3	2		35			1
Grand Rapids	137, 634 48, 615	27 2	10	1			6			1
Highland Park	46, 499	12	10	1			i		1	
Holland	12, 183	1 0					ī			
Kalamazoo.	48, 487	16	7		.				. 1	
Marquette Muskegon.	12,718 36,570	3 5	2		-			·	• •••••	· •
Pontiac	36, 570 34, 273 25, 944	10	i	1		1			2	
Port Huron	25, 944	6	1 2		. 1		. 2		. 2	1
Sault Ste. Marie	12,096	0	
innesota: Duluth	98, 917	100	1	1	1	1	2	1	. 2	1
Hibbing.	15,089	10 2	1				8			.l
Minneapolis	380, 582	64	10	3	4		15		. 15	1
Rochesfer	13,722	20	1 1		-	.		•	٠	.
St. PaulVirginia	234, 698 14, 022	54	5	1	4		. 15		. 9	1
Winona	19, 143	1	1	1	1	1	. 1	1	: ' ' i	
issouri:				1	1	1	1		1 .	1
Independence	11,686 324,410 77,939	5	
Kansas City	324,410	1 86	5	į	1		. 2	1	- 4	1
St. JosephSt. Louis.	777 907	20 141	1 15	1 1		· ····	1 4		. 31	· ···
~	772,897 39,631	141	15				.l*		. 31	
Springheld					- 1				- 1	- I
Springfield	1	4	1	1	i	1	ł	1	i	
Springheld	11,668 24,121	4 6	ļ	· · · · · · · · · · · · · · · · · · ·		.		.		.

CITY REPORTS FOR WEEK ENDED SEPTEMBER 2, 1922—Continued. DIPHTHERIA, MEASLES, SCARLET FEVER, AND TUBERCUESSIS—Continued.

	Popula-	Total deaths	Dipht	heria.	Mca	sles.	Sca fev	rlet er.	Tul culo	oer- sis.
City.	tion Jan. 1, 1920.	from all causes.	Cases.	Deaths.	Cases.	Doaths.	Cases.	Deaths.	Cases.	Deaths.
Nebraska:										-
LincolnOmaha	54,948 191,601	13 35	7		····i		1			2 2
Nevada: Reno	12,016	2	 	ļ				ļ	ļ	
New Hampshire: Berlin	16, 104	4	ļ						ļ	
Dover	16, 104 13, 029 11, 210 28, 379	5 4								
Nashua	28,379	4								
New Jersey:		4	l	l				l	l	
Atlantic City	12,400 500,707 76,754	29			2		1			
BayonneBloomfield	22 010	4	1						2	
Clifton	26,470 50,710 11,627	1 1	1						в	
East Orange Englewood	50,710 11,627	7			1				2	
Garfield	19.381	1 4	2		1					
Hackensack Hoboken	17,667 68,166	12 12							2	····i
Jersey City	1 2008, 1115	1	. 10				5		6	
Kearny	26,724 12,548	5			i				i	1
Mowork	414,524	1 66	1 4	1	19		7		15	4
Orange	33,268 63,841	8			1 3		1 1		6	
Passaic Paterson	125 275	. 1		1	. ĭ				. 5	
Perth Amboy	41,707 16,923 27,700	2		·	-	-	· ····	•	. 1	ļ
Phillipsburg	27,700	3						.		
Rahway	11,014		1	-	-	-			: ····i	• • • • • • • • • • • • • • • • • • • •
SummitTrenton	10,174 119,289	1 30	9	i	3	i	a		: 8	
West Hohoken	119,289 40,074 29,928	9				-	•			i i
West New York	15,573				: :::::					
New Mexico:		1	1	1	1	1				
Albuquerque New York:	15, 157	' 5	1			-	1	1	1	1
Albany	. 113,344	·	. 3		-	-	. a		. 8	
AuburnBuffalo	36,192 506,775 22,987 45,393	10		ii	: ····i		: ''' 8		. 9	
Cohoes	22,98	[]. T]				-			-
Elmira	. 45,393 . 14,649	}		٠						
Glens Falls	16,638 15,02	1	2			-		-		-
Hornell	11 74	5 1 1	2							
Ithaca	17,00 38,91 17,91	i i	B j				·		·· ····;	: l:
Jamestown Lockawanna	. 38,91		6 3		:1	١		l		
Little Falls			3							i :::::
Lockport	21,30 18,42	8	7							1
Middletown New York	5,620,04	98	7 6	0	1 1		1 2		1 28	D 10
Newburgh Niagara Falls	30,36 50,76	3 1	1 5	i		1	::	1	::	8 1
Niagara Falls North Tonawanda	15,48	2	Ă		::			i		••
Ogdensburg	14.60	9	6				•• ••••			::
Olean Peekskill	20,50 15,86	8	4 2 6 3	:: ::::	::	2		i		1
Plattsburg		9	<u>6</u>			i				
Port Chester	16,57 16,57	0 1	2					<u>:</u> .		2
Rochester	205 75	ا آه	51	i	••	3	1	2	::	9
Saratoga Springs	13,18	1 1	1	1			:: ''''	i		2
Schenectady Syracuse	13,18 88,72 171,71	7	13 1	7	i	3		2		4 2
Trov			18				:: ::::		::	-
Watertown White Plains	31,22 21,00 100,1	ii	4			i		i		•••
Yonkers	100.17	76 :	10	3 1	1 1			•••!•••		•••

CITY REPORTS FOR WEEK ENDED SEPTEMBER 2, 1922—Continued. DIPHTHERIA, MEASLES, SCARLET FEVER, AND TUBERCULOSIS—Continued.

	Popula-	Total deaths	Dipht	heria.	Mea	sies.	Sca fev	rlet er.	Tul culo	ber- sis.
City.	Popula- tion Jan. 1, 1920.	from all causes.	Cases.	Deaths.	Cases.	Deaths.	Cases.	Deaths.	Cases.	Deaths.
North Carolina:										
Durham	21,719 15,861	2 8	4				1		1	1
Greensboro	24,418	13	····i				3			2
Rocky Mount	12,742	11								2
	24,418 12,742 13,884 33,372	5 11								•••••
Wilmington Winston-Salem	48,395	13	4				i		2	
North Dakota:	01 001	١.	ł					ł	1	
FargoOhio:	21,961	0								····•
Akron	208, 435	20	2		l		11	l	1	
Alliance	21,603	6					1			
Ashtabula Barberton	22,082 19 911	5 2	i			• • • • • • •			1	• • • • • •
Bucyrus	208, 435 21, 603 22, 082 18, 811 10, 425	î	l					l		
Canton		13	2				2		 	ļ .
Chillicothe Cincinnati	15,831 401,247 796,841	115	3				4		12	
Cleveland	796.841	124	15	2	5	2	14	ıi	40	13
Cleveland Heights	15 236	1		ļ		ļ <u>.</u>		ļ . .	1	
Columbus	237.031	57	4		1 1		4		6	4
Dayton East Cleveland	152,559 27,292	31							7 3	····i
Findlay	17,021	4	i							
Fremont	12,468	3 7							1	
Hamilton Kenmore	39,675 12,683	7	1		j		2 2		·	
Lancaster	12,683 14,706	7	i						i	2
Mansfield	27.824	7	ī		i				ī	
Marion.	27,891		.				1			
Martins Ferry	11,634 23,594	5					. 3			
New Philadelphia	23,594 10,718	1	i		i					
Newark	26,718	6	1							
NilesNorwood	13,080 24,966	15	····i				4		ii	•••••
Piqua	15,044	4	l							
Salem	10,305	4	ļ <u>.</u>							
SanduskySpringfield	22,897 60,840	6 14	1 1	 						· · · · · ·
Toledo	60, 840 243, 164	44	10		5	1	8		. 3	3
Zanesville	29, 569	14	2				1			2
Oklahoma:	01 205	111	2	1	Ì	Į.	1	1	. 2	1
Tulsa	91,295 72,075		.]	.			i		.	
Oregon: Portland	1		١ .	1	١ .	1		1 .	1	Ι.
Ponnsylvania:	258, 288	39	2	ļ	6			·[. 31	1 *
Pennsylvania: Allentown	73,502 60,331 12,730	1	.	.	.l			.	. 1	
Altoona	60,331		. 2		· <u>:</u> -		.	.	-	.
AmbridgeBeaver Falls	12,730		. 2		. 1				-	·
Bethlehem	50, 358 20, 879		. 2		2	1	i			
Braddock	20,879		. 2		. ī			.		.
BradfordBristol	15,525		: i	•	·		·		. 1	
Butler	15, 525 10, 273 23, 778 10, 632		. 5	1			i	1		
Canonsburg	10,632		. 1		. 1			.	. 5	
Carrick			. 1	1		· ·····	1 2		-	
Chester	11,516 58,030 14,515 13,804	[.	i	1		.[::::	i	1
Coatesville	14,515			.	. 1			.		
Connellsville			. 2		• • • • • •	•	· ····	-	-	· ·····
Dubois	13,681		. 2	1					.	
Duquesne	13,681 19,011 33,813		. 2			.	.		. i	
Easton	33,813		. 2		•	-		-	5	-
Harrisburg	93,372 75,917		. 3		. 2	1	i	1		
Homestead	. 1 20,452			 1	
Jeannette	10,627 67,327		1		• • • • • •	-	· ····	-	-	-
4 OTTHIS FOR IT	01,321	1	· 1	'			. '	.'		.1

CITY REPORTS FOR WEEK ENDED SEPTEMBER 2, 1922—Continued. DIPHTHERIA, MEASLES, SCARLET FEVER, AND TUBERCULOSIS—Continued.

	Popula-	Total deaths	Dipht	heria.	Mea	sies.	Scar feve	let er.	Tub culo	
City.	tion Jan. 1, 1920.	from all causes.	Cases.	Deaths.	Cases.	Deaths.	Cases.	Deaths.	Cases.	Deaths.
Pennsylvania—Continued.										
Lancaster	53,150		4				2		1	
Lebanon	24,643 16,713		2	• • • • • •		•••••••	ì	•••••		
McKee's Rocks	17, 469	•••••					···i		•••••	• • • • •
Nanticoke	17,469 22,614		1				ī			
New Castle	44,938		2							
New Kensington	11,987	•••••	1		1		• • • • • • •			
Norristown North Braddock	32, 319 14, 928				i		•••••	•••••		• • • • • •
Oil City					· · · · ·		i			
Olynhant	10,236 1,823,779 588,343 17,431 21,876		2							
Philadelphia Pittsburgh	1,823,779	366	30 23	2	46		16	1	77	33
Pottstown	17 421		1 23		15		14	• • • • •	6	
Pottstown Pottsville	21,876		2				•••••			
Punxsutawnev	10,311 107,784 137,783 24,726		l				i		l	[
Reading	107,784		6		2				1	
Scranton	137,783		4		·		;-		2	!
Shenandoan	12 429		1 2		· · · · · ·		1			ļ
SteeltonSunbury	13,428 15,721		î							1
Washington. West Chester	14.272		. ī		i				2	
Washington	21,480 11,717			·			2		1	
West Chester	11,717		3				1			
WIIKES-Darre	73,833 24,403		: i		1 1		l····i		1	F
Wilkinsburg Williamsport	36, 198						l i			
Woodlawn	12,495		i	1	4	1	2			
Woodlawn York	12,495 47,512		. 3	J	.]		6	ļ		
Rhode Island:	i	1 -	1	1	1	1	ł	l	1	ŀ
Cranston	29,407 10.077	3 2			-	·				• • • • • •
Cumberland (town) Newport	30.255	4							i	
Pawtucket	30, 255 64, 248	13								
Providence	237,595	58			. 1		. 1		.	-
South Carolina:	ŀ		١.	1	1	i	١.		١.	1
Charleston	67,957 37,524	26	. 1		-	·	1		1 1	1
ColumbiaGreenville	23,127	8	il i				5			J
South Dakota:	1 20,000	1 ~	-	1	1	1		1		1
Sioux Falls	25, 202	6		.	-	.			.	-
Tennessee:			١.	ŀ	1	1	١.	1	1	1
Chattanooga	57,895		5		i	-	3			-
Knovville	77,818 162,351 118,342	56		2	Ĭ		Ĭ		10	
Nashville	118,342	33					. 1			-
Texas:	i	1		1			ł	1	١.	1
Beaumont	40,422	12		-		-			1 2	
Corpus Christi	40, 422 10, 522 158, 976 77, 560 106, 482 44, 255 138, 276 10, 050 38, 500	37			-		i		: ī	' I
El Paso	77.560	22	:				.	-1		
El Paso. Fort Worth	106, 482	28	2	1	.		. 1		. 1	1
Galveston	44,255	12				-	•		-	-1
Houston	138,270	48					-	-	-	-1
Waco	38,500	10								
Utah:		1		1	1	1				·
Provo	10,303						. !			
Salt Lake City	118,110	21	1 2	:		-	- 1	٠	-	-
Vermont:	22,779	1 :	,	1	į.	1 .			.1	
Burlington Rutland	14,954		3							
Virginia:	1		1			1		1	1	1
Alexandria	18,060	1					: -···i		-	
Danville	21,539 30,070		}	<u> </u>	٠٠ ٠٠٠٠	-	-∣ '	٠	: i	
Lynchburg Norfolk	115 777	10	' }						. 1	
Petersburg	. 115,777 31.012	ii				: :::::		·	: -i	
Portsmouth	31,012 54,387 171,667	1 1	6 I 4	.			. 1	3		<u></u>
Richmond	. 171,667	4	11	ļ <u>-</u>	:-		. 1	· · · · ·	. 3	?
Roanoke	50,842	: 1	i 11	L I 1	٠		. 1	·		. '

CITY REPORTS FOR WEEK ENDED SEPTEMBER 2, 1922—Continued. DIPATHERIA, MEASLES, SCARLET FEVER, AND TUBERCULOSIS—Continued.

	Popula-	Total deaths	Dipht	heria.	Mea	sles.	Sca fev		Tul culo	
City.	tion Jan. 1, 1920.	from all causes.	Cases.	Deaths.	Cases.	Deaths.	Cases.	Deaths.	Cases.	Deaths.
Washington: Aberdeen Seattle Spokane Tacoma West Virginia: Bluefield Charleston Clarksburg Fairmont Huntington Morgantown Moundsville. Wheeling Wisconsin: Peloit Eau Claire Fond du Lac Janesville Kenosha La Crosse Madison Milwaukee Oshkosh Racine Sheboygan Superfor Waukesha West Allis	15, 337 315, 312 104, 437 96, 965 15, 282 39, 608 27, 889 17, 851 50, 177 12, 127 10, 660 23, 427 18, 293 40, 472 38, 378 457, 147 38, 378 457, 147 38, 593 39, 651 12, 558 39, 671 12, 558 39, 671	12 2 17 2 5 4 4 5 9	1 1 1 1 1 1 1 1 1 1 1 1 1 1 1 1 1 1 1		1 1 1 1 20 1 1 5		1 1 1 2 2 2 6 6 1 1 1 12 2 2 2 2 1 1 1 1		14 2 2 1 1 1 1 3	1
Wyoming: Cheyenne	13,829	0	ļ	ļ	ļ	ļ	ļ	ļ		

FOREIGN AND INSULAR.

PLAGUE RATS ON VESSEL.

Steamship "Legie"—At Hamburg—From Buenos Aires.

The finding of plague-infected rats on the steamship *Legie* from Buenos Aires, Argentina, was reported at Hamburg, Germany, July 29, 1922.

AUSTRALIA.

Plague-Infected Rat-Brisbane.

The finding of a plague-infected rat was reported at Brisbane, Australia, during the week ended July 29, 1922.

BRAZIL.

Leprosy-State of Sao Paulo.

According to information dated August 4, 1922, taken from the annual message of the President of the State of Sao Paulo, Brazil, data were being collected regarding the lepers in the State, preparatory to instituting measures for their care and for the prevention of further spread of the disease. The number of lepers in the State was estimated at about 1,000.

HAWAII.

Plague.

Under date of August 29, 1922, the occurrence of two fatal cases of plague was reported in Hawaii. The first case, which was bubonic in type, occurred at Honakaa in a Japanese, a stableman, and terminated fatally August 19. The second case was a Japanese school girl, a resident of Honakaa Mill, Hawaii. The case was pneumonic in type and terminated fatally August 24.

JAMAICA.

Alastrim.

During the four-week period ended August 26, 1922, 110 new cases of alastrim were reported in the Island of Jamaica. The two weeks ended August 19 and 26 showed the greatest number of cases, viz, 36 and 55, respectively.

(2337)

Typhoid Fever-Kingston and Vicinity.

During the same period, seven cases of typhoid fever were reported in Kingston and 55 cases in the surrounding country.

POLAND.

Communicable Diseases.

Communicable diseases were reported in Poland, exclusive of the districts of Brest-Litovsk and Minsk, but including the district of Wilno, as follows:

June 4-24, 1922.1

Disease	Cases.	Deaths.	Districts of highest mortality.
Cerebrospinal meningitis	26	9	Bialystok, Lemberg, Posen, and Wilno.
Cholera	8	3	Repatriation camp. Royno.
Diphtheria	173	12	Posen and Tarnopol.
Measles.	1,690	46	
Scarlet fever	715	76	Krakow, Lwow, and Stanisla- wow.
Smallpox	. 188	23	Nowogrodek and Stanislawow.
Tuberculosis	402	554	Lwow and Warsaw City.
Typhoid fever	810	49	Krakow, Lodz, Lwow, and Wolvn.
Typhus fever	2,224	132	Wolyn. Lublin and Polesia.
Typhus fever. Typhus, recurrent	2, 224 1, 973	39	Do.

June 25-July 1, 1922.

Cerebrospinal meningitis Cholera. Diphtheria: Measles. Scarlet fever. Smallpox. Tuberculosis. Typhud fever. Typhus fever. Typhus fever. Typhus recurrent.	56 328 200 30 123 221	2 2 4 6 19 9 154 19 50	Warsaw City. Volhynia. Kielce. Stanislawow and Volhynia. Stanislawow. Do. Warsaw City. Lodz. Stanislawow. Lublin.
---	--------------------------------------	--	---

¹ Public Health Reports, Aug. 18, 1922, p. 2032.

Botulism.

During the period June 4 to 24, 1922, 52 cases of botulism, with 4 deaths, were reported in Poland. Of these, three cases with two deaths occurred in the district of Posen. The remaining 49 cases were not reported according to locality. During the week ended July 1, 1922, five cases of botulism were reported; the locality of occurrence was not stated.

Reports Received During Week Ended September 22, 1922.1

The reports contained in the following tables must not be considered as complete or final, either as regards the list of countries included or the figures for the particular countries for which reports are given.

CHOLERA.

Place.	Date.	Cases.	Deaths.	Remarks.
	* * * * * * * * * * * * * * * * * * *	1 .		
China: Newchwang	July 27			Present. Stated to have bee
	1 -			imported from Shanghai.
Pootung	Aug. 3de			Present. About 75 deaths reported for pr
Woosung		l		vious week.
india:	July 2-8.		,	•
Bombay	July 30-Aug. 5	5	5	
Madras	do	ĭ	1	, · ·
Rangoon	July 23-Aug. 5	7	2	
Philippine Islands:	T-1- 20 A 5	Ι,	١,	
Manila Poland:	July 30-Aug. 5	1 *		
Rovno	June 11-24	. 8	3	Repatriation camp.
Do	June 25-July 1		2	Do.
Straits Settlements:	Tester 16 00			and the second s
Singapore	July 16-22		1	
Syria: Aleppo	Aug. 13-26	.	.	Present in interior.

PLAGUE.

Algeria: Oran	Aug. 11-20		2	
Australia: Brishane	July 23-29			One plague rat.
British East Africa: Kenya Colony				July 9-15, 1922: Deaths, 14.
Colombo	July 23-Aug. 5	4	5	
China: Foochow	July 9–22			Present. Jan. 1-Aug. 10, 1922: Cases, 42
City— Alexandria	Aug. 22	1		deaths, 195.
Port Said		3	3	
Minieh	Aug. 19	1	1	
lawaii: Honakaa Honakaa Mill	Aug. 19 Aug. 24	1 1	1 1	Japanese; bubonic. Japanese; pneumonic.
ndia: Bombay	July 2-8	5	3	Surrounding country: Cases, 2
Madras Presidency Rangoon	July 30-Aug. 5 July 23-Aug. 5	280 86	191 75	
taly: Naples	July 18–25	4		Occurring in suburbs, vis, Torre Annunziata, July 18- 3 cases; San Giovanni a Tedu cio, July 25, 1 case.
Peru			.	July 1-31, 1922: Cases, 63; deat
Senegal: Dakar	July 1–31	2	2	
On vessel: S. S. Legie	July 29	ļ		At Hamburg, Germany. Place rats found. Vessel from Buer Aires, Argentina.

¹ From medical officers of the Public Health Service, American & asuls, and other sources.

Reports Received During Week Ended September 22, 1922—Continued. SMALLPOX.

Place.	Date.	Cases.	Deaths.	Remarks.
Arabia:				4
Aden	Aug. 6-12		1	
Brazil:	1			
Rio de Janeiro British East Africa:	July 30-Aug. 12	9	3	
Kenya Colony	71 16. 60	••••••	• • • • • • • • • • • • • • • • • • • •	July 9-15, 1922: Deaths, 5.
Dar es Salaam	July 16-22	1		
anada: Ontario— London	Aug. 26-Sept. 2	1		•
Toronto	do	i		
gypt:		•		
Alexandriareat Britain:	Aug. 6-12	1	1	
London	Aug. 13-19	1		
ndia:	_			•
Bombay	July 2-8	3		
Calcutta	July 30-Aug. 5	1	1	
Madras	do	54	17	
Rangoon	July 23-Aug. 5	. 4	3	
ava; West Java—				
Batavia	July 22-28	11		Province.
lalta	July 22-28			June 1-30, 1922: Cases, 2.
exico:				June 1-30, 1922. Cases, 2.
Mexico City	July 23-Aug. 5	30	•••••	Including municipalities in Fe
oland				eral District. June 4-24, 1922: Cases, 16 deaths, 23. June 25-July 1, 1922: Cases, 3 deaths 0
Do				June 25-July 1, 1922: Cases, 3 deaths, 9.
ortugal: Lisbon	Aug. 6-19	25	8	
Lisbon Portuguese East Africa: Lourenco Marques	July 23-29			
pain: Seville	Aug. 15-27		13	
yria: Damascus	Aug. 1-7			. de-
'ugoslavia: Croatia-Slavonia—				
Zagreb	Aug. 6-12	1		
on vessel: S. S. Montoro	July 8	. 1		At Darwin, Australia. Ves
				I left Gingenore Inne 99 for D
			·	win via Java ports. Ca Chinese, developed July Case landed at quarantii vessel proceeded in quaranti
*				vessel proceeded in quaranti to Sydney, via northern por
		<u>!</u>	<u> </u>	<u> </u>
	TYPHUS	FEVE	R.	
lustralia: Brisbane	Trales 0, 15	١.		
Brisbane Egypt: Alexandria	July 9-15	1		
Port Said	Aug. 2–8 Aug. 13–19	1	2 2	
lexico:	g. 10-18	1	1 2	1
Mexico City	July 23-Aug. 5	32		Including municipalities in Fe eral District.
Vorway:	1		1	oran District.
Christiania	Aug. 15	. 1	1	1
Palestine:		1 -	1	
Jerusalem	. Aug. 15-21	. 1	 	
oland		· · · · · · · ·		June 4-24, 1922: Cases, 2,2 deaths, 132. Recurrent typh
_	1	1	1	U8563, 1.973; deaths, 39.
Do	· ····	· · · · · ·	· ····	June 25-July 1, 1922: Cases, 6 deaths, 50. Recurrent typh Cases, 538; deaths, 17.
	i '	1	1	Cases, 538; deaths, 17.
Portugal:	1	1 .	1 .	
Oporto.	. Aug. 13–19	. 1	1 1	I

Reports Received from July 1 to September 15, 1922.

CHOLERA.

Place.	Date.	Cases.	Deaths.	Remarks.
hina: Amoy Shanghai	May 14-June 24 June 25-July 31	1 198	4	Aug. 1-6: Cases, 1, foreign; deaths, 11, Chinese. July 29: Stated to be 250 cases in Chinese isolation
Tientsin	July 25	2	2	hospital. Foreign concession.
Athens. Saloniki.	June 29 June 7-17	30 30	. 11	At quarantine station, among passengers from vessel carrying Russian refugees:
ndiaBombayCalcuttaDoMadras.	Apr. 23–June 17 Apr. 23–June 24 June 25–July 29 May 21–June 17	12 536 39 3	5 378 38 1	Feb. 25-June 17, 1922: Deaths, 32,649. (Report for week ended Feb. 25, 1922, not received.)
Do	July 16-29. May 7-June 24 June 25-July 22	3 116 79	65 49	
Manila Do Province	May 21-June 24 June 25-July 29	8		
Bataan Batangas Do. Bulacan Camarines Sur Laguna	May 26-June 24 June 25-July 8	1 15 5 1 1	11 3 1 1	
Marinduque Mindoro Nueva Ecija	June 25-July 1 Apr. 23-29	3 1 1 6	3 1 5	
Pampanga. Do. Pangasinan Rizal. Tariac	Apr. 16-June 24. June 25-July 8. June 18-24. Apr. 2-June 24. May 21-June 10.	1 3 3 4	1 1 1 4	
Poland: Rovno Do Zamosc	Jupe 10-16	.] 33	. 2 8 1	
Rumania: Crangasi				To July 31, 1922: Cases, 1 deaths, 6. First case in soldi from frontier on Dniester Rive Crangasi, a suburb of Bucha est.
Province— Bessatabia— Cobusea. Codaeshti Orhei	July 24	. 1		Reported Aug. 11. Prefecture. Choices reports
		1	1.	Aug. 11 among troops in gar son.
Siam: Bankok	. Apr. 30-June 17 July 2-15.	. 15		
DoSyria: Aleppo	May 27-June 3	<u>.</u>		A few cases in interior. Present in interior.
On vessel: S. S. Chios	. July 16	1		At Kavak quarantine static Bosporus, from Novorossy a Russian Black Sea po Case occurred in a recogniz carrier. Vessel carried re gees for Saloniki, Greece. E bodies buried at sea, 12 land at Kavak during stay.

¹ From medical officers of the Public Health Service, American consuls, and other sources.

Reports Received from July 1 to September 15, 1922—Continued. PLAGUE.

Place.	Date.	Cases.	Deaths.	Remarks.
Algeria:				•
Oran	Aug. 1-10		1	
Asia Minor:		3		
Smyrna	May 28-June 17 June 30-Aug. 12	6	1	District.
Australia:			_	
New South Wales-	June 1-15	2		Apr. 9 Tune 10, 1000, 10 -1-
Sydney	June 1-15			Apr. 2-June 10, 1922: 19 plague infected rats found.
Alores:				
St. Michaels Island	June 25-July 22	18	3	At Arrifes and Ribeira, about 9 miles from port of Pont
			l	Delgada.
Brazil: • Bahia	June 11-17	1		May 7-June 4: Rodent; occur
Bahia Pernambuco	May 7-13	1		ring in one section of the city
Porto Alegre	May 7-13 July 30-Aug. 5	1		Many dead rats found.
British East África: Kenya Colony				Mar. 1-May 31, 1922: Cases, 18
Kenya Colony Nairobi	Feb. 1-28	15	15	deaths, 172.
Ceylon; Colombo	May 6-June 24	13	10	Plague rats, 5.
Do	June 25-July 22	9	8	Plague rats, 9.
China:				1
Amoy Do	May 7-June 24		87 76	May 20: From 10 to 20 death reported daily. July 16-2
Canton. Foochow.	June 25-July 15 May 1-June 30	28	23	i Present.
Foochow	May 7-June 10	5	4	June 17-24: Present. June 2
			ŀ	in foreign physicians.
Do	July 2-8	2		Mildly epidemic; 2 fatal case in foreign physicians. June 25-July 1, 1922: Prevalen
Hongkong Do	June 4-24 June 25-July 29	1 1/0	104 79	
Ecuador:	1 .	1		
Guayaquil	June 1-15			Rats found infected, 16; exan
Do	July 1-31			ined, 3,400. Rats examined, 9,200; found in
			1	fected 6.
Egypt City				Jan. 1-June 29, 1922: Cases, 28 deaths, 120. Jan. 1-Aug. 1
Alexandria	June 1-28 July 2-Aug. 10	21	6	1922: Cases, 414; deaths, 185.
Do Port Said	July 2-Aug. 10 June 12-25	13	5 5	Septicemic, 1.
Do	July 2-Aug. 10	24	18	Foreign cases, 2; deaths, 2.
Suez. Do	May 24–June 25 July 10–Aug. 8	. 7	6	1
D0	July 10-Aug. 8	3	2	Aug. 5: One case imported fro Mauritius on S. S. Dumbea.
Province—			_	
Assiout	May 30-June 23	14	8 3	Septicemic, 1.
DoBenisouef	May 26-June 30	19	7	
Do	July 2-Aug. 7	28 8	13	
Fayoum	July 2-20	13	4 3	
Do. Gharbieh.	May 26-June 30	37	13	1
Do Menoufieh	May 30-June 23. July 11-Aug. 5. May 26-June 30. July 2-Aug. 7. June 3-29. July 2-20. May 26-June 30. July 2. July 20. June 2-29.	3	i	•
minien	June 2-29	24	7	<u> </u>
Do	July 14-Aug. 9	. 15	6.	
Greece: Patras	Apr. 24-June 25	5	3	
Hawaii:	1 -	1	1	1
Hamakua	June 30-July 4	. 1	1	At Kalopa Homesteads. Cas Hawaiian.
Do	July 8	.	.]	Hamakua Mill Co. One plag
	· -	1	1.	Hamakua Mill Co. One plag rat trapped; found positiv July 14, 1922.
Honakaa	Aug. 12			
Kalopa	Aug. 12	i	1	Contact with case at Kalo Homesteads, July 4. One plague rat trapped Paauhau Gulch, June 29; four
Paauhau	June 30	1		Homesteads, July 4.
- trouverte	vane 00		1	Paauhau Gulch, June 29; four
Desvile	T1- 7	1		positive, June 30, 1922.
PaauiloPohakea	July 7	2	$\begin{vmatrix} 1 \\ 2 \end{vmatrix}$	I AT Pongres Jananese.
_ · · · · · · · · · · · · · · · · · · ·	1148.1 10	1 -	1 -	Aug. 1, Japanese child: case ported positive for plague Au 6, 1922. Form, pneumon

Reports Received from July 1 to September 15, 1922—Continued PLAGUE—Continued.

Place.	Date.	Cases.	Deaths.	Remarks.
Iawaii – Continued.	Tulas 10	1	1	Hamailan Danastad maiding
Pohakuhaku	July 12	•	1	Hawaiian. Reported positive, July 19.
ndia			• • • • • • • • • • • • • • • • • • • •	Apr. 23–June 17,1922: Cases, 6,075, deaths, 4,642. June 25–July 8, 1922: Cases, 501; deaths, 375.
Bombay	Apr. 23-June 24 June 25-July 1 Apr. 23-June 24 June 25-July 22. May 23-June 24 June 25-July 8	168	123	deaths, 4,642. June 25-July 8,
Do	June 25-July 1	5 56	. 3 54	1922: Cases, 501; deaths, 375.
Calcutta	June 25-July 22	ïĭ	11	
Karachi	May 23-June 24	59	55	•
Do	June 25-July 8	-3	3	•
Madras Presidency	May 21-June 24 June 25-July 29	74 225	36 126	
DoRangoon	May 6-June 24	175	161	* * *
Do	June 25-July 29	125	116	
ndo-China: Saigon	Apr. 23-June 24	30	21	
taly: Catania	June 17	1		
apan: Osaka	July 11-20	7	6	Reported as having occurred dur
USBAR				Reported as having occurred dur- ing past month, cases, 9 deaths, 8.
8∨8		l	1	Month of April, 1922: Report
8 va				
			1	413; deaths, 495. May 1-3; 1922: Cases, 293; deaths, 316 occurring in 6 Provinces. July 1-30, 1922: Cases, 222; death 259; occurring in 5 Provinces.
	1	l i	1	occurring in 6 Provinces. Jun
East Java— Soerabaya	May 7-June 24	3	3	1-30, 1922: Cases, 222; death
Soerakarta—		1	l .	259; occurring in 5 Provinces.
Keporen	May 20			Epidemic.
fadagascar:	1		1	
Tananarive Province Anketrina	May 4		. 1	Native village; disease stated
Augenius		1.	1	have been present since about Apr. 27, 1922. (Name of local
		ľ	١.	ity corrected.)
	Aug. 21	1	1	Present.
Tamatave Tananariye	May 29-June 18	2	1	
Mesopotamia:	1	1	1	
Bagdad	Apr. 1-June 30	. 268	188	1
Mexico:	June 30		.l	One plague-infected rat.
Vera Cruz Palestine:	* tano oo		1	7 7
Terusalem	July 4-Aug. 14	. 32	1 2	In native quarter of Jaffa. May 1-15, 1992: Cases, 36; death 19. June 1-30, 1922: Cases, 8
Peru		-	-	10 June 1-30, 1922; Cases, 5
	İ		1	deaths, 15.
Philippine Islands:	1		1	
Manila	June 3	. 1	1	
		ļ	I	China.
Portugal:	July 31-Aug. 6	1	_ 1	l.
Lisbon Portuguese West Africa:	oury or mag. o	1	1:	
Guinea	.		-	Reported present, Aug. 24, 192
Senogal: Dakar	Toma 1 20	. 1		
	June 1-30	- -	1	1
Siam: Bangkok	Apr. 30-June 3			3
Do	July 2-15	. 2	3 3	2
Straits Settlements:	Apr. 30-June 24	1 .	3 9	9
Singapere				i ·
Syria:	1			1
Beirut	. July 30	-	2	••
Tunis:	June 30-July 27.	1 ,	3	1
Tunis	Julie 30-July 21	٦ '	1	
Union of South Africa: Orange Free State—			1	One doed please infested and
Grootkom Farm	. May 7-13		·· ·····	One dead plague-infected rod found. Locality adjoins T cart's Berg Farm, on wh plague-infected mouse found preceding week.
				cart's Berg Farm, on wh
		1		plague-infected mouse
	1	i	1	found preceding week. Plague-infected wild rod
	May 14-20	1		" LINKROTHICKOR AND
Rendezvous Ry. Sta	- may 17-20			found near.

Reports Received from July 1 to September 15, 1922—Continued.

PLAGUE—Continued.

Place.	Date.	Cases.	Deaths.	. Remarks.
On vessels:				
S. S. Ardeola	June 25-July 8			At Liverpool. Four plague-in- fected rats found dead. Vessel from Las Palmas, Canary Is-
S. S. Dumbes	Aug. 5	1		lands, June 26, 1922. At Suez, Egypt, from Island of Mauritius. Patient ill two
	1			days before arrival. Declared
Greek vessel	July 19			positive Aug. 6. At Messins, Italy. Cases on board. Vessel not allowed to enter.
S. S. Southgate	May 30	1		At Thursday Island quarantine, Australia. Vessel left Calcutta May 2: Rangoon, May 9. Vessel
S. S. Taisang	June 1-3	1	1	sel badly rat infested. At Manila, P. I., from Amoy, China. Patient landed at Ma- nila June 1, 1922. The Taisang
				was 2½ days en route direct from Amoy.
	SMAL	LPOX.		
Arabia:	I	Ī		
Aden Do	May 7-June 24 July 2-Aug. 5	69 38	21 20	
Argentina: Rosario Asia Minor:	June 1-30	ļ	3	• • • • • • • • • • • • • • • • • • • •
Smyrna Do	May 14-June 24 June 25-July 15	12		In district. Do.
Bolivia: La Paz Brazil:	Mar. 1-Apr. 30	97	16	•
Bahia. Para	June 25-July 1 May 29-June 25	8	1	•
Do Rio de Janeiro Do		199 48 48	1 12 8	
Sao Paulo British East Africa	Apr. 10-June 11	3	10	A 1 W 01 1000 G 10
Kenya Colony Dar es Salaam Nairobi	Apr. 16-June 10 Mar. 1-31	26 22	2	Apr. 1-May 31, 1922: Cases, 10.
Zanzibar Do	May 1-June 10 June 24-July 1	36	6	
Alberta— Calgary	June 18-24	1		
Manitoba— Winnipeg	. May 6-June 17	1		
New Brunswick— Kent County Madawaska County	June 25-July 1 June 4-17	2		
Ontario— Fort William and Port Arthur.	ı	1		
Hamilton North Bay	July 30-Aug. 12 Jume 3-17	. 2		
Do Ottawa Do	. July 16-Aug. 12	17		
Toronto Saskatchewan—	. June 18-Aug. 19	. 8		
Saskatoon	. Aug. 20-26	į.		
DoChile	May 14-20 July 16-22	. 1		Prevalent, July 3, 1922, through
Concepcion	Mar. 14-June 20 June 27-July 31		. 71 17	out southern Provinces.

Reports Received from July 1 to September 15, 1922—Continued.

SMALLPOX-Continued.

Place.	Date.	Cases.	Deaths.	Remarks.
Chile-Continued.				
Quillon				In Concepcion Province; epidemic in May, 1922, with 60 reported cases. To June 5, epidemic.
Do	June 27-July 8			Epidemic.
Sen Petricio	June 27-July 8 May 16-22 May 22-June 24	13		
Talcahuano	May 22-June 24 June 25-July 30	33	19	May 16-22, 1922: Present.
Do Temuco	June 25-July 30			Province of Cautin; epidemic in
Valparaiso	Mar. 26-June 19		115	May, 1922. Incomplete; several districts met
Do	June 25-July 30		46	reporting.
China:	1 · 1			Present June 18-24: 1 death.
Amoy Do	May 7-20			Present June 18-24; 1 death.
Antimg	July 16-22. May 29-June 18 July 3-16. May 28-June 24	4		
Do	July 3-16	. 5		*
Chungking	May 28-June 24			Present.
Do	June 25-July 29			Do.
Foochow	May 14-20	1		,
Hankow	June 25-July 1 May 14-June 24	1 41	32	•
Hongkong	July 16-22	2	32	
Do Manchuria—	1		_	
Dairen	May 15-June 18 June 26-July 17 May 22-28	4	1	
Do	June 26-July 17	l ã	ī	
Harbin	May 22-28	ī		W.T
Mukden	June 18-24	l		Present.
Do	July 16-22		.	Do.
Nanking	May 7-June 24			Do.
Do	June 25-July 29 May 22-28			Do.
Shanghai	. M8V ZZ-Z8	. 1		Native.
Tientsin	May 14-20			Present.
Tsingtau	. May 9-June 18	. 4	3	Including leased territory of Kla-
	,		1	ochow, Japanese population along Shantung Raffway and Japanese residents, Tsinan.
Do	June 26-July 30	. 5	. 3	Do.
Do Chosen (Korea):	1	1	1	
Chemulpo	May 1-31	. 1		
Fusan	May 1-June 30	. 147		1
Do	. July 1-31	. 1		
Seoul	. May 1-June 30	.1 26	5	
Do	. July 1-31	. 23	8	
Cuba:			1	Reported for Prestori.
	T 10 04			
Antilla	. June 18-24	. 1		Tesported for 1 restori.
Cienfuegos	June 24-July 1			Reported for Treston.
Cienfuegos	June 24-July 1 June 1-30	ī		
Cienfuegos	June 24-July 1	ī		
Cienfuegos	June 24-July 1 June 1-30 Aug. 5	ī		Present. Aug. 23: Epidemic. Island in Leeward Islands. City and country. Corrected re
Cieníuegos Santiago Domenica.	June 24-July 1 June 1-30 Aug. 5	. 167	2	Present. Aug. 23: Epidemic. Island in Leeward Islands. City and country. Corrected report. City and district. Corrected re
Cienfuegos Santuago Domenica Dominican Republic: San Pedro de Macoris Do	June 24-July 1 June 1-30	. 167 . 216	2	Present. Aug. 23: Epidemic. Island in Leeward Islands. City and country. Corrected re- port. City and district. Corrected re- port.
Cienfuegos Santiago	June 24-July 1 June 1-30 Aug. 5 May 21-June 24	. 167 . 216	2	Present. Aug. 23: Epidemic. Island in Leeward Islands. City and country. Corrected re- port. City and district. Corrected re- port.
Cienfuegos Santiago Domenica Dominican Republic: San Pedro de Macoris Do Santo Domingo Do	June 24-July 1 June 1-30 Aug. 5 May 21-June 24 June 25-Aug. 11 June 4-24 June 25-July 29	. 167 216 . 22	2 2 4	Present. Aug. 23: Epidemic. Island in Leeward Islands. City and country. Corrected report. City and district. Corrected report. Including vicinity. July 30-Aug. 5, 1922: A few cases
Cienfuegos Santiago Domenica Dominican Republic: San Pedro de Macoris Do Santo Domingo Do Ecuador:	June 24-July 1 June 1-30	. 167 216 . 22	2 2 4	Present. Aug. 22: Epidemic Island in Leeward Islands. City and country. Corrected re- port. City and district. Corrected re- port. Including vicinity. July 30-Aug. 5, 1922: A few cases
Cienfuegos Santiago. Dominican Republic: San Pedro de Macoris Do. Santo Domingo. Do Ecuador: Guayaquii.	June 24-July 1 June 1-30 Aug. 5 May 21-June 24 June 25-Aug. 11 June 4-24 June 25-July 29 July 16-31	. 167 216	2 2	Present. Aug. 22: Epidemic Island in Leeward Islands. City and country. Corrected report. City and district. Corrected report. Including vicinity. July 30-Aug. 5, 1922: A few cases city and vicinity.
Cienfuegos Santago Domenica Dominican Republic: San Pedro de Macoris Do Santo Domingo Do Ecuador: Guayaquil Egypt: Alexandria	June 24-July 1 June 1-30 Aug. 5 May 21-June 24 June 25-Aug. 11 June 4-24 June 25-July 29 July 16-31	. 167 216	2 2	Present. Aug. 22: Epidemic Island in Leeward Islands. City and country. Corrected report. City and district. Corrected report. Including vicinity. July 30-Aug. 5, 1922: A few cases city and vicinity.
Cienfuegos Santiago Domenica Dominican Republic: San Pedro de Macoris Do	June 24-July 1 June 1-30 Aug. 5 May 21-June 24 June 25-Aug. 11 June 4-24 June 25-July 29 July 16-31	. 167 216	2 2	Present. Aug. 22: Epidemic Island in Leeward Islands. City and country. Corrected report. City and district. Corrected report. Including vicinity. July 30-Aug. 5, 1922: A few cases city and vicinity.
Cienfuegos Santago Domenica Dominican Republic: San Pedro de Macoris Do Santo Domingo Do Ecuador: Guayaquil Egypt: Alexandria Cairo. Port Said	June 24-July 1. June 1-30. Aug. 5. May 21-June 24. June 25-Aug. 11. June 4-24. June 25-July 29. July 16-31. July 23-29. Apr. 30-May 20. May 7-June 17.	. 167 216	2 2 1 1 1 2 2 2 2 2 2 2 2 3 3 4 3 5 4 3 5 4 3 5 6 5 6 6 6 6 6 6 6 6 6 6 6 6 6 6 6 6	Present. Aug. 22: Epidemic Island in Leeward Islands. City and country. Corrected report. City and district. Corrected report. Including vicinity. July 30-Aug. 5, 1922: A few cases city and vicinity.
Cienfuegos Santiago Domenica Dominican Republic: San Pedro de Macoris Do. Santo Domingo Do. Ecuador: Guayaquil Egypt: Alexandria Cairo. Port Said Finland.	June 24-July 1. June 1-30. Aug. 5. May 21-June 24. June 25-Aug. 11. June 4-24. June 25-July 29. July 16-31. July 23-29. Apr. 30-May 20. May 7-June 17. June 1-30.	167	2 2	Present. Aug. 22: Epidemic Island in Leeward Islands. City and country. Corrected report. City and district. Corrected report. Including vicinity. July 30-Aug. 5, 1922: A few cases city and vicinity.
Cienfuegos Santiago Domenica Dominican Republic: San Pedro de Macoris Do. Santo Domingo Do. Ecuador: Guayaquil Egypt: Alexandria Cairo Port Said Finland. Do.	June 24-July 1. June 1-30. Aug. 5. May 21-June 24. June 25-Aug. 11. June 4-24. June 25-July 29. July 16-31. July 23-29. Apr. 30-May 20. May 7-June 17-30. July 1-15.	. 167 216	2 2 2 2 2 2 2 2 2 2 2 2 2 2 2 2 2 2 2 2	Present. Aug. 22: Epidemic Island in Leeward Islands. City and country. Corrected report. City and district. Corrected report. Including vicinity. July 30-Aug. 5, 1922: A few cases city and vicinity.
Cienfuegos Santago Domenica Dominican Republic: San Pedro de Macoris Do Santo Domingo Do Ecuador: Guayaquil Egypt: Alexandria Cairo. Port Said Finland. Do	June 24-July 1. June 1-30. Aug. 5. May 21-June 24. June 25-Aug. 11. June 4-24. June 25-July 29. July 16-31. July 23-29. Apr. 30-May 20. May 7-June 17. June 1-30.	. 167 216	2 2 3 4 4 2 2 3 3 2 2 2 3 3 3 3 3 4 3 3 3 3	Present. Aug. 22: Epidemic Island in Leeward Islands. City and country. Corrected report. City and district. Corrected report. Including vicinity. July 30-Aug. 5, 1922: A few cases city and vicinity.
Cienfuegos Santiago Domenica Dominican Republic: San Pedro de Macoris Do. Santo Domingo Do. Ecuador: Guayaquil Egypt: Alexandria Cairo Port Said Finland Do. Fiume Do.	June 24-July 1. June 1-30. Aug. 5. May 21-June 24. June 25-Aug. 11. June 4-24. June 25-July 29. July 16-31. July 23-29. Apr. 30-May 20. May 7-June 17. June 1-30. July 18-15. June 13-19. July 10-16.	167	2 2 2 2 2 1 1 1 1 1 1 1 1 1 1 1 1 1 1 1	Present. Aug. 22: Epidemic Island in Leeward Islands. City and country. Corrected report. City and district. Corrected report. Including vicinity. July 30-Aug. 5, 1922: A few cases city and vicinity.
Cienfuegos Santiago Domenica Dominican Republic: San Pedro de Macoris Do. Santo Domingo Do. Ecuador: Guayaquil Egypt: Alexandria Cairo Port Said Finland Do. Fiume Do. France: Paris.	June 24-July 1. June 1-30. Aug. 5. May 21-June 24. June 25-Aug. 11. June 4-24. June 25-July 29. July 16-31. July 23-29. Apr. 30-May 20. May 7-June 17. June 1-30. July 1-30. July 1-30. July 1-15. June 13-19.	167	2 2 2 2 2 1 1 1 1 1 1 1 1 1 1 1 1 1 1 1	Present. Aug. 22: Epidemic. Island in Leeward Islands. City and country. Corrected report. City and district. Corrected report. Including vicinity. July 30-Aug. 5, 1922: A few cases city and vicinity.
Cienfuegos Santago Domenica Dominican Republic: San Pedro de Macoris Do Santo Domingo Do Ecuador: Gusyaquil Egypt: Alexandria Cairo. Port Said Finland Do Fiume Do France: Paris. Great Britain:	June 24-July 1. June 1-30. Aug. 5. May 21-June 24. June 25-Aug. 11. June 4-24. June 25-July 29. July 16-31. July 23-29. Apr. 30-May 20. May 7-June 17. June 1-30. July 18-15. June 13-19. July 10-16.	167	2 2 2 2 2 1 1 1 1 1 1 1 1 1 1 1 1 1 1 1	Present. Aug. 23: Epidemic. Island in Leeward Islands. City and country. Corrected report. City and district. Corrected report. Including vicinity. July 30-Aug. 5, 1922: A few cases city and vicinity.
Cienfuegos Santiago Domenica Dominican Republic: San Pedro de Macoris Do. Santo Domingo Do. Ecuador: Cauyaquil Egypt: Alexandria Cairo. Port Said Finland. Do. Fiume Do. France: Paris.	June 24-July 1. June 1-30. Aug. 5. May 21-June 24. June 25-Aug. 11. June 4-24. June 25-July 29. July 16-31. July 23-29. Apr. 30-May 20. May 7-June 17. June 1-30. July 18-15. June 13-19. July 10-16.	167	2 2 2 2 2 1 1 1 1 1 1 1 1 1 1 1 1 1 1 1	Present. Aug. 23: Epidemic. Island in Leeward Islands. City and country. Corrected report. City and district. Corrected report. Including vicinity. July 30-Aug. 5, 1922: A few cases city and vicinity.
Cienfuegos Santago Domenica Dominican Republic: San Pedro de Macoris Do Santo Domingo Do Ecuador: Gusyaquil Egypt: Alexandria Cairo. Port Said Finland. Do Fiume. Do France: Paris. Great Britain: Halifax	June 24-July 1. June 1-30. Aug. 5. May 21-June 24. June 25-Aug. 11. June 4-24. June 25-July 29. July 16-31. July 23-29. Apr. 30-May 20. May 7-June 17. June 1-30. July 18-15. June 13-19. July 10-16.	167	2 2 2 2 2 1 1 1 1 1 1 1 1 1 1 1 1 1 1 1	Present. Aug. 22: Epidemic. Island in Leeward Islands. City and country. Corrected report. City and district. Corrected report. Including vicinity. July 30-Aug. 5, 1922: A few cases city and vicinity. Outbreak reported under date of June 17, 1922.
Cienfuegos Santago Domenica Dominican Republic: San Pedro de Macoris Do. Santo Domingo Do Ecuador: Gusyaquil Egypt: Alexandria Cairo. Port Said Finland Do Fiume Do France: Paris. Great Britain:	June 24-July 1. June 1-30. Aug. 5. May 21-June 24. June 25-Aug. 11. June 4-24. June 25-July 29. July 16-31. July 23-29. Apr. 30-May 20. May 7-June 17. June 1-30. July 1-15. June 13-19. July 10-16. June 1-10.	167	2 2 2 2 2 1 1 1 1 1 1 1 1 1 1 1 1 1 1 1	Present. Aug. 22: Epidemic. Island in Leeward Islands. City and country. Corrected report. City and district. Corrected report. Including vicinity. July 30-Aug. 5, 1922: A few cases city and vicinity.

Reports Received from July 1 to September 15, 1922-Continued.

SMALLPOX-Continued.

Place.	Date.	Cases.	Deaths.	Remarks.
Great Britain—Continued. Sheffield	May 28-June 17 June 18-24	5 2		
Greece: Saloniki	May 1-June 25	3	1	
Do	July 17-23 May 26	12	1 5	
Cape Haitien Plaine du Nord	June 11–17do	1		Vicinity of Cape Haitien.
India Bombay Calcutta Do Karachi Do	Apr. 23-June 24 do. June 25-July 29 May 23-June 24 July 16-Aug. 1	38 84 14 35 14	17 67 11 9 4	Feb. 26-Mar. 25, 1922: Deaths, 1,162 (date of report corrected). Mar. 26-May 20, 1922: Deaths, 6,015. June 4-17: Cases, 1,941; deaths, 651.
Madras Do Rangoon	May 14-June 24 July 2-29 May 7-June 24	207 180 37	94 91 16	June 19-25: Cases, 30; deaths, 15.
Japan: Kobe	July 2-22	21 2	6	July 9-15: Cases, 3; deaths, 1.
Taiwan Island Do Yokohama Do	June 19-25 June 11-30 July 22-Aug. 10 May 29-June 25 June 26-July 20	26 27 4 48	3 4 2 8	
Java: West Java— Batavia Do	Apr. 28-June 30 July 9-21	20 7	3	City and Province.
Luxemburg. Malta Mesopotamia: Bagdad.	June 15-30	1 4 36	40	
Mexico: Chihuahua Guadalajara	June 22-July 2 May 1-31	1	1	
Do	June 27-July 3		1	Estimated cases, 4 to 10. Estimated. Including municipalities in Federal District. Report, June 11-
Do	June 25-July 22	1		17, not received. Including municipalities in Federal District.
Nogales San Luis Potosi Torreon		_!	3 7 1	State of Sonora.
PanamaColon	July 1-31	2	.	July 1-31, 1922: Cases, 4, of which 1 in nonresident and not locally reported.
Panama	do	. 1		May 1-15, 1922: Cases, 5; deaths, 4. June 1-30, 1922: Cases, 16; deaths, 7.
Poland Portugal:	34	ļ	·	Mar. 26-June 3, 1922: Cases, 1,022; deaths, 218.
LisbonDo	May 29-June 25 June 26-Aug. 6	. 6	8 31	
Portuguese West Africa: Angola— Loanda	. June 25-July 1		. 1	
Russia: Esthonia. Lettonia Senegal:	May 1-June 30dodo	. 6		
Dakar	June 1-30 June 22-28	. 4	. 4	
Do Corunna Huelva	June 29-July 5 June 11-17 Apr. 1-June 30 June 11-17			
Seville	June 11-17 June 18-July 30 May 21-27		. 87	. Week ended June 11: Many cases.

Reports Received from July 1 to September 15, 1922—Continued.

SMALLPOX-Continued.

Place.	Dat .	Cases	Deaths.	Remarks.
Straits Settlements: Singapore	Apr. 30-June 5	11	2	
Switzerland:	May 28-Tuna 2	1		
Basel	May 14-20	1		***
Do Lucerne	July 9-Aug. 5 July 1-31	1	<u> </u>	•
Zurich	Apr. 23-June 24 June 25-Aug. 12	9 23		
Syria:	_	ے ح		
Aleppo	June 4-24 June 18-24		2	Present.
Do	June 25-July 23	7	2	
Tunis: Turkey:	July 17-23	1		100 miles 100 mi
Constantinople	May 21-June 24	21 12	6 2	
Do Union of South Africa	June 25-July 29	12	2	Apr. 1-June 30, 1922: Cases, 173; deaths, 12 (colored); white,
				Cases, 36.
Cape Province			1	Apr. 1-June 30, 1922: Cases, 87; deaths, 3 (colored); white, 6
Do	June 4-17			cases. Outbreaks.
Do	. June 25-July 15			Do
Natal	July 9-15	· · · · · · ·		Apr. 1-May 31, 1922: Cases, 20; deaths, 8 (colored); white, 20 cases.
Orange Free State			-	May 1-31, 1922: Cases, 12; deaths, 1 (colored).
Do	June 4-27	67	4	Outbreaks.
Southern Rhodesia Do	June 29-July 12	29		A 1 Toma 20 1000; Cones 54
Transvaal	•	· ·····	1	Apr. 1-June 30, 1922: Cases, 54 (colored); white, 10 cases.
Do	June 4-17			Outbreaks. Do.
Do Johannesburg	July 9-15 May 1-31	.]	i	
Virgin Islands: St. Thomas	June 5–18	.l	1	from Dominican Republic.
Yugoslavia				Sept. 4-24, 1921: Cases, 11; deaths,
Croatia-Slavonia— Zagreb Serbia	June 4-10		·	Oct. 23-29, 1921: Cases, 5.
Belgrade On vessels:	June 11-17	1	i	
S. S. Changsha	May 11		1	At Hongkong, China. Case landed from vessel; patient, intending passenger. Vessel proceeded to Australian ports. At see, en route to Durhan, S. A., from Sydnoy, Australia. (Public Health Reports, June
•	1 .			proceeded to Australian ports.
S. S. Comeric	do	·•	1	S. A. from Sydney, Australia.
				(Public Health Reports, June 23, 1922, p. 1555.)
Schr. Fancy Me	May 28			(Public Health Reports, June 23, 1922, p. 1555.) At St. Thomas, Virgin Islands. From San Pedro de Macoris. Dominican Republic. One case
•				Dominican Republic. One case removed to quarantine June 5
	1			died Tune 18.
8. S. Shelley	Apr. 19		1	At sea, en route from Hongkong Vessel left Hongkong Apr. 17. Arrived Thursday Island quar-
		-		l onting Augtralia, ADL, 25, 1922
	1	1	İ	Case, member of crew; type
G G GA Albana	May 19		1	confluent hemorrhagic. At Thursday Island quarantine
S. S. St. Albans	misy 10	"	-	At Thursday Island quarantine Australia. Case in person o Chinese steerage passenger Vessel left Shimonoseki, Japan
		1	1	Vessel left Shimonoseki, Japan
				and Manila. Left Thursday
		- 1		Island for Australian ports.

Reports Received from July 1 to September 15, 1922—Continued.

TYPHUS FEVER.

Place.	Date.	Cases.	Deaths.	Remarks.
Algeria:				
Algiers	May 1-31	16	4	
Oran Do	June 1-30 July 1-Aug. 10	3	1 3	
Asia Minor:	1		Ŭ	
Smyrna	May 14-June 24	- 8	•••••	City and district. Corrected re-
Do	June 25-Aug. 5	7 .		port. District.
Austria: Vienna	May 7-June 10	3	1	•
Do	July 2-15	2	i	
Bolivia:	Mar. 1-Apr. 30	15	8	
Bulgaria:	•			•
Sofia	May 28-June 17	4	•••••	
Concepcion	Apr. 11-May 29		10	,
DoValparaiso	June 27-July 31 Apr. 2-22	• • • • • • • •	3 6	
Do	July 18-24		ĭ	
China: Antung	May 15-21	1		•
_ Do	July 10-Aug. 6 May 14-20	6		*
Fooehow	May 14-20 July 9-15	1	i	
Manchuria			•	
Harbin Do	May 8-June 11 June 26-July 2	4 3	·····	
Czechoslovakia:		ľ		
Prague	June 11-17 June 4-10	. 1		
Danzig (Free City) Egypt:	Julie 4-10	i. *	ļ	
Alexandria	June 4-24	. 9	6	T-1- 00 00 1 1
Do	June 25-July 29	. 12	3	July 22-29: 1 imported para-
Cairo	Mar. 19-May 20	61	40	typhoid. Relapsing fever, Mar. 26-Apr. 8:
Port Said	May 28-June 3 July 2-Aug. 12	1 1	·····i	1 case.
Germany	l <i></i>			May 1-6, 1922: Five cases typhus fever at quarantine station of Osternothafen, in persons re-
BerlinDo	Apr. 30-June 24 June 25-July 22		7 6	lever at quarantine station of
Coblenz	July 2-Aug. 5 May 28-June 3	5		turning from Russia.
Königsberg Stuttgart	May 28-June 3 July 22-Aug. 5	1 1	i	
Greece:				<u> </u>
Saloniki	May 1-June 18	25	1	2 in Russian refugees.
Bagdad	Apr. 1-June 30	7	2	
Mexico: Mexico City	Apr. 23-June 24	1111	•	Including municipalities in Ped
	1 -	1		Including municipalities in Federal District.
Do Netherlands:	June 25-July 22	36		.] Do.
Amsterdam	July 30-Aug. 5	1		1
Norway: Province—		ł	1	
Finmarken	July 26-Aug. 5	12	2	Occurring in 3 localities.
Palestine: Jerusalem	June 27-July 3	1		
Persia:	l .	i		•
Teheran Poland	Mar. 22-Apr. 22	·	. 1	1 2 5 6 4 6 6 6 6 6 6 7 7 7 8 8 8 8 8 8 8 8 8 8 8
J Oraliu				Mar.26-Apr.22, 1922: Cases, 5,695; deaths. 349. Apr. 23-June 3.
		1		1922: Cases, 7,178; deaths, 499.
		ì		22. 1922: Cases. 4.515: deaths.
				Mar. 23-Apr. 22, 1922: Cases, 5,6805; deaths, 349. Apr. 23-June 3, 1922: Cases, 7,178; deaths, 499. Recurrent typhus—Mar. 29-Apr. 22, 1922: Cases, 4,515; deaths, 155. Apr. 23-May 6, 1922: Cases, 1,508; deaths, 34 (Corrected report,) May 7-June 3, 1922: Cases, 2,817; deaths, 72.
	1		1.	rected report.) May 7-June 3.
Neva mana	A 00 7 0:	l		1922: Cases, 2,817; deaths, 72. Among transient and permanent
Warsaw	Apr. 23-June 24	156		. Among transient and permanent residents.
Portugal:	35			
Oporto Do	May 4-June 24 June 29-July 5	. 9	4	
Seixal.	Aug. 4.	l î	1	Village opposite Lisbon.

Reports Received from July 1 to September 15, 1922—Continued.

TYPHUS FEVER-Continued.

Place.	Date.	Cases.	Deaths.	Remarks.
umania				Apr. 1-May 31, 1922: Cases, 62.
Cities—				Mpr. 1-May 01, 1922. Cases, 02.
Bucharest	May 1-31	14		
Cerenauti	do	5		
ChisinauCluj	Apr. 1-30 May 1-31	, 21 18		
Constanza	do	10		
Galata	do	: ī		
Fulina	do	2		
Provinces—	T 1 01			
Bucovina Chisinau	Jan. 1–31	35 14	13	Recurrent typhus: Cases, 7.
Transylvania	Jan. 1-31	16	3	recurrent typhus. Cases, 7.
tussia:			_	
Esthonia	Apr. 1-June 30	44		
Lettonia	do	635		Recurrent typhus: Cases, 40.
pain:	Tuly 12 10		1	
Barcelona	July 13- 19 May 1-June 30	l	16	· · · · · · · · · · · · · · · · · · ·
Seville	May 21-June 3		ĩ	· · · · · · · · · · · · · · · · · · ·
unis:	1	1		9. 5.
Tunis	June 4–10	2		
urkey:	35 01 Tumo 04	1		1 1
Constantinople	May 21-June 24 July 9-29	16 11	2	
nion of South Africa	July 5-28	1 . **		Apr. 1-June 30, 1922: Cases, 1,220
mon or south Antes				deaths, 214 (colored); white, 1
		١.	1	cases.
Cape Province				Apr. 1-June 30, 1922: Cases, 1,037
-		1 :		deaths, 194 (colored); white, 16
37-4-1		1	1	cases. Apr. 1-June 30, 1922: Cases, 57
Natal				deaths, 7 (colored).
Do	June 25-July 1			
Orange Free State		.1		Apr. 1-June 30, 1922: Cases, 97
	1 .			deaths, 10 (colored); white,
	1	1	1	case. Apr. 1-June 30, 1922: Cases, 29
Transvaal		• • • • • • • • • • • • • • • • • • • •		deaths, 2 (colored).
Do Johannesburg	June 18-July 1	1		Outbreaks.
Johannesburg	May 1-June 30	. 7	1	
1 ugusia via		1	.	Aug. 7-13, 1921: 2 new cases
Bosnia-Herzegovina	. Aug. 7–13	. 1		. (1921). Do.
Croatia-Slavonia	Sept. 4-10	- 1	1	. 100.
Serbia— Belgrade	May 6-June 3	١,	-1	· ·
Vovvodina				(1921.)
From vessels:	1	- ·	1	1' '
S. S. Chios	. July 18	. 1		. At Kavak quarantine station
		1	1	At Kavak quarantine station Bosporus, from Novorossysla Russian Black Sea por
•			1	Vessel carried refugees for Sale
	i	1	1	niki Greece. Six bodies bu
		1	1	ind at son 19 landed at Kaval
S. S. Smolensk	. June 14	. 1	. 1	From Danzig, May 30, 1922. A embarkation detention cam Southampton, England. Pulling Market Lune.
		1	1	embarkation detention cam
		1	ı	lic Health Reports, June 3
			1	1922, p. 1610.
		1	L .	l
	YELLO	W FEVI	er.	
	1	T	1	1
\$f1		1 .		Brown Banusa Batient beaugh
Mexico:		1	. 1	From Panuco. Patient brough
Mexico: Tampico	. July 27-29			
Mexico: Tampico	July 21-29			to Tampico on eighth day
Tampico				illnogg
Tampico			•	illness.