# Influenza Vaccine Effectiveness, Including LAIV vs IIV in Children and Adolescents, US Flu VE Network, 2015-16

Influenza Division, CDC
For the US Flu VE Network

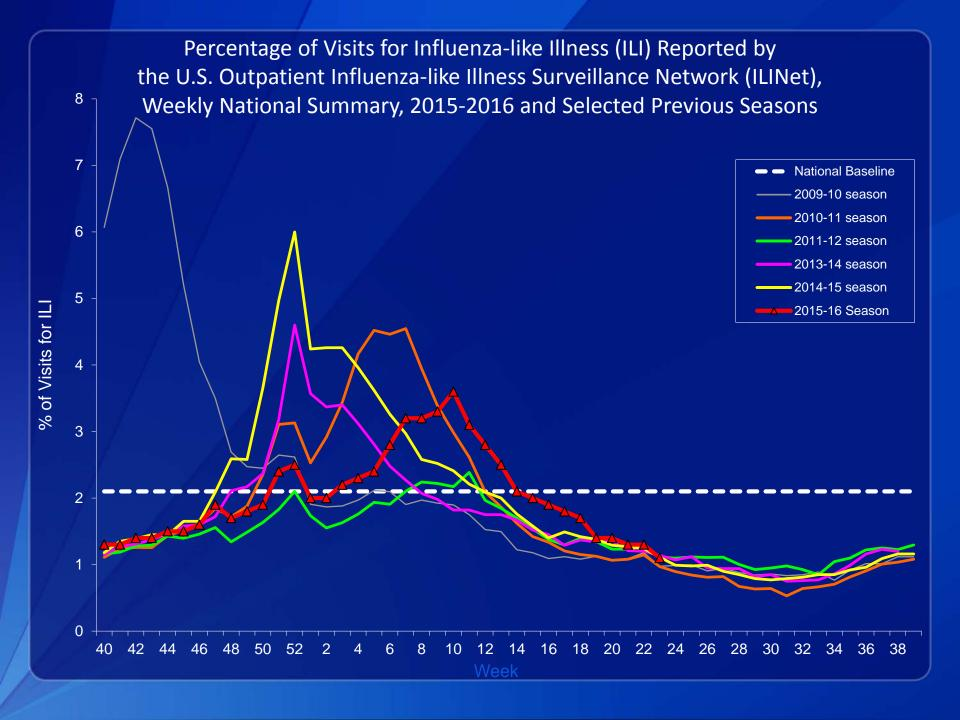
June 22, 2016



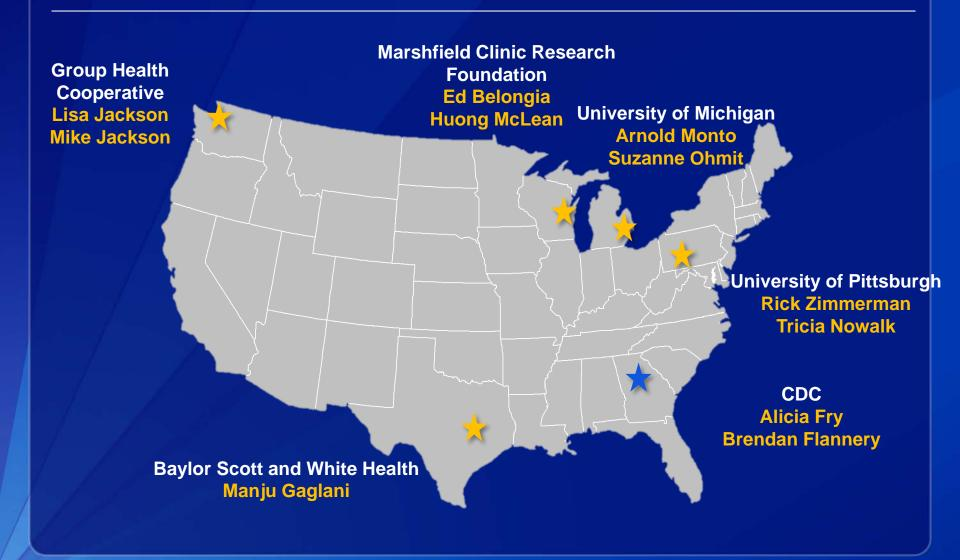
## **Objectives**

- Review end-of-season estimates of 2015-16 influenza vaccine effectiveness (VE) from US Flu VE Network
- Compare LAIV and IIV effectiveness among children and adolescents aged 2–17 years during 2015-16

## **2015-16 SEASON UPDATE**



### **US Flu VE Network: 5 Sites and Principal Investigators**



### **US Flu VE Network: Methods**

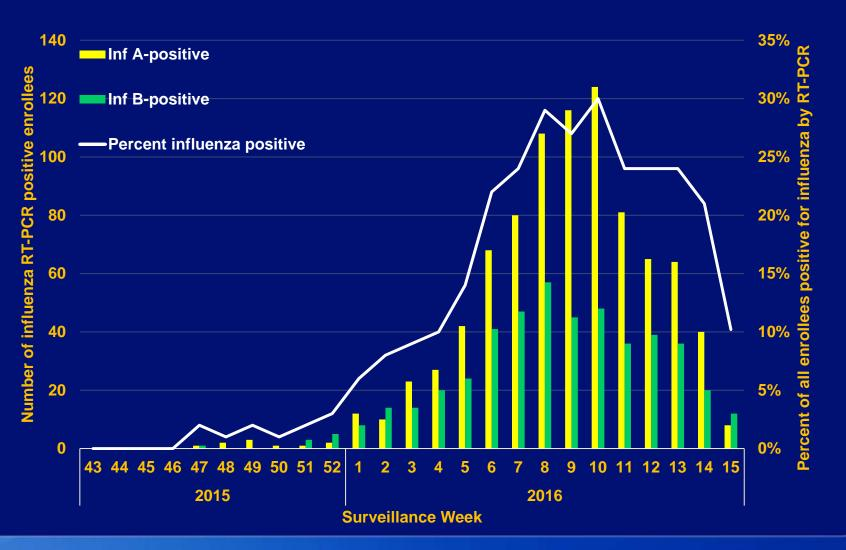
Enrollees: Outpatients aged ≥6 months with acute respiratory illness with cough ≤7 days duration

Dates of enrollment: November 2, 2015–April 15, 2016

**Design:** Test-negative design

- Comparing vaccination odds among influenza RT-PCR positive cases and RT-PCR negative controls
- Vaccination status: receipt of <u>at least one dose</u> of any 2015-16 seasonal flu vaccine according to medical records, immunization registries, and plausible self-report
- Analysis: VE = (1 adjusted OR) x 100%
  - Adjustment for study site, age, self-rated general health status, race/Hispanic ethnicity, interval (days) from onset to enrollment, and calendar time

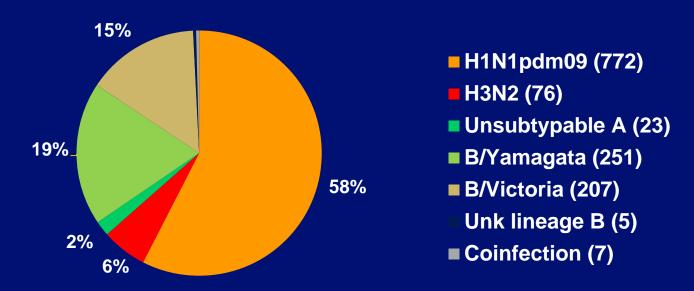
## Number of enrolled participants with RT-PCR confirmed influenza and percent positivity by week of onset



### **US Flu VE Network: Interim Results**

- ☐ 7563 enrolled from Nov 2, 2015—Apr 15, 2016 at 5 sites.
- □ 6213 (82%) influenza RT-PCR negative
- 1341 (18%) influenza RT-PCR positive
- **□** 9 (<1%) influenza RT-PCR inconclusive/unrepeatable

Cases enrolled by (sub)type



## Laboratory characterization of influenza viruses from US Flu VE Network, 2015-16

#### A/H1N1pdm09

- 100% A/CALIFORNIA/07/2009-LIKE (n=67)
- 99% clade 6B.1 (n=72), 1 clade 6B (A/CALIFORNIA/07/2009-LIKE)

#### ■ A/H3N2

- 100% A/SWITZERLAND/9715293/2013-LIKE (H3N2) (n=16)
- 62% (n=11) A/Hong Kong/14 (clade 3C.2a) and 38% (n=18) A/Switzerland/13 (clade 3C.3a)

#### B/Yamagata

- 100% B/PHUKET/3073/2013-LIKE (n=43)
- 97% clade Y3 (n=33) and 1 clade Y3V1A (B/PHUKET/3073/2013-LIKE)

#### B/Victoria

- 100% B/BRISBANE/60/2008-LIKE (n=43)
- 100% clade V1A (n=34)

## Adjusted VE against medically attended influenza, US Flu VE Network, 2015-16

#### **Vaccine Effectiveness**

Influenza positive		Influenza negative		Unadjusted		Adjusted*		
Any influenza A or B virus	N vaccinated/ Total	(%)	N vaccinated/ Total	(%)	VE %	95% CI	VE %	95% CI
Overall	514/1332	39	3037/5708	53	45	(38 to 51)	47	(39 to 53)
6m – 8 y	108/277	39	765/1410	54	46	(30 to 59)	48	(31 to 61)
9–17 y	33/164	20	277/694	40	62	(43 to 75)	64	(44 to 77)
18–49 y	146/499	29	841/1957	43	45	(32 to 56)	48	(35 to 59)
50–64 y	149/283	53	562/918	61	30	(8 to 46)	23	(-3 to 43)
≥65 y	78/109	72	592/729	81	42	(8 to 63)	45	(10 to 66)
IIV3/4, all ages	472/1290	37	2893/5564	52	47	(40 to 53)	49	(41 to 56)

<sup>\*</sup> Multivariate logistic regression models adjusted for site, age categories (6m-8y, 9-17y 18-49y, 50-64y, ≥65y), sex, race/Hispanic ethnicity, self-rated general health status, interval from onset to enrollment, and calendar time (biweekly intervals)

## Adjusted VE against A/H1N1pdm09 US Flu VE Network, 2015–2016

#### **Vaccine Effectiveness**

	Influenza positive Influenza negative			Unadjusted		Adjusted*		
Influenza A (H1N1)pdm09	N vaccinated /Total	(%)	N vaccinated /Total	(%)	VE %	95% CI	VE %	95% CI
Overall	320/781	41	3037/5708	53	39	(29 to 47)	41	(31 to 51)
6m–8 y	70/173	40	765/1410	54	43	(21 to 58)	47	(25 to 63)
9–17 y	11/51	22	277/694	40	59	(18 to 79)	62	(21 to 82)
18–49 y	98/311	32	841/1957	43	39	(21 to 53)	42	(23 to 56)
50–64 y	110/194	57	562/918	61	17	(-14 to 39)	9	(-30 to 36)
≥65 y	31/52	60	592/729	81	66	(39 to 81)	68	(39 to 83)
IIV3/4, all ages	295/756	39	2893/5564	52	41	(31 to 49)	44	(33 to 53)

<sup>\*</sup> Multivariate logistic models adjusted for site, age categories (6m-8y, 9-17y 18-49y, 50-64y, ≥65y), sex, race/Hispanic ethnicity, self-rated general health status, interval from onset to enrollment, and calendar time (biweekly intervals).

## Adjusted VE against A/H3N2 and B lineage US Flu VE Network, 2015–2016

#### **Vaccine Effectiveness**

	Influenza po	ositive	Influenza ne	gative	Unadjusted		Adjusted*	
Influenza A(H3N2)	N vaccinated /Total	(%)	N vaccinated /Total	(%)	VE %	95% CI	VE %	95% CI
All ages	32/75	43	3037/5708	53	34	(-4 to 59)	45	(9 to 66)
IIV, all ages	32/75	43	2893/5564	52	31	(-9 to 57)	43	(6 to 65)
Influenza B/Yama	agata							
All ages	92/256	36	3037/5708	53	51	(36 to 62)	55	(41 to 66)
IIV, all ages	82/246	33	2893/5564	52	54	(39 to 65)	59	(45 to 69)
Influenza B/Victoria								
All ages	64/207	31	3037/5708	53	61	(47 to 71)	55	(38 to 68)
IIV, all ages	57/200	29	2893/5564	52	63	(50 to 73)	58	(40 to 70)

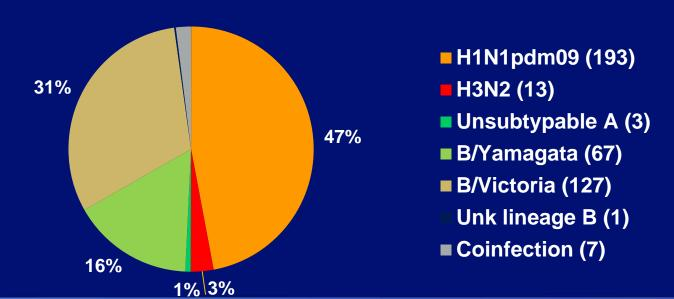
<sup>\*</sup> Multivariate logistic models adjusted for site, age categories (6m-8y, 9-17y 18-49y, 50-64y, ≥65y), sex, race/Hispanic ethnicity, self-rated general health status, interval from onset to enrollment, and calendar time (biweekly intervals).

LAIV and IIV vaccine effectiveness among patients aged 2–17 years by influenza type/subtype

### **US Flu VE Network: Children 2–17 years**

- 2286 enrolled from Nov 2, 2015—Apr 15, 2016 at 5 sites
- 1871 (82%) influenza RT-PCR negative
- 411 (18%) influenza RT-PCR positive
- □ 4 (<1%) influenza RT-PCR inconclusive/unrepeatable</p>

Cases enrolled by (sub)type



### **US Flu VE Network Methods**

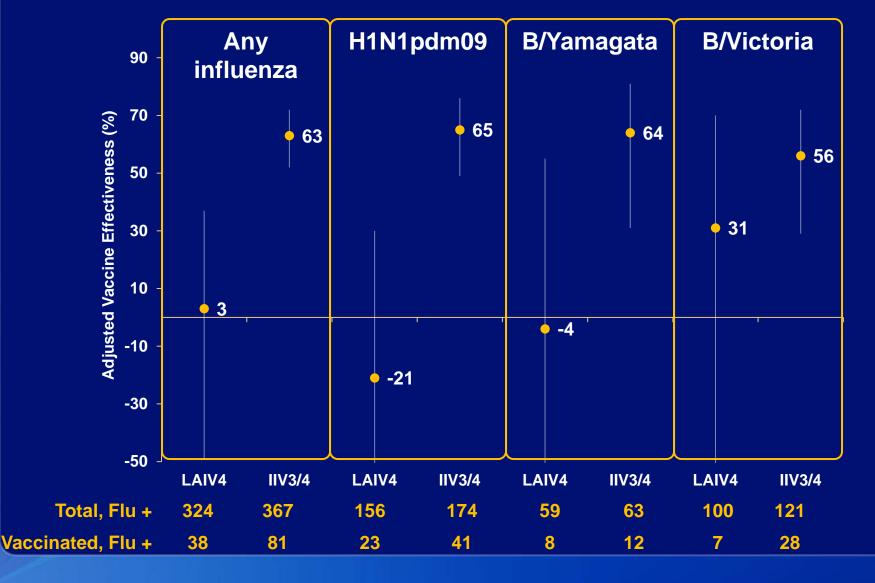
- Vaccination status: receipt of <u>at least one dose</u> of any 2015-16 seasonal flu vaccine
  - Documented vaccination only for those aged 2–8 years
  - Documented + plausible report for those aged 9–17 years
- Vaccine type: From medical record/immunization system or parent report if electronic record has no information
- Analysis: VE = (1 adjusted OR) x 100%
  - Adjustment for study site, age (2–4, 5–8, 9–17 years), self-rated general health status (excellent/very good, good/fair/poor), race/Hispanic ethnicity, interval from onset to enrollment, and calendar time (biweekly intervals)
  - Independent analysis by Jessica Pruszynski, Baylor Scott&White Health

## Exclusions from vaccine type analyses for children and adolescents ages 2–17 years

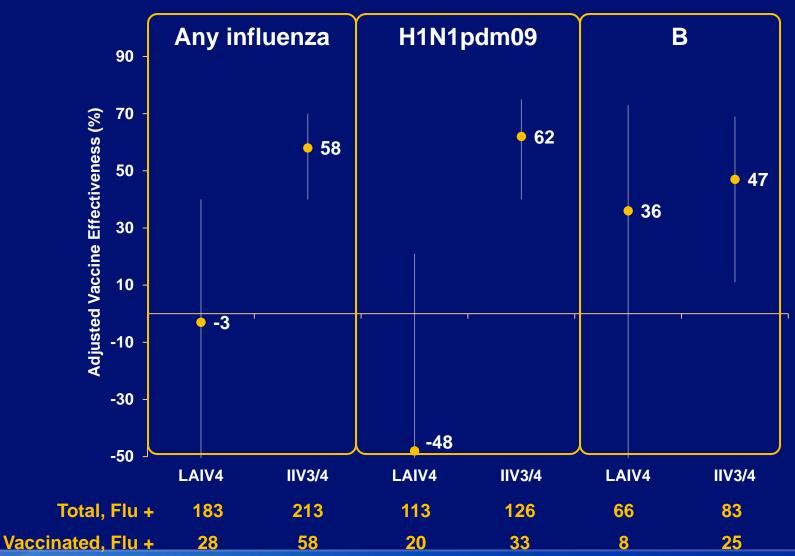
## 154/2286 (7%) of enrollees aged 2–17 years excluded from analysis

- 127 illness onset prior to confirmed influenza circulation
- 18 vaccinated 0–14 days prior to onset
- 4 inconclusive/unrepeatable lab results
- 3 illness onset after last confirmed influenza case
- 2 mixed vaccine types

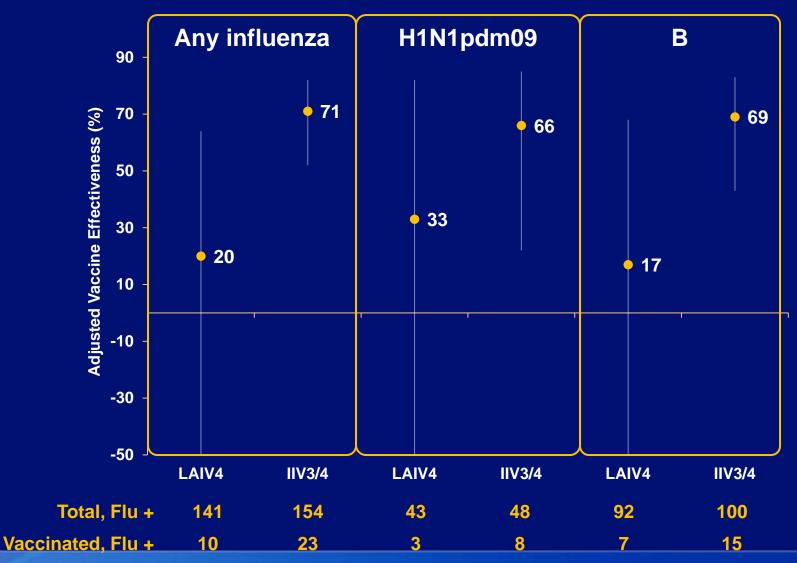
## LAIV and IIV vaccine effectiveness ages 2–17 years, by influenza type/subtype, 2015-16



## LAIV and IIV vaccine effectiveness ages 2–8 years, by influenza type/subtype, 2015-16



## LAIV and IIV vaccine effectiveness ages 9–17 years, by influenza type/subtype, 2015-16



## Adjusted odds of influenza for LAIV vs IIV (relative effectiveness) ages 2–17 years

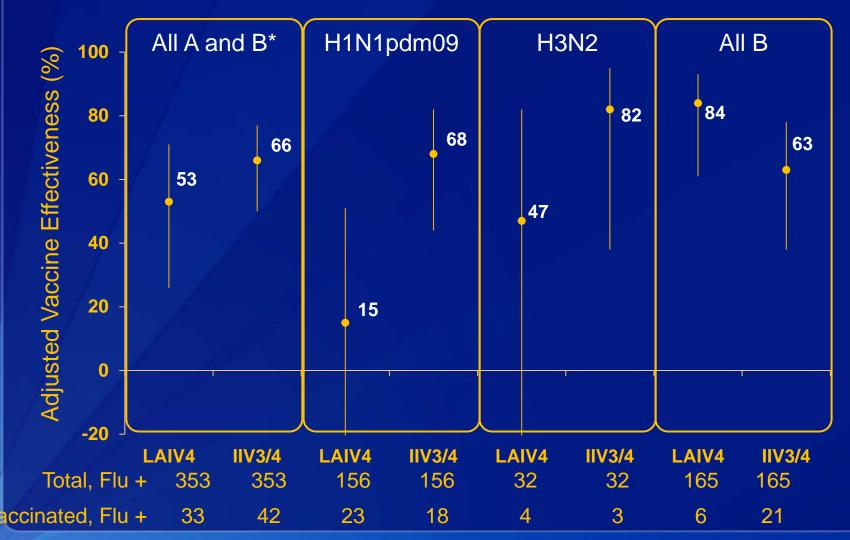
		Influenza positive	Influenza negative	Adjusted* Influenza Odds Ratio LAIV vs IIV	
Any influenza A or B virus	Vaccine type	N vaccinated	N vaccinated	OR	95% CI
2–17 y	IIV	81	672	REF	
	LAIV	38	110	2.63	(1.59, 4.37)
H1N1pdm09					
2–17 y	IIV	41	672	REF	
·	LAIV	23	110	3.67	(1.86, 7.31)
Influenza B					
2–17 y	IIV	40	672	REF	
	LAIV	15	110	1.62	(0.78, 3.33)

<sup>\*</sup>Odds Ratios > 1.0 favor IIV. Adjusted for site, age (2–4 y, 5–8 y, 9–17 y), race/Hispanic ethnicity, sex, interval from onset to enrollment, general self/parent-rated health status, and calendar time (biweekly intervals)

### DoD Laboratory-based Influenza Surveillance

- Military dependents aged 2-17 years presenting to participating facilities with influenza-like illness
- Laboratory testing by RT-PCR or culture
- Test-negative design: influenza RT-PCR negative controls
- Vaccination status from electronic medical records
- Estimates adjusted for age group (2-8; 9-17 years) and 3 time periods

### DoD Laboratory-based Influenza Surveillance: LAIV and IIV effectiveness by influenza type/subtype, children 2-17 yrs, 2015-16



<sup>\*</sup> Data provided by Lt Col Susan Federinko, US Air Force

### **Limitations**

- Final end-of-season analyses pending
  - Prior season vaccination status pending for one site
  - Chronic conditions not included in adjusted estimates
- Limited precision for some VE estimates due to small numbers

### **Summary**

- Late influenza season (peak enrollment in March)
   with mixed A/H1N1pdm09 and B circulation
- Overall 47% VE against influenza A and B
  - 41% VE against H1N1pdm09, 55% VE against influenza B
- VE for LAIV significantly lower than IIV among 2–17 y
  - No significant LAIV effectiveness against A/H1N1pdm09 or B
  - Relative effectiveness favoring IIV against A/H1N1pdm09

### **Acknowledgments**

- DoD Influenza Surveillance Program, Armed Forces Health Surveillance Branch
  - Susan Federinko
  - Laurie Demarcus
  - Michael Cooper
  - Angie Cost
  - Jeffrey Thervil
- US Flu VE Network [next page]

### **US Flu VE Network**

- Group Health Research Institute: Michael L. Jackson, Lisa A. Jackson, Joyce Benoit, Erika Kiniry, Lawrence Madziwa, Matt Nguyen, and C. Hallie Phillips
- University of Pittsburgh Schools of the Health Sciences and UPMC: Richard K. Zimmerman, Mary Patricia Nowalk, G.K. Balasubramani, Arlene C. Bullotta, Rina Chabra, Heather Eng, Samantha Ford, Edmund Garofolo, Jennifer Gray, Robert Hickey, Philip Iozzi, Barbara Kevish, Donald B. Middleton, Krissy K. Moehling, Christopher Olbrich, Jonathan M. Raviotta, Evelyn C. Reis, Charles R. Rinaldo, Edmund M. Ricci, Sandra Sauereisen, Sean Saul, Terri Sax, Michael Susick, Leonard Urbanski, Stephen Wisniewski
- University of Michigan and Henry Ford Health System: Arnold S. Monto, Suzanne E. Ohmit, Joshua Petrie, Caroline Cheng, Casey Martens, EJ McSpadden, Anne Kaniclides, Lois Lamerato, Heather Lipkovich, Ryan Malosh, Emily Martin, Samantha Harrison, Kajal Magal, Brian Nixon, Jessica Obidike, Mallory Theisen, Emily Valice, Kevin Zhang
- Baylor Scott and White Health, Texas A&M University Health Science Center College of Medicine and Baylor College of Medicine: Manjusha Gaglani, Pedro Piedra, Donald Wesson, Michael Reis, Madhava Beeram, Jessica Pruszynski, Lydia Clipper, Archana Nangrani, Kempapura Murthy, Anne Robertson, Patricia Sleeth, Virginia Gandy, Teresa Ponder, Mary Kylberg, Hope Gonzales, Martha Zayed, Deborah Furze, Vasanthi Avadhanula, Alan Jewell, Kirtida Patel and Sneha Thaker
- Marshfield Clinic Research Foundation: Edward A. Belongia, Huong Q. McLean, Jennifer Meece, Jennifer King, Deanna Cole, Sandy Strey, Jackie Salzwedel, Carla Rottscheit, Sarah Koptizke, Laurel Verhagen, Gregg Greenwald, Phillip Bertz, Lynn Ivacic, Braiden Andersen, Yvonne Cerne, Terry Foss, Marla Hawks, Krista Herkert, Katie Immerfall, Marie Janz, Tami Johnson, Karen McGreevey, Vicki Moon, Jillette Petersen, Rebecca Pilsner, Samyuktha Rallapalli, Megan Sauer, Chelsey Thompson, Kailani Trainor-Bird, Suellyn Murray, Abby Winkler, and Bobbi Bradley
- *CDC*: Alicia M. Fry, Swathi N. Thaker, LaShondra Berman, Angie Foust, Wendy Sessions, Sarah Spencer, Joseph Bresee, Erin Burns, Jerome Tokars, Daniel Jernigan