Director
Robert A Taft Sanitary Engineering Cen
Public Health Service, DHEW
53C 4676 Columbia Parkway
1 60 Cincinnati 26, Ohio

COC

COMMUNICABLE DISEASE CENTER

# **ENCEPHALITIS**

SURVEILLANCE

#### TABLE OF CONTENTS

- I. SUMMARY
- II. MORBIDITY REPORTING OF ACUTE INFECTIOUS ENCEPHALITIS

Infectious encephalitis cases reported to the National Vital Statistics Center Etiology of Infectious Encephalitis 1961

III. ARTHROPOD BORNE ENCEPHALITIS
Western Encephalitis
Eastern Encephalitis
St. Louis Encephalitis

IV. APPENDIX

Confirmed and presumptive human cases of arthropod-borne encephalitis 1961

Arthropod-borne virus isolations non-human sources 1961



Health Departments, university investigators, virology laboratories and other pertinent sources, domestic and foreign. Much of the information is preliminary. It is intended primarily for the use of those with responsibility for disease control activities. Anyone desiring to quote this report should contact the original investigator for confirmation and interpretation. . . Contributions to the Surveillance Report are most welcome. Please address to: Chief, Encephalitis Surveillance Unit, Communicable Disease Center, Atlanta 22, Georgia.

Communicable Disease Center / Clarence A. Smith, M.D., Chief Epidemiology Branch / Alexander D. Langmuir, M.D., Chief Statistics Section / Robert E. Serfling, Ph.D., Chief Surveillance Section / Donald A. Henderson, M.D., Chief

Stephen B. Thacker CDC Library S Surveillance Unit / Donald T. Quick, M.D.

#### 1. Summary

In 1961, a total of 2,143 cases of encephalitis were reported to the Encephalitis Surveillance Unit of the Communicable Disease Center. Analysis of these cases revealed the following:--

| Infectious Encephalitis   |     |       | - 42.4%        |
|---|-----|-------|----------------|
| Measles cliffendary) of 1629 cases of encephalistics  |     |       | - 12.8%        |
| ly molegram. The case agmuMe fairly evenly sar suggesting continuous activity of the                                | 402 | cases | - 18.7%        |
| spaces. The stop of the stop of the stop of the figure for 1960 and over 1960 cases less                            | 73  | cases | - 3.2% 2001380 |
| Varicella   | 75  | cases | - 3.5% and and |
| Influenza   | 8   | cases | - 0.4%         |
| nedualized saw Unspecified & others and side  |     |       |                |
| viluaniza Post avaccinal encephalitis o lo<br>feoigniousobles na an achitilandesons                                 | 6   | cases | - 0.3%         |
| nested Etiology unknowned the eds to use the sense and attitude encountries and attitude encountries and the eds to |     |       |                |

Only 73 cases of arthropod borne virus encephalitis were reported during 1961. This is the second consecutive year that the total has been below 100 cases. Only one discrete outbreak was reported (Florida), the remainder of the cases being scattered in terms of time and place. Eleven deaths were attributed to illness compatible with arthropod borne virus encephalitis infections.

archrosed borne virus encephalizides: In 1960, become speci

Western encephalitis cases totaled 27. There were three deaths. Fourteen of these cases were reported by Texas. The remainder were divided between seven other Western states. Only one case (presumptive evidence) of Eastern encephalitis was reported. St. Louis encephalitis cases totaled 42. One discrete outbreak in Florida was reported and is described in the main text.

2,143. This Higgs reflects a discrepancy of 516 cases when compared

# 2. Morbidity reporting of Acute Infectious Encephalitis.

A. Infectious Encephalitis cases reported weekly by telegram to the Statistics Section of the Communicable Disease Center.

Cases of acute infectious encephalitis are reported by telegram on a weekly basis to the Statistics Section of the Communicable Disease Center (CDC). Such cases in general represent clinical diagnoses and are considered only as crude indicators of encephalitis morbidity at any given time. A considerable variety of central nervous system diseases are included and those directly attributable to infection by arthropod borne viruses (Arbovirus) constitute but a very small proportion. In the past years, specifically 1952, 1954, 1956, 1958 and 1959, however, summer fall peaks in the encephalitis morbidity curve have been noted to

VIBRORUE

correlate well with arbovirus encephalitis cases occurring during late summer and early fall months. In 1960 and again in 1961, the summer fall peak was not apparent, an observation that reflects the paucity of reported arbovirus infections during these past two years. (See Figure 1).

In 1961, a total (preliminary) of 1629 cases of encephalitis were reported to CDC by weekly telegram. The cases were fairly evenly distributed throughout the year suggesting continuous activity of the various infectious etiologic agents. The number of cases thus reported is some 200 cases less than the figure for 1960 and over 800 cases less than for 1959.

# B. Etiology of Infectious Encephalitis 1961.

In 1953, an Encephalitis Surveillance Unit (ESU), was instituted within the Epidemiology Branch of the Communicable Disease Center. This unit, now in its eighth year of continuous activity, has been primarily concerned with the arbovirus encephalitides as an epidemiological entity. Since the inception of the unit, however, a need for better definition of the reported causes of infectious encephalitis has been recognized and in the past two years some progress has been made in this respect.

below 100 cases. Only one distract on break we recorted (Florads).

Each year, ESU requests information from contributing states with respect to the cases of encephalitis reported for the previous year. Originally, information was sought with regard solely to the arthropod borne virus encephalitides. In 1960, known specific etiologies for all infectious encephalitis cases was requested. The purpose for this further breakdown of cases in terms of etiology was directed towards clarification and improvement in definition of a disease which is still poorly understood.

In 1961, cases of encephalitis reported to the ESU numbered 2,143. This figure reflects a discrepancy of 514 cases when compared with the preliminary total obtained from the Weekly telegraphic reports. The discrepancy is partly explained by the fact that the ESU survey is annual and is timed to coincide with the preparation of annual infectious disease reports by the contributing states. However, additional factors also account for the discrepancy. Many states do not include cases of encephalitis caused by measles, mumps and varicella in their weekly telegraphic reports, while these etiologic entities are specifically requested in the survey form distributed annually by ESU. It is to be hoped that in time a consistent and complete reporting system will become available, making the weekly reports a reliable and early reflection of the real trend of encephalitis at any given time during the year.

Analysis of the 2,143 cases reported to ESU in 1961 is shown in Table 1. 402 cases (18.7%) were due to mumps, 276 (12.8%) were due to

measles, 75 cases (3.5%) were due to varicella and 8 cases (0.4%) were due to influenza. Unspecified 'viral' agents and other agents (e.g. herpes simplex, coxsackie, salmonella) accounted for 103 cases (4.8%). Cases designated 'etiology unknown' numbered 1206 or 56.3%. Arbovirus infections totaled 73 cases (3.2%) and these are considered in detail in the following sections of the report.

Cases of infectious encephalitis reported to the ESU are plotted by month in Figure 2. The seasonal plateau effect through the months of March to September is again noted. For comparison the curve representing the seasonal incidence of encephalitis cases reported by weekly telegram to CDC is included in Figure 2. As already stated the discrepancy between the case incidence (ESU and CDC) is in large part accounted for by the absence from the CDC curve of the encephalitis cases associated with measles, mumps, and varicella. These cases are plotted in the third curve presented in Figure 2. Figure 3 is included to depict the seasonal occurrence of encephalitis associated with measles, mumps and varicella. A mid spring to late spring peak is evident for both measles and mumps.

As this is only the second year that cases have been reported by specific etiology whenever available, it is too early to assess the significance of this breakdown. Table 2 shows the comparative figures for 1960 and 1961 with respect to measles and mumps encephalitis. Except for measles, total morbidity figures for these infectious diseases are not available.

Although some progress has thus been made towards more meaningful interpretation of the annual morbidity data reported for encephalitis, the increase in knowledge is countered by the lack of information regarding more than 50% of cases reported which are still designated 'etiology unknown'. This latter observation in part reflects our relatively scanty knowledge of the disease complex itself in terms of diagnosis and our inadequate methods of measurement. However, it also reflects the great disparity between reporting systems of the contributing states as well as marked differences in the approach to encephalitis as a disease entity of public health significance. California is an outstanding example of a State which for many years has attempted with considerable success to adequately assess and define the encephalitis occurring each year within the state. Thus, their figure of 24% 'etiology unknown' (1960 data), compares most favorably with the 56% 'etiology unknown' for the nation as a whole (ESU data).

# 3. Arthropod-Borne Encephalitis

Cases of arthropod-borne encephalitis discussed in the following sections of this report are included in the appendix at the end of the summary. For consistency certain arbitrary classifications have been followed as in previous years in regard to the definition of 'confirmed' and 'presumptive' cases.

'Confirmed' cases fulfill any of the following criteria:

- 1. Isolation of the virus.
- A fourfold rise in titer of antibodies between acute and convalescent specimens.
- A fourfold fall in antibody titers between acute and convalescent specimens.
  - 4. A single significant titer (must be 1:8 or greater) of complement fixing antibodies in a single convalescent serum collected from an area of proved concurrent epidemic.

'Presumptive' cases fulfill any of the following criteria:

- A single significant titer of complement fixing or hemagglutination inhibiting antibodies in an individual with clinical illness compatible with arthropod-borne encephalitis.
- Case history of clinical encephalitis without laboratory confirmation in an area of concurrent epidemic.
- Pathological evidence by autopsy of encephalitis in an area of concurrent epidemic.

With regard to evidence for current arthropod-borne virus activity in animals, birds and insects, the only accepted criterion was isolation of virus.

As in past years, emphasis is again placed on the arthropod-borne (ARBOVIRUS) virus encephalitides. These infections, which at no time have exceeded 10% of the reported cases of acute infectious encephalitis, are emphasized because of greater understanding of the disease process, definitive diagnostic procedures and their epidemic nature. The majority of the encephalitides are sporadic in occurrence. The encephalitis caused by measles or mumps for example, is a complication of the primary illness. Only two of the acute infectious encephalitides are known to be truly epidemic in nature. These are the arbovirus infections and poliomyelitis. Since the latter seldom causes an encephalitic clinical picture except in occasional cases, epidemiologic investigations have related exclusively to the arbovirus infections. The three major viruses, St. Louis (SLE), Eastern (EE) and Western (WE) have been responsible for several notable epidemics.

sections of this report are included in the appendix at the and of the

and bronumbtive cases.

Commenter to be a present to reserve to the definition of Tentraled

That they may not be alone in terms of etiologic agents responsible for arbovirus encephalitis in humans is witnessed by the recent discoveries concerning the Powassan(1), Venezuelan(2) and Cache Valley(3) viruses in North America. However, no large scale outbreak attributable to these new members has as yet been recognized and their importance in the precise definition of the encephalitic complex awaits further studies.

#### A. Western Encephalitis

For the third consecutive year, no outbreaks of Western encephalitis were reported. The total number of cases (27), consisted of individual cases, scattered in terms of both time and place.

#### Human Occurrence

Eight states reported human illness due to Western encephalitis. A total of 27 cases were reported, 18 of which were confirmed by serological tests. The remainder were considered 'presumptive' according to the criteria listed above. No virus isolations from humans were obtained. Fourteen cases were reported by Texas, but these were divided among eight counties and did not represent a discrete outbreak. Utah reported five cases; California and Colorado two each; and Kansas, Minnesota, Montana and New Mexico one each. Three deaths were attributed to infection with WE virus. August and September were the peak months for WE transmission (Table 3). Cases occurred among all age groups with a fairly even distribution among the age groups (Table 4).

# Equine Occurrence

As in previous years, the preponderance of equine cases occurred in the States west of the Mississippi. No virus isolations were recovered from horses, the majority of cases being reported as clinical diagnoses, with serologic confirmation available in several of these.

## Avian Occurrence

One isolation of WE virus from a cathird was obtained in Massachusetts in September 1961 and one from a black and white warbler in Florida (9/20/61).

McLean, D.M., American Journal of Public Health, <u>50</u>, Oct. 1960, 1539-44.

<sup>(2).</sup> The Rockefeller Foundation Virus Laboratories 1960 Annual Report. pp: 63-69.

<sup>(3).</sup> Holden, P., and Hess, A.D. Science, 130, 1959, 1187.

#### Vector Occurrence

Isolations of WE virus from mosquito pools were reported from the following States.

| New Jersey | Culiseta melanura   | 5 isolations of WE/(6)                 |
|------------|---------------------|--|
|            | Aedes vexans        | 1 isolation of WE/(6)                  |
| Texas      | Culex tarsalis      | Isolation of WE from 4 pools./(12)     |
| Oregon     | Culex tarsalis      | 18 isolations of WE from 81 pools./(5) |
| N. Dakota  | Culex tarsalis      | 1 isolation of WE from 222 pools. /(5) |
|            |                     | 8 isolations of WE from 26 pools./(5)  |
|            | Vector unidentified | 3 isolations of WE/(5)                 |
|            | Culiseta melanura   | 1 isolation of WE/SHD                  |

#### B. Eastern Encephalitis

As in 1960, the activity of EE as measured by human illness was extremely low. Only one human case was reported and this represents a presumptive case only. Isolated outbreaks of EE among pheasant flocks were reported from New Jersey, Florida and Connecticut. No equine outbreaks were recorded, although isolations of EE virus from horses were made in Maryland and Georgia.

# Human Occurrence

There were no confirmed cases of EE in 1961. One case reported from Wisconsin is currently classified as 'presumptive'.

## Equine Occurrence

No outbreaks were reported. Virus isolations were reported from Georgia-3 cases, South Carolina-2 cases and Maryland-1 case. Serologic evidence of infection was available in cases reported by New Mexico, Arizona and Delaware.

# Avian Occurrence

Outbreaks among pheasant flocks occurred in Florida, New Jersey and Connecticut, with virus isolations being made in each situation. A virus isolation from a pheasant flock in Pennsylvania was also reported. One isolation of EE was obtained from a bluejay in Florida. This isolation coincided with the time (November) and was in the same

locale (Brevard County) as the pheasant flock outbreak. From Alabama EE was isolated from an ovenbird (9/19/61) and a wood thrush (9/19/61).

#### Vector Occurrence

The following isolations were reported.

New Jersey Culiseta melanura 1 isolation / (6)

Alabama Culiseta melanura 2 isolations / (3)

#### C. St. Louis Encephalitis

St. Louis encephalitis virus (SLE) was implicated in 42 cases of human illness in 1961. This represents a slight increase in the number of cases over that reported for 1960, but is reflective of continued low activity when compared with previous years (Table 2). One discrete outbreak was observed and investigated in Florida during November and December 1961.

#### Human Occurrence

A total of 42 cases of SLE were reported for 1961. Twenty-three cases were reported from Florida, 8 cases from California, 10 cases from Texas and one case from Ohio. The California and Texas cases were scattered in terms of time and place. The Ohio case represented an infection probably acquired in Florida at the time of the Florida outbreak. The 23 cases reported by Florida represented a discrete outbreak of SLE occurring in the city of St. Petersburg and the adjacent towns of Bradenton and Sarasota on the Gulf Coast. The outbreak was characterized by an initial cluster of 7 cases during the first 3 weeks of October, followed by a sharp peak of 10 cases in the 2nd to 3rd weeks of November and subsequently five cases occurring between November 19 and December 17. The preponderance of cases were in the older age group (10 cases in age group 70-79) with an average age of 57 years. Eight deaths were attributed to the infection, representing a case fatality rate of 33%, a very high figure for SLE. Field investigations revealed high circulating antibody titers for SLE among captive wild animals, domestic and wild birds in the areas of the human outbreak. No virus isolations were made from human cases, the diagnosis being established on the basis of HI, CF and neutralization tests. One virus isolation from mosquitoes trapped at the time of the investigation is tentatively identified as SLE.

# Avian Occurrence

No virus isolations from birds were reported in 1961.

#### Vector Occurrence

The following isolations were reported.

Idaho Culex tarsalis 1 SLE isolation from 26 pools./(5)

N. Dakota <u>Culex tarsalis</u> 1 SLE isolation from 222 pools./(5)

Washington Unidentified vector 1 SLE isolation./(5)

Florida Culex species 1 SLE (State Board of Health)

## Additional Isolations

The original isolation of Cache Valley virus was made from C. inornata mosquitoes in 1956 near the town of Wellsville in Cache Valley in northern Utah. It was subsequently classified as a member of the Bunyamwera Group of arthropod borne viruses. Isolations of viruses from Indiana and Florida in 1961 revealed antigenic relationships to the prototype Cache Valley strain and are therefore listed as Cache Valley Like. The significance of this virus in terms of human and animal infection remains to be determined.

Indiana Psorophora 8 pools, Cache-Valley Like, 1 isolation /(3)

Florida Anopheles Cache-Valley Like, 1 isolation /(3)

Quadrimaculatus

No true landar bas from bird were removed in 1901

The Surveillance Section of the Communicable Disease Center wishes to express its grateful appreciation to the following individuals whose data has been so frequently quoted in this and previous Encephalitis Surveillance Reports.

- 1. Major E. L. Buescher 10.
  Department of Virus Disease
  Walter Reed Army Institute of Research
  Washington, D. C.
- 2. Dr. Robert J. Byrne
  Department of Veterinary Science
  University of Maryland
  College Park, Maryland
- 3. Dr. Roy W. Chamberlain
  Virus and Rickettsia Section
  Laboratory Branch
  Communicable Disease Center
  Atlanta, Georgia
- 4. Dr. Gordon M. Clark
  Wildlife Research Laboratory
  Patuxent Wildlife Research Center
  Laurel, Maryland
- 5. Dr. Carl M. Eklund Rocky Mountain Laboratory U.S. Public Health Service Hamilton, Montana
- 6. Dr. Martin Goldfield Assistant Director of Laboratories State of New Jersey Dept. of Health Trenton, New Jersey
- 7. Dr. Walter Gusciora 15.
  Entomologist
  New Jersey State Department of Health
  Trenton, New Jersey
- 8. Dr. R.P. Hanson
  Department of Veterinary Science
  University of Wisconsin
  Madison, Wisconsin
- 9. Dr. Richard O. Hayes Chief, CDC Taunton Field Station Technology Branch Taunton, Massachusetts

- Dr. Jack R. Henderson
  Dept. of Epid. and Public
  Health
  Yale University School of Med.
  New Haven, Connecticut
- ll. Dr. A. D. Hess
  Chief, Encephalitis Section
  Technology Branch
  Communicable Disease Center
  Activities
  Greeley, Colorado
- Dr. J. V. Irons
  Director of Laboratories
  Texas State Dept. of Health
  Austin, Texas
  - 13. Dr. Lars Karstad
    Ontario Veterinary College
    Guelph, Ontario
    Canada
  - 14. Dr. Raymond Kerlin
    Asst. Chief
    Bureau of Veterinary Pub.
    Health
    N. J. State Department of
    Health
    Trenton, New Jersey
    - Dr. Louis C. LaMotte Chief, Virology Unit Encephalitis Section Technology Branch Greeley, Colorado

16.

- Dr. Edwin H. Lennette Chief, Viral and Rickettsial Disease Laboratory Calif. State Dept. of Health Berkeley, California
- 17. Dr. Fred R. McCrumb, Jr.
  Director, Section of Infectious Diseases
  University of Maryland School
  of Medicine
  Baltimore, Maryland

- University of California Berkeley, California
- 19. Dr. Donald D. Stamm Chief, Veterinary Research Unit Laboratory Branch Communicable Disease Center Atlanta, Georgia
- 20. Dr. William D. Sudia Asst. Chief, Virus Vector Unit Viral and Rickettsia Section Laboratory Branch Communicable Disease Center Atlanta, Georgia

Bureau of Veterinary Pub.

felappedate and Ranky Chick

Mili. State Dept. of Health

Liseago Laboratory

Br. Bred R. McGrueb. Jr.

there him and

Director, Section of Infec-

Conversity of Maryland School

Dr. Louis C. LeMonts

21. Dr. R.M. Taylor Viral and Rickettsial Disease Laboratory California State Dept. of Public Health Berkeley, California Wildlife Research Laborators

- The Surveillance Section of the Consumicable Idsease Center wishes 18. Dr. W. C. Reeves 22. Dr. Telford H. Work School of Public Health Chief, Viral and Rickettsia Section Laboratory Branch Communicable Disease Center Atlanta, Georgia
  - 23. Dr. Philip H. Coleman Officer-in-Charge Arbovirus Laboratory Virus and Rickettsia Section Communicable Disease Center Atlanta, Georgia
    - 24. Dr. W. McD. Hammon Graduate School of Public Health University of Pittsburgh Pittsburgh 13, Pennsylvania

Dr. Walter Guraiore

Dr. Richard O. Hayes

Taunton, Massarinsetts

Glasf, CDC Trunca Field Station

Dr. R.P. Hanson

tesistant Director of Laboratories

TABLE 1

LEVEL TO THE PROPERTY OF THE UNITED STATES 1961

LEVEL TO THE UNITED STATES 1961

|               | 5745                 | INFECTIOUS AND PARA-INFECTIOUS ENCEPHALITIS |          |               |                    |              |                              |                  |  |  |
|---------------|----------------------|---|----------|---------------|--------------------|--------------|------------------------------|------------------|--|--|
| STATES        | Total Cases<br>(ESU) | Measles                                     | Mumps    | Varicella     | Arthropod          | Influenza    | Other                        | Etiology Unknown |  |  |
| Flower :      | (ESU)                | Heastes                                     | romps    | Verrectia     | 002.10             | -            |                              |                  |  |  |
| ATX TO THE    |                      |   |          |               |                    | 1            | 1                            |                  |  |  |
| Alabama       | 6                    | 1   | 2.5      |               | 1                  |              | 3 <u>a/</u>                  | 3                |  |  |
| Alaska        | 4                    | 5   | 2        |               | 1                  | 1            |                              | 2                |  |  |
| Arizona       | 13                   |   |          |               | _                  |              | 1 . /                        | 13               |  |  |
| Arkansas      | 27                   | 7   | 2        | 1             | 1                  |              | 1 <u>b</u> /                 | 16               |  |  |
| California    | 400                  | 95  | 118      | 16            | 10                 |              | 15 <u>c</u> /                | 146              |  |  |
| Colorado      | 54                   |   | 5        |               | 2                  |              | 1                            | 47               |  |  |
| Connecticut   | 22                   | 5   | 4        | 3             |                    |              | 1                            | 10               |  |  |
| Delaware      | 2                    | 1   |          |               |                    |              | 455.                         | 2                |  |  |
| D. C.         | 5                    | 3   | 1        | 3             |                    |              | 1                            | 1                |  |  |
| Florida       | 97                   | 14  | 9        | 1             | 24                 |              | 17 <u>d</u> /                | 32               |  |  |
| Georgia       | 15                   | 1 5   | 33       |               |                    |              | 06                           | 15               |  |  |
| Hawaii        | 1                    |   |          |               |                    | 1            | 1 ,                          | 1                |  |  |
| Idaho         | 27                   | 10  | 1 7      | 1             | 1                  |              | 1e/                          | 6                |  |  |
| Illinois      | 160                  | 19  | 54       | 11            |                    | 1            | 2 <u>f</u> /<br>1 <u>g</u> / | 73               |  |  |
| Indiana       | 82                   | 4   | 11       | 2             |                    | 1            | 18/                          | 63               |  |  |
| Iowa          | 3                    |   |          |               |                    |              | 1 .,                         | 3                |  |  |
| Kansas        | 31                   | 3   | 1.0      |               | 2                  |              | 13h/                         | 13               |  |  |
| Kentucky      | 8                    |   |          |               |                    |              |                              | 8                |  |  |
| Louisiana     | "N                   | ot a Repor                                  | table D: | isease"       |                    |              |                              | 1                |  |  |
| Maine         | 9                    | 1   | 2        | 1             |                    | 1            |                              | 5                |  |  |
| Maryland      | 29                   | 5   | 7        |               |                    | 1            |                              | 16               |  |  |
| Massachusetts | 34                   | 8   | 9        | 4             |                    |              | 7 <u>i</u> /                 | 6                |  |  |
| Michigan      | 51                   | Me to Leg                                   | familie. | QUESCONT.     | person.            | Just Day     | 01.00                        | 51               |  |  |
| Minnesota     | 64                   | 6   | 41       | 8             | 1                  | 1            | 61/                          | 1                |  |  |
| Mississippi   | 51                   | 1   | 3        | 1             |                    | -            | 3k/<br>11/                   | 43               |  |  |
| Missouri      | 15                   |   | 3        | SELECTION AND | PROPERTY OF STREET | EIQB: EK IGI | 11/                          | 14               |  |  |
| Montana       | 5                    |   |          |               | 1                  |              |                              | 4                |  |  |
| Nebraska      | 14                   |   |          |               |                    |              |                              | 14               |  |  |

TABLE 1 CONTINUED - REPORTED INFECTIOUS ENCEPHALITIS IN THE UNITED STATES 1961

| Alseone i       |                      |            | I        | NFECTIOUS AND | PARA-INFECT        | TIOUS ENCEPHA               | ALITIS                                       |  |
|-----------------|----------------------|------------|----------|---------------|--------------------|-----------------------------|--|--|
| STATES          | Total Cases<br>(ESU) | Measles    | Mumps    | Varicella     | Arthropod<br>borne | Influenza                   | Other  | Etiology Unknow  |
| multiple of the | 32,                  | Y          | 1        | ,             |                    |                             | 2 <u>m</u> /                                 |  |
| New Hampshire   | 4                    | r e volor  | 1        | 1             |                    |                             | 2-   | 4.1  |
| New Jersey      | 41                   |            | 1        |               |                    |                             | 1  | 41   |
| New Mexico      | 8                    |            |          |               | 1                  |                             | 3 <u>n</u> /                                 | 7  |
| New York        | 134                  | 38         | 19       | 8             |                    | 1                           | 3  | 65   |
| New York City   | 223                  |            |          |               |                    | 1                           | 50/  | 223  |
| N. Carolina     | 27                   | 4          | 3        | 2             |                    |                             | 70/  | 11   |
| N. Dakota       | 6                    | 19         | 1        |               |                    |                             | 1P/  | 4  |
| Ohio            | 63                   | 16         | 4        |               | 1                  |                             |  | 42   |
| Oklahoma        | 19                   |            | 1        |               |                    |                             | ,  | 19   |
| Oregon          | 41                   | 2          | 21       | 1             |                    |                             | 29/  | 15   |
| Pennsylvania    | 95                   | 19         | 16       | 8<br>2        | 7.5                |                             | 3 <u>r</u> /<br>1 <u>s</u> /                 | 49   |
| Rhode Island    | 20                   | 9          | 4        | 2             |                    |                             | 18/  | 4  |
| S. Carolina     | 9                    |            | 5        |               |                    |                             | 1  | 4  |
| S. Dakota       | 3                    |            |          |               |                    | 1                           |  | 3 9  |
| Tennessee       | 18                   |            |          |               |                    | t                           | 9t/  | 9  |
| Texas           | 93                   | 4          | 24       | 2             | 24                 | 2                           | 3 <u>u</u> /                                 | 34   |
| Utah            | 14                   |            | 1 5      |               | 6                  | 1                           | 9 <u>t</u> /<br>3 <u>u</u> /<br>1 <u>v</u> / | 6  |
| Vermont         | 1                    |            |          |               |                    |                             |  | 1  |
| Virginia        | 47                   | 2          | 10       | 1             |                    |                             | 1 <u>w</u> /                                 | 33   |
| Washington      | 54                   | 7          | 25       | 2             |                    |                             |  | 20   |
| W. Virginia     | 5                    | 4          | 1        |               |                    | and the same of the same of |  | The second secon |
| Wisconsin       | 6                    |            |          | 1             | 1                  |                             |  | 5  |
| Wyoming         | 3                    | L. Control | T. April | 1 45 1 47 17  | 10.736             |                             | 100  | 3  |
| TOTALS          | 2143                 | 276        | 402      | 75            | 73                 | 8                           | 103  | 1206   |

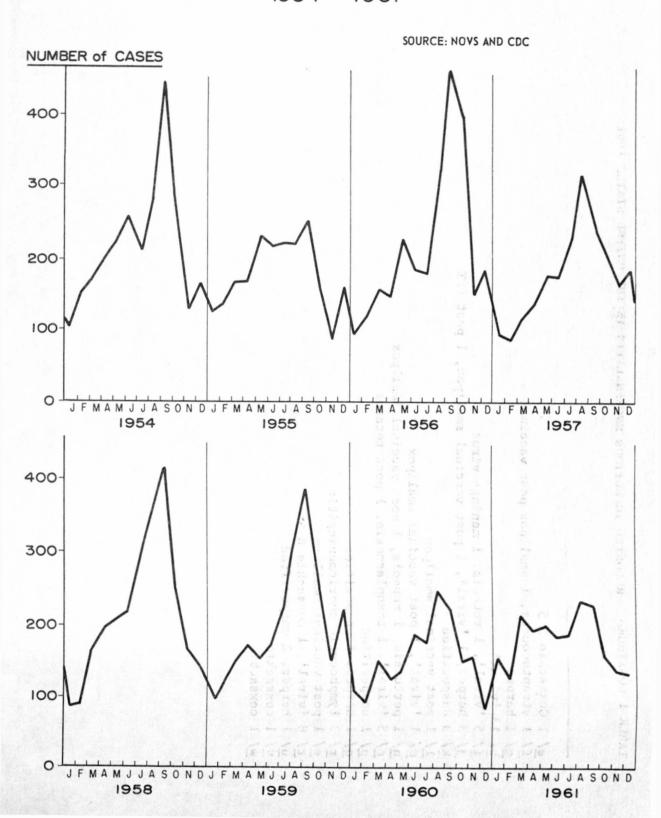
TOTAL EMERSHAPITATE AND THE UNITED STREET, 1963

a/ 3 'viral'
b/ 1 salmonella
c/ 15 unspecified
d/ 2 herpes, 15 unspecified

```
e/ 1 Coxsackie B 5
f/ 1 streptococcus, 1 smallpox post vaccinal
g/ 1 herpes
h/ 13 'viral'
i/ 5 'viral', 1 rubeola, 1 meningo virus
i/ 3 herpes, 1 'viral', 1 post vaccinal smallpox, 1 post DPT
k/ 3 unspecified
1/ 1 post vaccinal smallpox
m/ 1 'viral', 1 post vaccinal smallpox
n/ 1 pertussis, 1 rubeola, 1 post vaccinal smallpox
o/ 5 'viral', 1 toxoplasmosis, 1 post tetanus
p/ 1 unspecified
q/ 1 herpes, 1 unspecified
r/ 3 lymphocytic choriomeningitis
s/ 1 post vaccinal smallpox
t/8 'viral', 1 coxsackie B 5
u/ 1 herpes, 2 unspecified
v/ 1 coxsackie
```

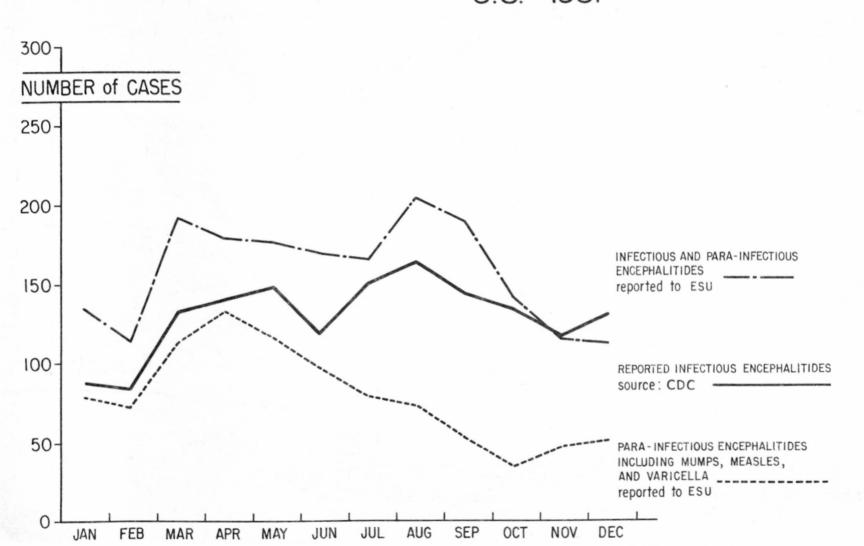
w/ 1 coxsackie

Figure 1
REPORTED INFECTIOUS ENCEPHALITIS CASES
UNITED STATES
1954 - 1961



REPORTED INFECTIOUS ENCEPHALITIS

U.S. - 1961



POST- INFECTIOUS ENCEPHALITIDES DUE TO MUMPS, MEASLES, AND CHICKENPOX; U.S., 1961 REPORTED TO ENCEPHALITIS SURVEILLANCE UNIT

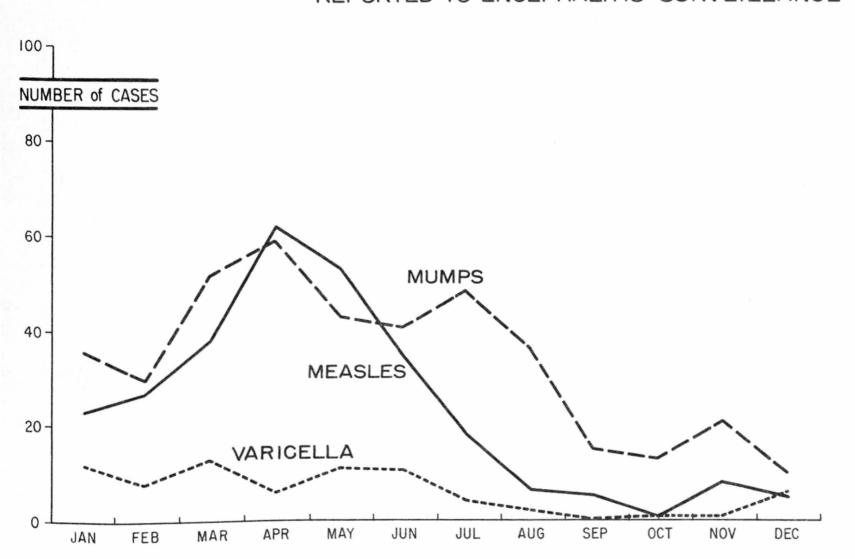


TABLE 2

| Year |  | Measles | Mumps | Varicella | Influenza | Other |
|------|--|---------|-------|-----------|-----------|-------|
| 1960 |  | 299     | 700   | 95        | 24        | 55    |
| 1961 |  | 276     | 402   | 75        | 8         | 96    |

TABLE 3
HUMAN ARTHROPOD-BORNE ENCEPHALITIS 1955-1961

| ratio | Western Encephalitis | Eastern Encephalitis | St. Louis Encephalitis |
|-------|----------------------|----------------------|------------------------|
| 1955  | 37                   | 15                   | 107                    |
| 1956  | 47                   | 15                   | 563                    |
| 1957  | 35                   | 5                    | 147                    |
| 1958  | 141                  | 2                    | 94                     |
| 1959  | 14                   | 36                   | 118                    |
| 1960  | 21                   | 3                    | 21                     |
| 1961  | 27                   | 1                    | 42                     |

TABLE 4
SEASONAL INCIDENCE OF HUMAN CASES OF WE, EE, SLE, 1961

|           |   | SLE      | EE             | WE        |
|-----------|---|----------|----------------|-----------|
| January   |   | -        | -              | 234       |
| February  |   | ded - Is | <u> 11</u> - 1 | Make Bern |
| March     |   | -        | -              | -         |
| April     |   | -        | 1              | - 3       |
| May       |   | -        | -              | <u>-</u>  |
| June      |   | 1        | -              | · .       |
| July      |   | 2        | -              | 3         |
| August    |   | 2        | -              | 13        |
| September |   | 10       | -              | 9         |
| October   |   | 9        | -,             | 1         |
| November  |   | 14       | -              | - 1,500   |
| December  |   | _3       |                | -         |
| TOTAL     | Ĺ | 42*      | 1              | 27**      |

<sup>\* 1</sup> unknown onset - not included by month.

<sup>\*\* 1</sup> unknown onset - not included by month.

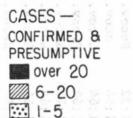
TABLE 5

# DISTRIBUTION OF CONFIRMED AND PRESUMPTIVE HUMAN ARTHROPOD-BORNE ENCEPHALITIS CASES BY AGE AND SEX, 1961

|             |      | WE     |       |      | EE     |       |      | SLE    |       |
|-------------|------|--------|-------|------|--------|-------|------|--------|-------|
| Age Group   | Male | Female | Total | Male | Female | Total | Male | Female | Total |
| <1          | 2    |        | 2     |      |        |       |      |        |       |
| 1-4         | 2    |        | 2     |      |        |       |      |        |       |
| 5-9         | 2    | 1      | 3     |      |        |       |      | 1      | 1     |
| 10-19       | 1    | 1      | 2     |      |        |       | 5    |        | 5     |
| 20-29       | 3    |        | . 3   |      |        |       | 3    | 2      | 5     |
| 30-39       | 4    | 1      | 5     |      |        |       | 1    | 3      | 4     |
| 40-49       | 2    | 2      | 4     |      |        |       | 2    | 2      | 4     |
| 50-59       | 3    |        | 3     |      | 1      | 1     | 3    | 2      | 5     |
| 60-69       |      |        |       |      |        | yint  | 1    | 3      | 4     |
| 70-79       | 1    |        | 1     |      |        |       | 4    | 6      | 10    |
| 80 and over |      |        |       |      |        | 20134 |      | 2      | 2     |
| Unknown     | _1   | _1     | 2     |      |        |       | _1   | _1     | 2     |
| TOTAL       | 21   | 6      | 27    | 0    | 1      | 1     | 20   | 22     | 42    |

dance of Asialani too - dagge our day 1 the

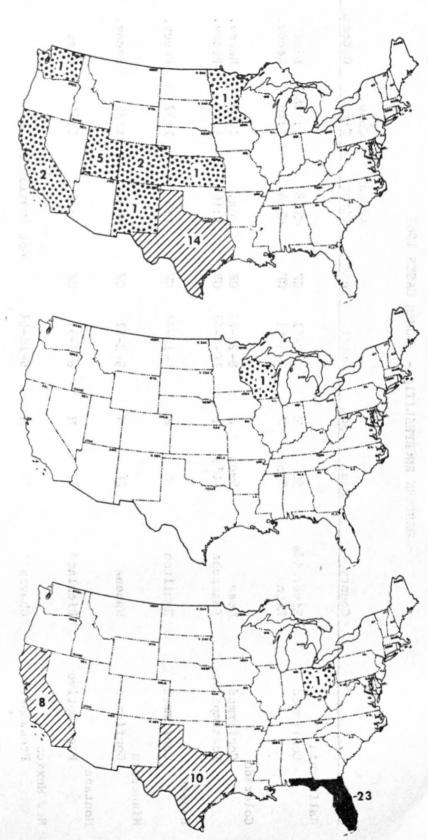
GEOGRAPHIC DISTRIBUTION OF HUMAN CASES
OF ARTHROPOD-BORNE ENCEPHALITIDES — 1961



WESTERN ENCEPHALITIS

EASTERN ENCEPHALITIS

ST. LOUIS ENCEPHALITIS



APPENDIX IA
WESTERN ENCEPHALITIS - HUMAN CASES 1961

|             | Country  | A 60  | Cov  | Oncot  | Tost           | Acute  | Conv.                                     | Outcome   | Laboratory  |
|-------------|--|---|--|--|----------------|--|---|---|---|
|             | County   | Age   | Sex  | Oliset   | Test           | TILLET                                       | Titel                                     | Outcome   | Laboratory  |
| nia         |  |   |  |  |                |  |   |   |   |
| Confirmed   | Riverside  | 56  | M  | 8-9-61   | CF             | <1:8   | 1:128                                     | Died  | SHD   |
|             | Kern   | 7mos  | M  | 9-6-61   | CF             | <1:4   | 1:16                                      | Recov.  | SHD   |
| 0           |  |   |  |  |                |  |   |   |   |
| Confirmed   | Mesa   | 5mos  | M  | 8-24-61  | CF             | Neg.   | 1:16                                      | Recov.  | SHD   |
| Presumptive | Saguache   | 40°s  | F  | 10-1-61  | CF             | 1:16   | 1:64                                      | Recov.  | SHD   |
|             |  |   |  |  |                |  |   |   |   |
| Confirmed   | Hamilton   | 46  | M  | 9-10-61  | CF             | 1:4  | 1:32                                      | Recov.  | SHD   |
| ta          |  |   |  |  |                |  |   |   |   |
| Confirmed   | Wadena   | 28  | M  | 9-2-61   | CF             | Neg.   | 1:32                                      | Recov.  | SHD   |
|             |  |   |  |  |                |  |   |   |   |
| Presumptive | Richland   | 57  | M  | 8-?-61   | CF             | 1:16   | 1:64                                      | Died  | SHD   |
| ico         |  |   |  |  |                |  |   |   |   |
| Presumptive | Chaves   | 37  | M  | 9-16-61  |                | Not Available                                |   |   |   |
|             |  |   |  |  |                |  |   |   |   |
| Confirmed   | El Paso  | 5   | F  | 8-4-61   | CF             | 1:4  | 1:64                                      | Recov.  | SHD   |
|             | Lamb   |   | M  | 8-17-61  | CF             | Neg.   | 1:160                                     | Recov.  | SHD   |
|             | Hale   | 25  | M  | 8-23-61  | CF             | Neg.   | 1:16                                      | Recov.  | SHD   |
|             | Hockley  | 48  | M  | 8-24-61  | CF             | Neg.   | 1:32                                      | Recov.  | SHD   |
|             | Midland  | 4   | M  | 8-28-61  | CF             | 1:4  | 1:64                                      | Recov.  | SHD   |
|             | Lubbock  | 70  | M  | August   | CF             | Neg.   | 1:64                                      | Recov.  | SHD   |
|             | Lubbock  | 6   | M  | 9-1-61   | CF             | Neg.   | 1:64                                      | Recov.  | SHD   |
|             | Hale   | 4   | M  | 9-2-61   | CF             | Neg.   | 1:128                                     | Recov.  | SHD   |
|             | Lubbock  | ?   | M  | 9-3-61   | CF             | Neg.   | 1:64                                      | Recov.  | SHD   |
|             | Potter   | ?   | F  | 9-7-61   | CF             | 1:8  | 1:64                                      | Recov.  | SHD   |
|             | Lubbock  | 26  | M  | 9-5-61   | CF             | Neg.   | 1:16                                      | Recov.  | SHD   |
| 1           | Confirmed  Confirmed  Presumptive  Confirmed  ta  Confirmed  Presumptive  ico  Presumptive | Confirmed Riverside Kern  Confirmed Mesa Saguache  Confirmed Hamilton  ta Confirmed Wadena  Presumptive Richland  ico Presumptive Chaves  Confirmed El Paso Lamb Hale Hockley Midland Lubbock Lubbock Lubbock Hale Lubbock Potter | Confirmed Riverside 56 Kern 7mos  Confirmed Mesa 5mos Presumptive Saguache 40's  Confirmed Hamilton 46  ta Confirmed Wadena 28  Presumptive Richland 57  ico Presumptive Chaves 37  Confirmed El Paso 5 Lamb 38 Hale 25 Hockley 48 Midland 4 Lubbock 70 Lubbock 70 Lubbock 70 Lubbock 70 Lubbock 6 Hale 4 Lubbock ? Potter ? | Confirmed Riverside 56 M Kern 7mos M  Confirmed Mesa 5mos M Presumptive Saguache 40's F  Confirmed Hamilton 46 M  ta Confirmed Wadena 28 M  Presumptive Richland 57 M  ico Presumptive Chaves 37 M  Confirmed El Paso 5 F Lamb 38 M Hale 25 M Hockley 48 M Midland 4 M Lubbock 70 M Reserved 70 M Res | Riverside   S6 | Confirmed   Riverside   S6   M   8-9-61   CF | County   Age   Sex   Onset   Test   Titer | County   Age   Sex   Onset   Test   Titer   Titer | County   Age   Sex   Onset   Test   Titer   Titer   Outcome |

GEOGRAPHIC DISTRIBUTION OF HUMAN CASES FIGURE 4 OF ARTHROPOD-BORNE ENCEPHALITIDES - 1961

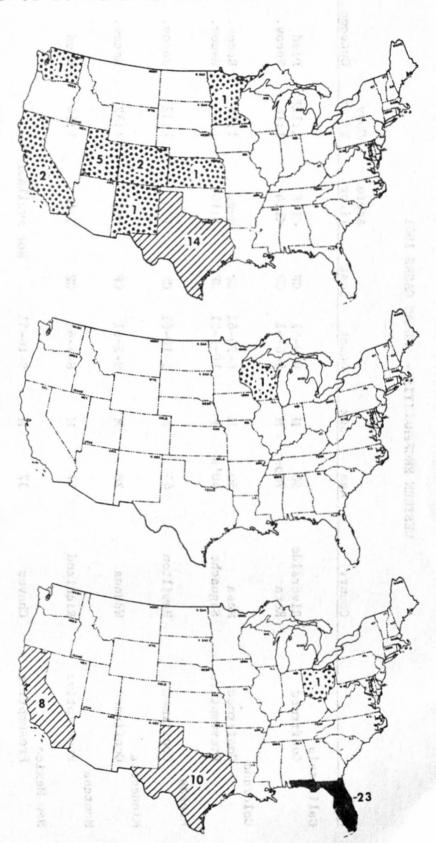
CASES — CONFIRMED & **PRESUMPTIVE** over 20

6−20 **1−5** 

WESTERN ENCEPHALITIS

EASTERN ENCEPHALITIS

ST. LOUIS ENCEPHALITIS



APPENDIX IA
WESTERN ENCEPHALITIS - HUMAN CASES 1961

| State       | County         | Age  | Sex | Onset   | Test | Acute<br>Titer | Conv.<br>Titer | Outcome | Laborator |
|-------------|----------------|------|-----|---------|------|----------------|----------------|---------|-----------|
| California  |                |      |     |         |      |                |                |         |           |
| Confirmed   | Riverside      | 56   | M   | 8-9-61  | CF   | <1:8           | 1:128          | Died    | SHD       |
| Confidence  | Kern           | 7mos | M   | 9-6-61  | CF   | <1:4           | 1:16           | Recov.  | SHD       |
| Colorado    |                |      |     |         |      |                |                |         |           |
| Confirmed   | Mesa           | 5mos | M   | 8-24-61 | CF   | Neg.           | 1:16           | Recov.  | SHD       |
| Presumptive | Saguache       | 40°s | F   | 10-1-61 | CF   | 1:16           | 1:64           | Recov.  | SHD       |
| Kansas      |                |      | ,   |         |      |                |                |         |           |
| Confirmed   | Hamilton       | 46   | M   | 9-10-61 | CF   | 1:4            | 1:32           | Recov.  | SHD       |
| Minnesota   |                |      |     |         |      |                |                |         |           |
| Confirmed   | Wadena         | 28   | M   | 9-2-61  | CF   | Neg.           | 1:32           | Recov.  | SHD       |
| Montana     |                |      |     |         |      |                |                |         |           |
| Presumptive | Richland       | 57   | M   | 8-?-61  | CF   | 1:16           | 1:64           | Died    | SHD       |
| New Mexico  |                |      |     |         |      |                |                |         |           |
| Presumptive | Chaves         | 37   | M   | 9-16-61 |      | Not Available  |                |         |           |
| Texas       |                |      |     |         |      |                |                |         |           |
| Confirmed   | El Paso        | 5    | F   | 8-4-61  | CF   | 1:4            | 1:64           | Recov.  | SHD       |
|             | Lamb           | 38   | M   | 8-17-61 | CF   | Neg.           | 1:160          | Recov.  | SHD       |
|             | Hale           | 25   | M   | 8-23-61 | CF   | Neg.           | 1:16           | Recov.  | SHD       |
|             | <b>Hockley</b> | 48   | M   | 8-24-61 | CF   | Neg.           | 1:32           | Recov.  | SHD       |
|             | Midland        | 4    | M   | 8-28-61 | CF   | 1:4            | 1:64           | Recov.  | SHD       |
|             | Lubbock        | 70   | M   | August  | CF   | Neg.           | 1:64           | Recov.  | SHD       |
|             | Lubbock        | 6    | M   | 9-1-61  | CF   | Neg.           | 1:64           | Recov.  | SHD       |
|             | Hale           | 4    | M   | 9-2-61  | CF   | Neg.           | 1:128          | Recov.  | SHD       |
|             | Lubbock        | ?    | M   | 9-3-61  | CF   | Neg.           | 1:64           | Recov.  | SHD       |
|             | Potter         | ?    | F   | 9-7-61  | CF   | 1:8            | 1:64           | Recov.  | SHD       |
|             | Lubbock        | 26   | M   | 9-5-61  | CF   | Neg.           | 1:16           | Recov.  | SHD       |

# WESTERN ENCEPHALITIS - HUMAN CASES 1961 (Continued)

| State |             | County     | Age | Sex |
|-------|-------------|------------|-----|-----|
| Texas |             |            |     |     |
|       | Presumptive | Lubbock    | 9   | M   |
|       | Presumptive | Hale       | 15  | F   |
|       | Presumptive | Crosby     | 55  | M   |
| Utah  |             |            |     |     |
|       | Confirmed   | Sanpete    | 34  | M   |
|       |             | Sanpete    | 34  | F   |
|       | Presumptive | Washington | 48  | F   |
|       |             | Uintah     | 17  | M   |
|       |             | Box Elder  | 32  | M   |

|         |      | Acute  | Conv. |         |            |
|---------|------|--------|-------|---------|------------|
| Onset   | Test | Titer  | Titer | Outcome | Laboratory |
|         |      |        |       |         |            |
| 7 00 (1 | 977  | 1 . 20 | 1 00  | _       | arra.      |
| 7-29-61 | CF   | 1:32   | 1:32  | Recov.  | SHD        |
| 8-1-61  | CF   | 1:160  | 1:160 | Recov.  | SHD        |
| 8-19-61 | CF   | Unsat. | 1:32  | Recov.  | SHD        |
|         |      |        |       |         |            |
| 7-5-61  | CF   | Neg.   | 1:16  | Unknown | SHD        |
| 8-2-61  | CF   | Neg.   | 1:64  | Unknown | SHD        |
| 7-5-61  | CF   | 1:32   | 1:37  | Died    | SHD        |
| 8-?-61  | CF   | 1:16   | 1:28  | Recov.  | SHD        |
| ?       | CF   | 1:8    | 1:28  | Recov.  | SHD        |
|         |      |        |       |         |            |

APPENDIX IA

EASTERN ENCEPHALITIS - HUMAN CASES 1961

| State  |                       | County    | Age | Sex | Onset   | Test | Acute<br>Titer | Conv.<br>Titer | Outcome | Laboratory         |
|--------|-----------------------|-----------|-----|-----|---------|------|----------------|----------------|---------|--------------------|
| Wiscon | sin                   |           |     |     |         |      |                |                |         |                    |
|        | Presumptive           | Milwaukee | 53  | F   | 4-21-61 | CF   |                | 1:32           |         | SHD                |
|        |                       |           |     |     |         |      |                |                |         |                    |
|        |                       |           |     |     |         |      |                |                |         |                    |
|        |                       |           |     |     |         |      |                |                |         |                    |
|        |                       |           |     |     |         |      |                |                |         |                    |
|        |                       |           |     |     |         |      |                |                |         |                    |
|        |                       | BOX FIGE- | 3.5 |     |         | .0.  |                |                |         |                    |
|        |                       |           | 73  |     | 2-3-69  |      | 103            |                | ccoa'   |                    |
|        | Lagrangerak           |           |     |     | 3-7-61  | Q3   | 1433           | 7133           | pieg    | 540                |
|        |                       |           |     |     |         |      |                |                |         |                    |
|        |                       |           | 34  |     |         |      |                |                |         | 817                |
|        | Continue.             |           |     |     |         |      |                | 1110           |         |                    |
|        |                       |           |     |     |         |      |                |                |         |                    |
|        |                       |           |     |     |         |      |                |                |         |                    |
|        | Section of the second | Crosso    | 33  |     |         |      | 1 4000         |                |         |                    |
|        | President             |           |     |     |         |      |                |                |         |                    |
|        | The street of the     |           |     |     |         | CT   | 1.35           | 31.42          |         |                    |
|        |                       |           |     |     |         |      |                |                |         |                    |
|        |                       |           |     | 267 | nave:   |      | Title          | 11:00          |         | 70001 01           |
|        |                       |           |     |     |         |      | V0855          | £ 03/7 .       |         | 3 - Herry - 1929 - |

#### ST. LOUIS ENCEPHALITIS - HUMAN

| State  |               | County     | Age | Sex | Onset    |
|--------|---------------|------------|-----|-----|----------|
| Califo | rnia          |            |     |     |          |
| ourre  | Confirmed     | Tehama     | 35  | F   | 9-23-61  |
|        | Presumptive   | Madera     | 8   | F   | 7-13-61  |
|        |               | Madera     | 15  | M   | 8-6-61   |
|        |               | Solano     | 24  | M   | 8-19-61  |
|        | Eccountry 144 | Fresno     | 11  | M   | 9-12-61  |
|        |               | Imperial   |     |     |          |
|        |               | Valley     | 35  | F   | 9-17-61  |
|        |               | Madera     | 33  | F   | 9-19-61  |
|        |               | Sacramento | 14  | M   | 10-12-61 |
| Florid | a             | Lubbook    |     |     |          |
|        | Confirmed     | Manatee    | 68  | F   | 11-22-61 |
|        | Lordina d     | Manatee    | 75  | M   | 10-27-61 |
|        |               | Manatee    | 40  | F   | 11-12-61 |
|        |               | Manatee    | 43  | F   | 11-17-61 |
|        | PARTITION.    | Franklin   | 7.5 |     |          |
| 0000   | Presumptive   | Manatee    | 70  | M   | 11-24-61 |
|        |               | Manatee    | 51  | M   | 10-17-61 |
|        | Tresuppia     | Manatee    | 77  | F   | 11-19-61 |
|        |               | Manatee    | 80  | F   | 11-17-61 |
|        |               | Manatee    | 78  | F   | 11-17-61 |
|        | - Combigue    | Manatee    | 79  | M   | 12-11-61 |
|        | Confirmed     | Pinellas   | 28  | F   | 11-13-61 |
|        |               | Pinellas   | 55  | F   | 11-28-61 |
| Fibric |               | Pinellas   | 57  | M   | 10-22-61 |
| State  | Presumptive   | Pinellas   | 21  | M   | 10-8-61  |
|        |               | Pinellas   | 22  | M   | 10-27-61 |
|        |               | Pinellas   | 73  | M   | 10-12-61 |

# CASES 1961

|   |       | Acute   | Conv.   |         |            |  |
|---|-------|---------|---------|---------|------------|--|
| 1 | Test  | Titer   | Titer   | Outcome | Laboratory |  |
|   |       |         |         |         |            |  |
|   | CF    | 1:8     | 1:128   | Recov.  | SHD        |  |
|   | CF    | 1:8     | 1:32    | Recov.  | SHD        |  |
|   | Neut. | Pres.   | Pos.    | Recov.  | SHD        |  |
|   | Neut. | Pres.   | Pos.    | Recov.  | SHD        |  |
|   | CF.   | 1:8     | 1:16    | Recov.  | SHD        |  |
|   | CF    | 1:8     | 1:16    | Recov.  | SHD        |  |
|   | CF    | 1:32    | 1:64    | Recov.  | SHD        |  |
|   | Neut. | Pres.   | Pos.    | Recov.  | SHD        |  |
|   |       |         |         |         |            |  |
|   | HAI   | 1:80    | 1:280   | Recov.  | CDC & SHD  |  |
|   | HAI   | 1:320   | 1:280   | Recov.  | CDC & SHD  |  |
|   | HAI   | Neg.    | 1:280   | Recov.  | CDC & SHD  |  |
|   | CF    | 1:4     | 1:32    | Recov.  | CDC & SHD  |  |
|   | HAI   | 1:20    | _       | Died    | CDC & SHD  |  |
|   | HAI   | 1:80    | 1:160   | Died    | CDC & SHD  |  |
| ~ | HAI   | 37540   | 1:320   | Recov.  | CDC & SHD  |  |
|   |       | No S    | era     | Died    |            |  |
|   | HAI   | 1:160   | 1:320   | Recov.  | CDC        |  |
|   | HAI   | No Sera | 1:20    | Recov.  | CDC        |  |
|   | HAI   | 1:160   | 1:20    | Recov.  | CDC & SHD  |  |
|   | HAI   | 1:40    | 1:640   | Recov.  | CDC & SHD  |  |
|   | HAI   | 1:320   | 1:40    | Recov.  | CDC & SHD  |  |
|   | HAI   | No Sera | 1:320   | Recov.  | CDC & SHD  |  |
|   | HAI   | Neg.    | No Sera | Died    | CDC & SHD  |  |
|   | -     | No S    | era     | Died    | CDC & SHD  |  |

ST. LOUIS ENCEPHALITIS - HUMAN CASES 1961 (Continued)

| State   | Trecomposity | County             | Age        | Sex |
|---------|--------------|--------------------|------------|-----|
| Florid  | a            |                    |            |     |
|         | Presumptive  | Pinellas           | 76         | F   |
|         | Continued    | Pinellas           | 38         | M   |
|         |              | Pinellas           | 75         | F   |
|         | Confirmed    | Sarasota           | 73         | F   |
|         |              | Sarasota           | 13         | M   |
|         |              | Sarasota           | 73         | F   |
|         | Presumptive  | Sarasota           | 65         | F   |
| Ohio    | Execust ring | Manacoa<br>Manacoa | 10         |     |
|         | Confirmed    | Franklin           | 61         | M   |
| Texas   |              |                    | C#<br>0.77 |     |
| lexas   | Confirmed    | Nueces             | ?          | F   |
|         | Contitued    | Lubbock            | 6.5        | M   |
| Fiction |              | Lubbock            | 51         | F   |
| DA ALAM |              | Potter             | 19         | M   |
|         |              | Hale               | 40         | M   |
|         |              | Hale               | 42         | M   |
|         |              | Bexar              | 20         | F   |
|         | Presumptive  | Lubbock            | 56         | M   |
|         |              | Hale               | 85         | F   |
|         |              | El Paso            | 66         | F   |
|         |              |                    |            |     |

Store

|          |       | Acute                                   | Conv.   |         |             |  |
|----------|-------|---|---------|---------|-------------|--|
| Onset    | Test  | Titer                                   | Titer   | Outcome | Laboratory  |  |
|          |       |   | 1:40    |         |             |  |
| 10-3-61  | HAI   | Neg.                                    | Neg.    | Died    | CDC & SHD   |  |
| 12-12-61 | HAI   | 1:10                                    | No Sera | Died    | CDC & SHD   |  |
| 11-19-61 | HAI   | 1:80                                    | 1:20    | Recov.  | CDC & SHD   |  |
| 11-15-61 | HAI   | 1:2560                                  | 1:640   | Recov.  | CDC & SHD   |  |
| ?        | HAI   | 1:640                                   | 1:2560  | Recov.  | CDC & SHD   |  |
| 11-17-61 | HAI   | 1:640                                   | 1:2560  | Recov.  | CDC & SHD   |  |
| 12-?-61  | HAI   | 1:640                                   | 1:320   | Recov.  | CDC & SHD   |  |
| 10-13-1  |       |   |         | D164    | CDC 6 25.22 |  |
| 10-13-61 | CF    | 1:2                                     | 1:16    | Recov.  | SHD         |  |
| F1-15 2  | 10.3  |   |         |         |             |  |
| 6-1-61   | CF    | Neg.                                    | 1:160   | Recov.  | SHD         |  |
| 9-3-61   | CF    | Neg.                                    | 1:64    | Recov.  | SHD         |  |
| 9-6-61   | CF    | Neg.                                    | 1:32    | Recov.  | SHD         |  |
| 9-7-61   | CF    | Neg.                                    | 1:128   | Recov.  | SHD         |  |
| 9-16-61  | CF    | Neg.                                    | 1:32    | Recov.  | SHD         |  |
| 9-30-61  | CF    | Neg.                                    | 1:16    | Recov.  | SHD         |  |
| 11-13-61 | Virus | isolation                               | from    | tenery. |             |  |
|          |       | brain                                   |         | Died    | SHD         |  |
| 9-8-61   | CF    | 1:8                                     | 1:32    | Recov.  | SHD         |  |
| 11-5-61  | CF    | 1:16                                    | 1:16    | Recov.  | SHD         |  |
| 7-16-61  | CF    | Unsat.                                  | 1:128   | Recov.  | SHD         |  |
|          |       | 1 | 3 * 55  |         |             |  |

# Deposition of the security states and some of the Appendix is a second of the second o

# ARTHROPOD-BORNE VIRUS ISOLATIONS - NON HUMAN SOURCES 1961

| State                         | Source                                      | Virus    | Date                     | Investigator           |
|-------------------------------|---|----------|--------------------------|------------------------|
| Alabama                       |   |          |                          | 5.1.1                  |
| Avian                         | Ovenbird<br>Wood thrush                     | EE<br>EE | 9/19/61<br>9/19/61       | (19)<br>(19)           |
| Arthropod                     | C. melanura 2 isolations                    | EE       |                          | (3)                    |
| Connecticut<br>Avian          | Pheasant (Hartford Co.)                     | EE       | Sept.                    | (10)                   |
|                               | ,   |          |                          |                        |
| Florida<br><u>Avian</u>       | Pheasant (Brevard Co.)                      | EE       | Nov.                     | SHD                    |
| o casta H                     | Bluejay<br>Black & White Warbler            | EE<br>WE | Nov.<br>Sept.            | SHD<br>(19)            |
| Arthropod                     | <u>Culex</u> species                        | SLE      | Nov.                     | SHD                    |
|                               | A. quadrimaculatus                          | CV lik   | m)<br>e                  | (3)                    |
| Georgia<br><u>Equine</u>      | Horse (Ware Co.)                            | EE       | 12 TALL 12               | GDPH-VRL<br>(Waycross) |
|                               | Horse (Brantly Co.)                         | EE       |                          | (wayeross)             |
| (3)                           | Horse (Dougherty Co.)                       | EE       |                          | be a you bein          |
| Avian                         | Gallus domesticus                           | EE       | 9/13/61                  | n n                    |
| Arthropod                     | C. melanura 6 isolations                    | EE       | July August(3) Oct. Nov. | "                      |
| Idaho<br><u>Arthropod</u>     | <pre>C. tarsalis C. tarsalis</pre> 26 pools | SLE      |                          | (5)<br>(5)             |
| Indiana<br><u>Arthropod</u>   | Psorophora species                          | CV lik   | e                        | (3)                    |
| Massachusetts<br><u>Avian</u> | Catbird                                     | WE       | 9/13/61                  | SHD                    |
| Arthropod                     | C. melanura                                 | WE       | 8/23/61<br>9/8/61        | SHD                    |
| Maryland<br>Equine            | Horse (Dorchester Co.)                      | EE       | Sept.                    | SHD                    |

## APPENDIX IB - ARTHROPOD-BORNE VIRUS ISOLATIONS - NON HUMAN SOURCES 1961 (Continued

| State        | Source                                | KTA 1021 SULEV Virus | Date                       | Investigator      |
|--------------|---------------------------------------|----------------------|----------------------------|-------------------|
| New Jersey   | STEE DEATH                            |                      | uniting 5                  | e2528 A           |
| Avian        | Pheasant (Sussex Co.)                 | EE                   |                            | (6)               |
| Arthropod    | C. melanura C. melanura Aedes vexans  | EE<br>WE<br>WE       | bultus volta.<br>Nood tire | (6)<br>(6)<br>(6) |
| N. Dakota    |                                       |                      |                            |                   |
| Arthropod    | C. tarsalis C. tarsalis               | SLE<br>WE            | orani<br>Nama              | (5)<br>(5)        |
| Oregon       |                                       |                      |                            | 144               |
| Arthropod    | C. tarsalis<br>Unidentified           | WE<br>SLE            | 12/5/61                    | (5)<br>SHD        |
| Pennsylvania | .voz 23                               |                      | . yai puld Soy             |                   |
| Avian        | Pheasant (Wayne Co.)                  | TaloneV EE           | Dec.                       | Hammon            |
| S. Carolina  | .voW 118                              | 8915                 | 6 11 10 100 y 100          | general P         |
| Equine       | Horse (Colleton Co.)<br>(Kershaw Co.) | EE                   | inhard A                   | SHD               |
| Texas        |                                       |                      |                            | BILL CO.          |
| Arthropod    | C. tarsalis                           | ( → o ) WE           | aw saroH                   | (12)              |
| Washington   |                                       | antly Co.)           | Horse (E                   | 3.000人员员          |
| Arthropod    | Unidentified 3<br>Unidentified        | isolations WE SLE    | July                       | (5)<br>(5)        |

HEALTH SERVICE HEALTH SERVICE CINCINNATI, OHLO Iles

es and 25 Mul 55

bouchista