For Escorts & Security Staff Supporting Exit Screening: Using Personal Protective Equipment (PPE)

Put <u>on</u> your PPE in the following order:

If using face shield (preferred):

1 GOWN (optional)



- Put arms through the armholes; the opening goes in the back
- Fasten in the back at the neck and waist
- Gown should extend all the way around the body, overlapping in back; if gown does not reach around your body, use two gowns, the first tied in the front and the second tied in the back



- Position over face and secure on brow with headband
- Adjust to fit comfortably



Insert hands into gloves
Extend to cover wrist or wrist of gown (if worn).



- Put arms through the armholes; the opening goes in the back
- Fasten in the back at the neck and waist
- Gown should extend all the way around the body, overlapping in back; if gown does not reach around your body, use two gowns, the first tied in the front and the second tied in the back

2 FACE MASK

- Place face mask over nose, mouth, and chin
- Secure ties or elastic bands at middle of head and neck
- Pinch the flexible band to tighten over the nose bridge
- Mask should fit snug to face and below chin



If face shield not available:

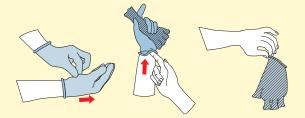
 Position over eyes and secure to the head using the ear pieces or headband

3 GOGGLES

Adjust to fit comfortably

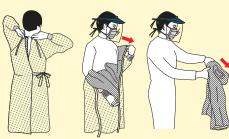
Take <u>off</u> your PPE in the following order:

1 GLOVES



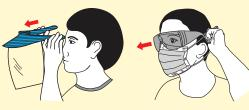
- Grasp outside of one glove with other gloved hand and peel off, turning inside out
- Hold removed glove in the hand that is still gloved
- Slide a finger and thumb of the ungloved hand under remaining glove at wrist
- Pinch and peel glove off from inside, turning glove inside out (over other glove), such that the two gloves are inside out and wrapped up inside each other in a single ball and creating a "bag" for both gloves; discard both gloves*

2 GOWN (if worn)



- Unfasten ties at neck and waist
- Pull gown away from neck and shoulders, touching inside of gown only
- Turn gown inside out
- Fold or roll into a bundle; discard*

3 FACE SHIELD OR GOGGLES



Grasp on sides by head band or ear pieces
Remove from face; discard*

4 FACE MASK (if worn)



 Untie the bottom and then the top tie; if mask has elastic bands, remove mask by pulling up bottom band first
 Remove from face: discard*

*After removing PPE, place contaminated items in previously identified plastic bags for disposal. If not already labelled, attach a BIOHAZARD warning label to or otherwise mark the outside of the bag. If contaminated items are not dry, they should be placed in a leak-proof bag and double-bagged. If you don't know where bags containing contaminated items should be thrown away, consult your supervisor.

When wearing PPE:

- **Do** be very careful about wearing PPE for a long period of time, since wearing PPE can make you very hot.
- **Do** wash your hands thoroughly with soap and water or an alcohol-based hand rub after removing PPE. If hands are visibly dirty, use soap and water.
- **Do** change gloves if yours become torn or very dirty; wash hands before putting on new gloves.
- **Do** limit the number of surfaces, items, and people you touch while wearing PPE to prevent spreading germs.
- **Do** change your PPE after each traveler.
- If you are concerned that you may have been exposed to blood or body fluids or other materials from an Ebola patient, stop working and immediately wash the affected skin surfaces with soap and water. If exposed in eyes, nose or mouth, rinse with large amounts of water (without bleach or chlorine solution) or evewash solution. For any possible exposure, contact your supervisor for additional follow-up and for next steps.
- **Don't** touch your face or adjust your PPE with gloved hands to avoid spreading germs.
- **Don't** handle personal items such as mobile phones with gloves to avoid spreading germs.
- **Don't** wash or reuse disposable gloves.

4 GLOVES



- Insert hands into gloves
- Extend to cover wrist or wrist of gown (if worn).



- Wash hands with soap and water immediately after removing PPE
- Use alcohol-based hand rub if soap and water are unavailable