

## Self-Study Modules on Tuberculosis



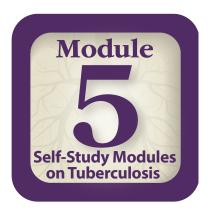


## Infectiousness and Infection Control



National Center for HIV/AIDS, Viral Hepatitis, STD, and TB Prevention Division of Tuberculosis Elimination





# Infectiousness and Infection Control

U.S. DEPARTMENT OF HEALTH AND HUMAN SERVICES Centers for Disease Control and Prevention National Center for HIV/AIDS, Viral Hepatitis, STD, and TB Prevention Division of Tuberculosis Elimination

> Atlanta, Georgia 2016

## iv



## Contents

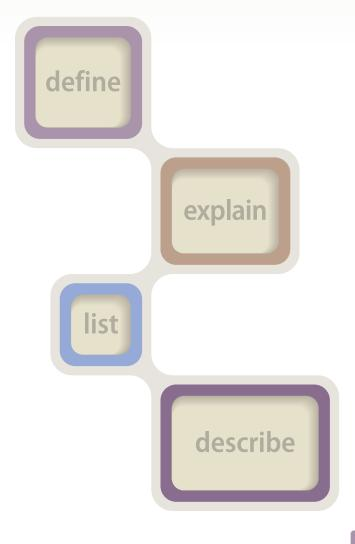
Background	 1	
Objectives	 1	
New Terms	 	2
Infectiousness	 4	4
Infection Control	 8	3
Additional Resources	 	5
Answers to Study Questions	 	7
Case Study Answers	 	2



## Background

In this module, you will learn about the factors that determine the infectiousness of a person with TB disease. This will help you and others decide whether a particular patient should be considered infectious. You will also learn about the precautions you should take if you come in contact with patients who are considered infectious to prevent the spread of TB in health care settings and communities. These precautions, or measures, are part of a TB infection-control program that each health care setting should develop to minimize the risk for transmission of *Mycobacterium tuberculosis*.

Note: The *Self-Study Modules on Tuberculosis* are a series of educational modules designed to provide information about TB in a self-study format. The target audiences include outreach workers, nurses, physicians, administrators, health educators, and students from a variety of settings. The Modules should not be used as a substitute for guidelines and should not be used for patient care decisions.



## **Objectives**

After working through this module, you will be able to

- 1. Describe the factors that determine the infectiousness of a TB patient.
- 2. Describe the main goals of a TB infection-control program.
- 3. Describe the three levels of control measures that are the basis of an effective infection-control program.
- 4. Describe the purpose and the characteristics of a TB airborne infection isolation room.
- 5. Describe the circumstances when personal respirators should be used.



## **New Terms**

New terms introduced in this module are included below. These terms appear in **bold** in the module text.

**administrative controls**—the first level in the hierarchy of TB infection-control measures; managerial measures that reduce the risk for exposure to persons who have or are suspected to have TB disease

airborne infection isolation (AII) room-

formerly called "negative pressure isolation room." A room with special characteristics to prevent the spread of droplet nuclei expelled by a TB patient, including negative-pressure ventilation.

**cough-inducing procedures**—procedures that make a patient cough, such as sputum induction and bronchoscopy

**diagnostic evaluation**—an evaluation used to diagnose TB disease; includes a medical history, a chest x-ray, the collection of specimens for bacteriologic examination, and possibly a tuberculin skin test or an interferon-gamma release assay (blood test) **environmental controls**—the second level in the hierarchy of TB infection-control measures; engineering systems used to prevent the transmission of TB in health care settings, including ventilation, high-efficiency particulate air (HEPA) filtration, and ultraviolet germicidal irradiation

#### fit check—see user seal check

**fit test**—a method to evaluate the fit of a respirator on a person

**health care setting**—a place where health care is delivered; includes inpatient, outpatient settings, TB clinics, settings in which homebased health-care and emergency medical services are provided, and laboratories handling TB clinical samples

**high efficiency particulate air (HEPA) filters**—special filters that can be used in ventilation systems to help remove droplet nuclei from the air **negative pressure**—the difference in airpressure between two areas. A room that is under negative pressure has a lower pressure than adjacent areas, which keeps air from flowing out of the room and into adjacent rooms or areas. Negative pressure is also used to describe a nonpowered respirator.

## negative pressure isolation room—see airborne infection isolation (AII) room

**personal respirators**—special device designed to protect users from inhaling droplet nuclei; used in health care facilities and other settings where TB may be spread

**respiratory-protection controls**—the third level in the hierarchy of TB infection-control measures; used to minimize the risk for exposure to *M. tuberculosis* 


**surgical mask**—device worn over the nose and mouth of a person with suspected or confirmed infectious TB disease to prevent infectious droplet nuclei from being spread (exhaled) into the air **TB risk assessment**—an initial and ongoing evaluation of the risk for transmission of *M. tuberculosis* in a particular health care setting

**TB testing**—an administrative control measure in which evaluation for latent TB infection (LTBI) and TB disease are performed through initial and serial testing of health care workers

**ultraviolet germicidal irradiation**—the use of special lamps that give off ultraviolet light, which kills the tubercle bacilli contained in droplet nuclei

**user seal check**—formerly called "fit check"; procedure performed to check for the proper seal of a respirator each time a respirator is put on

**ventilation systems**—air systems designed to maintain negative pressure and to exhaust the air properly; designed to minimize the spread of TB in a health care facility



Infectiousness is directly related to the number of tubercle bacilli that a TB patient expels into the air.

TB patients expel more tubercle bacilli if they have a cough that produces a lot of sputum.

Usually, only people with TB of the lungs (pulmonary), airway, or larynx are infectious.

Patients who do not cover their cough are more likely to expel tubercle bacilli.

Patients who have not been receiving adequate treatment are much more likely to be infectious than patients who have been receiving adequate treatment.

## Infectiousness

Infectiousness is directly related to the number of tubercle bacilli the TB patient expels into the air. Patients who expel many tubercle bacilli are more infectious than patients who expel few or no bacilli. The number of tubercle bacilli expelled by a TB patient depends on the following factors:

#### Presence of a cough

TB patients expel more tubercle bacilli if they have a cough that produces a lot of sputum.

• Cavity in the lung

Because there are many tubercle bacilli in a cavity, TB patients who have a cavity in the lung may be expelling large amounts of tubercle bacilli if they are coughing.

• **Positive sputum smear result** The presence of acid-fast bacilli on a sputum smear indicates that the patient may be expelling many tubercle bacilli.

### • Site of the disease

Usually, only people with TB of the lungs, airway, or larynx are infectious. This is because these people may be coughing and expelling tubercle bacilli into the air. People with extrapulmonary TB other than the airway and larynx (with no pulmonary involvement) generally are not infectious. This is because tubercle bacilli usually cannot be expelled into the air from a non-respiratory extrapulmonary site.

- Not covering mouth and nose when coughing Patients who do not cover their mouth and nose when they cough are more likely to expel tubercle bacilli.
- Not receiving adequate treatment or having prolonged illness

Patients who have not been receiving adequate TB treatment are much more likely to be infectious than patients who have been receiving adequate treatment for 2 weeks or longer. Patients who have been receiving adequate treatment usually respond to treatment; in other words, their symptoms improve and eventually go away.

### Cough-inducing procedures

Patients may expel tubercle bacilli if they are undergoing medical procedures that cause them to cough (for example, bronchoscopy or sputum induction).

Factors Associated with More Infectiousness	Factors Associated with Less Infectiousness
Presence of a cough	No cough
Cavity in the lung	No cavity in the lung
Acid-fast bacilli on sputum smear	No acid-fast bacilli on sputum smear
TB of the lungs, airway, or larynx	Most extrapulmonary (non-respiratory) TB
Patient not covering mouth and nose when coughing or sneezing	Patient covering mouth and nose when coughing
Not receiving adequate treatment or having prolonged illness	Receiving adequate treatment for 2 weeks or longer
Undergoing cough-inducing procedures	Not undergoing cough-inducing procedures
Positive sputum cultures	Negative sputum cultures

Table 5.1 Infectiousness of People Known to Have or Suspected of Having T	TB Disease.*
---	--------------

\* Infectiousness depends on a variety of factors. Clinicians should consider all of these factors when determining whether a TB patient should be considered infectious.

Young children with TB disease are less likely than adults to be infectious.

Infectiousness appears to decline very rapidly after adequate treatment is started, but how quickly it declines varies from patient to patient. Young children with pulmonary or laryngeal TB disease are less likely than adults to be infectious. This is because children are sometimes unable to produce sputum when they cough. However, it is still possible for children to transmit TB to others if they have characteristics that are associated with infectiousness, such as a positive AFB smear or a cavity on a chest x-ray.

Infectiousness appears to decline very rapidly after adequate treatment is started, but how quickly it declines varies from patient to patient. Some patients may remain infectious for weeks or even months. Patients with drug-resistant TB may not respond to the initial drug regimen; they will probably remain infectious until they receive an adequate treatment regimen.

Patients can be considered noninfectious when they meet **all** of the following criteria:

- They have been receiving adequate treatment for 2 weeks or longer;
- Their symptoms have improved (for example, they are coughing less and they no longer have a fever); and
- They have THREE consecutive negative sputum smears from sputum collected in 8 to 24 hour intervals (at least one being an early morning specimen).

## Study Questions 5.1–5.3

5.1 List seven factors that affect the infectiousness of a TB patient.

5.2 Why does the site of disease affect the infectiousness of a TB patient?

5.3 When can a TB patient be considered noninfectious? List all three criteria.

Answers to study questions are on pages 37–41

## දි Case Study 5.1

For each of the following situations, decide whether the patient should be considered infectious or noninfectious, and explain why.

Two weeks ago, Mr. Lopez had a sputum smear that was positive; since then no sputum specimens have been tested. Mr. Lopez started self-administered TB treatment 7 days ago. He still has a cough.

Ms. Nguyen, a patient with pulmonary TB, has been receiving directly observed therapy (DOT) for 6 weeks and no longer has symptoms of TB. She has had three sputum smears. The first one was positive, but the last two were negative.

Mr. Martin started DOT treatment for pulmonary TB in April. His symptoms went away and his sputum smears were negative in May. However the outreach worker was unable to locate him on June 5th and has not been able to contact him since that time. Mr. Martin returned to the TB clinic on August 2nd and was still coughing.

Answers to case study questions are on pages 42–43



About 20% to 30% of contacts of someone who has infectious TB disease become infected with M. tuberculosis.

TB is most likely to be transmitted when health care workers and patients come in contact with persons who have unsuspected TB disease, who are not receiving adequate treatment, and who have not been isolated from others.

## **Infection Control**

TB is a communicable disease. On average, 20% to 30% of contacts of someone who has infectious TB disease become infected with *M. tuberculosis*. However, TB patients vary in their infectiousness; some infect most or all of their contacts, whereas others infect few or none of their contacts. Contacts are defined as persons exposed to someone with infectious TB disease. This can include family members, roommates or housemates, close friends, coworkers, classmates, and others.

TB can be transmitted in just about any setting. It can be spread in places such as homes or worksites. However, TB is most likely to be transmitted in health care settings when health care workers and patients come in contact with persons who have unsuspected TB disease, who are not receiving adequate treatment, and who have not been isolated from others. These **health care settings** include clinics, hospitals, and settings in which home-based health care and emergency medical services are provided. Several outbreaks of TB in health care settings, including outbreaks of multidrug-resistant TB (MDR TB) and extensively drug-resistant TB (XDR TB), have heightened concerns about the spread of TB in these settings. Exposure to M. tuberculosis is of particular concern to persons living with HIV; these persons are at a very high risk of developing TB disease if infected with *M. tuberculosis*. To prevent the spread of TB, all health care settings should implement infection-control measures. To ensure that infection-control measures are properly implemented, each health care setting should develop an infection-control program. Other non-traditional facility-based settings that should develop TB infection control programs include congregate settings such as nursing homes, correctional facilities, homeless shelters, drug treatment centers, and other places that serve clients who are at risk for being infected with M. tuberculosis.

## **Role of the Health Department in Infection Control**

Health department TB control programs should not only ensure that each of their clinics develop a TB infection-control program; they should also be able to provide consultation about TB infection control to other health care and congregate settings in their communities.

Specifically, health departments should be able to assist health care settings with:

- Understanding the importance of infection control principles
- Reporting confirmed or suspected TB cases as quickly as possible
- Conducting contact investigations
- Ensuring there is a plan for TB patients to receive follow-up care after they are discharged
- Conducting risk assessments, testing, surveillance, outbreak investigations, and other aspects of a TB infection-control program
- Planning and implementation of TB control activities

The health department should work closely with health care facilities to help them report confirmed or suspected TB cases as quickly as possible. When the health department receives a report of a TB case or suspected case, it should begin a contact investigation. For more information on conducting contact investigations, refer to *Module 8, Contact Investigations for Tuberculosis*.

Moreover, health departments and health care settings should work together to make sure there is a plan for TB patients to receive follow-up care after they are discharged. Health departments should also ensure that health care workers who visit TB patients at homes or other settings follow proper precautions to protect themselves from exposure to *M. tuberculosis*. The health department should also be able to help facilities with a TB risk assessment, testing, surveillance, outbreak investigations, and other aspects of a TB infection-control program.

The health department should work closely with health care facilities to help them report confirmed or suspected TB cases as quickly as possible. The main goals of an infection-control program are to detect TB disease early and to promptly isolate and treat people who have TB disease.

## **TB Infection-Control Program Fundamentals**

The main goals of a TB infection-control program are to ensure early and prompt

- Detection of TB disease
- Airborne precautions (e.g., isolation of people with known or suspected TB disease)
- Treatment of people with known or suspected TB disease

### **Detection of TB Disease**

In areas where TB is common, staff of health care facilities should be alert for TB. Staff at public health and community clinics should be especially aware of TB signs and symptoms, as patients who are at high risk for TB often receive care at these settings prior to diagnosis or treatment. Personnel who admit patients to facilities should be trained to ask appropriate questions to help detect patients who have signs or symptoms of TB. Staff at homeless shelters, nursing homes, and correctional facilities should also be aware of TB signs and symptoms to detect TB among their clients or workers.

To detect persons who have TB disease as soon as possible, clinicians and other health care workers should suspect the possibility of TB disease in anyone who has any of these signs or symptoms:

- Persistent cough (3 weeks or longer)
- Chest pain
- Bloody sputum
- Weight loss or loss of appetite
- Fever
- Chills
- Night sweats
- Malaise
- Fatigue

Persons who have any of these symptoms should be given a diagnostic evaluation as soon as possible (for more information on diagnosing TB disease, refer to *Module 3, Targeted Testing and the Diagnosis of Latent Tuberculosis Infection and Tuberculosis Disease*). People with known or suspected TB disease should be asked to cover their nose and mouth when coughing or sneezing, even when in an area away from others. These persons should also be given a **surgical mask** (Figure 5.3) and instructed to keep it on, or they should be supplied with tissues to cover their cough or sneeze.

Airborne precautions should be taken for any person who has signs or symptoms of TB disease.

#### **Airborne Precautions**

Airborne precautions should be taken for any persons who have signs or symptoms of TB disease. This means that persons who have or are suspected to have TB disease should be placed in an area away from other patients. If a facility has an **airborne infection isolation (AII) room**, persons with known or suspected TB disease should preferably be placed there. For more information on AII rooms, see the Environmental Controls Section of this Module. If a facility does not have AII rooms, persons who have or are suspected to have TB disease should be placed in a room that has been designated for isolation of persons with suspected or known infectious TB. Patients should be instructed to observe strict respiratory hygiene and cough etiquette procedures (e.g., covering their cough or sneeze).

Clinics should take special care to separate patients with suspected or confirmed infectious TB from those with HIV infection and other immunocompromising conditions that increase the likelihood of developing TB disease if infected with *M. tuberculosis*. Immunosuppressed patients with suspected or confirmed infectious TB disease need to be physically separated from others to protect both the patient and others they may infect. One strategy to avoid exposing HIV-infected and other immunocompromised persons to *M. tuberculosis* at clinics is to designate certain times of the day to schedule appointments for patients with infectious TB disease. Another strategy is to treat patients with infectious TB in areas at a facility in which immunocompromised persons are not treated.

Health care settings, such as TB clinics, in which patients with suspected or confirmed TB disease are expected to be encountered, should also implement a respiratory protection program. In these settings, health care workers who enter AII rooms, visit areas in which persons with suspected or confirmed TB disease are located, or transport patients with suspected or confirmed TB disease in vehicles should be included in the respiratory protection program. When persons with suspected or confirmed infectious TB disease are in the TB clinic and not in an AII room, they should wear a surgical mask, if possible.

For settings other than clinics, patients with suspected TB disease should be promptly referred so that they can receive a medical evaluation. These patients should not stay in the setting any longer than the time it takes to arrange a referral or transfer to an AII room. The patient should be given a surgical mask, if possible, and instructed to follow proper cough etiquette procedures.

All cough-inducing and aerosol-generating procedures should be performed using environmental controls (e.g., in a sputum induction booth or an AII room). Patients should be left in the booth or AII room until coughing subsides. Another patient or health care worker should not be allowed to enter the booth or the AII room until enough time has passed for adequate removal of *M. tuberculosis*-contaminated air.

### Discontinuation of Airborne Isolation for Patients with Suspected TB Disease

For patients with suspected TB disease, airborne precautions may be discontinued when infectious TB disease is considered unlikely and either another diagnosis is made or the patient has three consecutive, negative sputum smear results. Each of the three sputum specimens should be collected in 8 to 24-hour intervals (at least one being an early morning specimen).

Results from the Xpert MTB/RIF assay may also be used as an aid in decisions regarding the discontinuation of airborne isolation. Patients with one or two negative Xpert MTB/RIF assay test results may be able to be released from airborne isolation. However, Xpert MTB/RIF assay results should not be the sole basis for infection control practices. The decision whether to use one or two tests should be based on the specific patient and hospital guidelines. Decisions regarding whether to remove a patient from isolation should always be based on all the information available about the patient. The Xpert MTB/RIF assay does not replace the need for AFB smear microscopy, culture for mycobacteria, growthbased drug susceptibility testing, and genotyping. Providers and laboratories need to ensure that patient specimens are available for all recommended mycobacterial testing.

### **Treatment**

Patients diagnosed with TB disease should start appropriate treatment immediately, preferably by DOT to ensure adherence. For more information on TB treatment, please refer to *Module 4, Treatment of Latent Tuberculosis Infection and Tuberculosis Disease.* 

# Study Questions 5.4–5.6

5.4 Under what circumstances is TB most likely to be transmitted in health care facilities?

5.5 How can the health department help health care facilities in preventing the spread of TB?

5.6 What are the main goals of a TB infection-control program?

Answers to study questions are on pages 37–41

# Study Questions 5.7–5.8

5.7 What would make a health care worker suspect that a patient has TB disease?

5.8 What should a health care worker do when he or she suspects that a patient has TB disease?

Answers to study questions are on pages 37–41

## දි Case Study 5.2

You are checking patients into the TB clinic. An elderly man comes to the desk and says someone told him to come and get checked because one of his friends has TB. You notice that he looks sick and is coughing frequently. The waiting room is full of patients, and you know it will probably be more than an hour before the physician can see him.

What should you do?

Answers to case studies are on pages 42-43

## **Developing an Infection-Control Program**

A health care or congregate setting's TB infection-control program should be based on a three-level hierarchy of control measures.

The three levels of control include

- Administrative controls
- Environmental controls
- Respiratory-protection controls

**Administrative controls**, the first and most important level of the infection-control program, are management measures that are intended to reduce the risk or exposure to persons with infectious TB. The second level of the hierarchy, **environmental controls**, aims to reduce the concentration of infectious *M. tuberculosis* droplet nuclei in the air.

These two measures reduce, but do not eliminate, the risk of TB in areas where exposure can still occur (for example, AII rooms and rooms where cough-inducing or aerosol-generating procedures are performed). Because persons entering these areas may be exposed to airborne *M. tuberculosis*, the third level of the infection-control program is the use of **respiratory-protection controls**. Respiratory-protection control procedures also need to be in place for persons in other settings in which administrative and environmental controls may not protect them from inhaling infectious droplet nuclei. These persons may include those who transport patients with suspected or confirmed infectious TB disease in ambulances, or persons who provide home-based health care to TB patients.

The specifics of each TB infection-control program for health care or congregate settings may differ depending on whether a setting will provide health care or will transfer patients with suspected or confirmed TB disease. The specifics of each TB infection-control program will also differ based on the setting's TB risk assessment.

Administrative controls are the first and most important level of a TB infection-control program.

Environmental controls aim to reduce the concentration of infectious M. tuberculosis droplet nuclei in the air.

Respiratory-protection controls are used in settings where persons may be exposed to airborne M. tuberculosis. Each health care setting should assign someone the responsibility for implementing the TB infection-control program.

Each health care setting should develop and implement a written TB infection control plan.

All settings should conduct an initial and ongoing TB risk assessments to monitor and evaluate the quality of TB infection control.

## **Administrative Controls**

The first and most important level of a TB infection-control program is the use of administrative measures to reduce the risk of exposure to persons who might have TB disease. Administrative controls consist of the following activities:

 Assigning someone the responsibility for TB infection control in the setting

At each health care setting, a person or group with expertise in TB and infection control should be assigned supervisory responsibility for implementing the TB infection-control program. The supervisor should be in charge of conducting a **TB risk assessment** and ensuring appropriate training and education of health care workers.

 Developing and implementing a written TBinfection control plan

Each health care setting should develop and implement a written TB infection control plan. The plan should specify policies and work practices to ensure prompt detection, isolation, and treatment or transfer of persons who have suspected or confirmed TB disease.

#### Conducting a TB Risk Assessment

A TB risk assessment consists of evaluating the risk of TB transmission in the health care setting. A TB risk assessment examines a number of factors, including:

- Number of patients with TB disease in the setting;
- Promptness of the detection, isolation, and evaluation of patients with suspected or confirmed TB;
- Evidence of transmission of *M. tuberculosis* in the setting; and
- Community rate of TB disease.

All health care settings should conduct initial and ongoing TB risk assessments to monitor and evaluate the quality of TB infection control. For more information on assessing the risk of TB transmission in your health care setting, please refer to the TB Risk Assessment and Testing Program section of this module.

 Ensuring the availability of prompt laboratory processing, testing, and reporting of results

In hospital and clinic health care settings, workers should have access to a laboratory that will process, test, and report results back to them and the infection-control team in a prompt manner. This will help determine if patients are still infectious and if they need to remain in an AII room.  Implementing effective work practices for managing patients who may have TB

The primary TB risk to health care workers is when they come in contact with patients who have undiagnosed or unsuspected TB disease. Once a patient with TB disease is identified or suspected, the appropriate measures should be taken to decrease the risk of TB transmission to other patients and health care workers.

- Ensuring proper cleaning and sterilization or disinfection of equipment that might be contaminated Medical instruments and equipment used on patients who have TB disease are usually not involved in the transmission of TB. However, there have been some cases where the transmission of TB has been linked to bronchoscopes that were contaminated with *M. tuberculosis*. Equipment should be cleaned, disinfected, or sterilized to decrease the risk for TB transmission.
- Educating, training, and counseling health care workers about TB

Training and education for health care workers is an important part of administrative controls. All health care workers should be educated about the basic concepts of TB transmission and pathogenesis, including information on the difference between latent TB infection (LTBI) and active TB disease, infection control practices, the signs and symptoms of TB disease, environmental controls, personal respirator training, and the importance of participating in the employee TB testing program. Health care worker training and education can help ensure that TB infectioncontrol measures are properly followed.

• Testing and evaluating workers who are at risk for TB or may be exposed to TB

TB testing programs can protect both workers and patients. Testing can help to prevent the chance of future TB transmission by identifying gaps in infection control, as well as the prompt treatment of health care workers who have TB disease or LTBI. Baseline tuberculin skin testing (TST) or testing with an interferon-gamma release assay (IGRA) is recommended for all health care workers who may have come in contact with persons with TB. Each setting should determine if and how often serial testing is offered depending upon the risk of TB transmission in their setting. Any worker who develops symptoms of TB disease or whose TST or IGRA result converts to positive should be evaluated immediately. For more information on assessing the risk of TB transmission in your health care setting and determining the frequency of TB testing, please refer to the TB Risk Assessment and Testing Program section of this module.

All health care workers should be educated about basic TB concepts, infection control, and the importance TB testing programs.

Health care workers who may be exposed to TB should be included in a TB testing and prevention program.

Each health care setting should determine if and how often serial testing is offered depending upon the risk of TB transmission in their setting. Use posters and signs to remind patients of proper cough etiquette and respiratory hygiene.

State and local TB control programs should communicate with high risk health care settings.

Environmental controls consist of technologies that are designed to prevent the spread and reduce the concentration of droplet nuclei in the air

- Applying epidemiology-based prevention principles, including the use of setting-related TB infection control data
- Using posters and signs to remind patients of proper cough etiquette and respiratory hygiene
  Posters and signs reminding patients of the importance of covering their nose and mouth when coughing or sneezing should be placed in highly visible areas.
- Coordinating efforts between the local health department and high-risk health care and congregate settings

State or local health department TB control programs and high-risk health care and congregate settings should establish regular communication. The TB control program can help with the planning and implementation of TB control activities in these settings. TB control programs should also work together with health care and congregate settings when conducting contact investigations for patients or health care workers who have TB disease. For more information about contact investigations, refer to *Module 8, Contact Investigations for Tuberculosis*.

## **Environmental Controls**

The second level of an infection-control program is the use of environmental controls. Environmental controls consist of engineering technologies that are designed to prevent the spread and reduce the concentration of infectious TB droplet nuclei in the air. The technologies include:

- Ventilation
- High efficiency particulate air filtration (HEPA)
- Ultraviolet germicidal irradiation (UVGI)

The specifics of the environmental controls will differ for each health care setting. Health care and congregate settings should seek the advice of experts for designing, implementing, and maintaining an effective ventilation system and using other environmental technologies for infection control purposes. (For additional and more detailed information on environmental technologies, please refer to the CDC's *Guidelines for Preventing the Transmission of Mycobacterium tuberculosis in Health-Care Settings, 2005* and the Curry International TB Center's Tuberculosis Infection Control: A Practical Manual for *Preventing TB.*)

## Ventilation

**Ventilation** is the movement of air in a building and the replacement of air in a building with air from outside. When fresh air enters a room, it dilutes the concentration of particles in room air, such as droplet nuclei containing *M. tuberculosis*. There are two general types of ventilation:

- Natural Ventilation
- Mechanical Ventilation

**Natural ventilation** relies on open doors and windows to bring in air from the outside. Natural ventilation can be useful for non-traditional facility-based and congregate settings that do not have a central ventilation system. In these settings, waiting rooms, shelter dormitories, or other rooms in which people congregate should have an operable window, door, or skylight that is kept open as often as possible. Fans can be used to help distribute the air. When using natural ventilation, facility staff should be aware of the direction of airflow. If the air direction is known, staff should sit near the fresh air source and clients should sit near the exhaust location. This can help protect staff from *M. tuberculosis* expelled by persons with TB.

**Mechanical ventilation** refers to the use of technological equipment to circulate and move air in a building. Mechanical ventilation technologies should be used by hospitals, TB clinics, and other health care and congregate settings in which it is expected to see a confirmed or suspected TB patient. Mechanical ventilation can consist of two types of technologies:

- Local Exhaust Ventilation
- General Ventilation

### Local Exhaust Ventilation

Local exhaust ventilation is used to control the source of infection by stopping airborne contaminants before they spread into the general environment. Local exhaust ventilation, which includes the use of external hoods, booths, and tents, should be used for cough-inducing and aerosol-generating procedures. If local exhaust ventilation cannot be used, cough-inducing and aerosol-generating procedures should be performed preferably in an **airborne infection isolation room (AII)** or a sputum induction booth. If an AII room or a sputum induction booth is not available, the procedures should be performed outdoors or somewhere away from people, windows, and air intakes.

When using natural ventilation, facility staff should sit near the fresh air source and clients should sit near exhaust location.

Cough-inducing procedures should be done in All rooms or sputum induction booths.

#### **General Ventilation**

General ventilation systems maintain air quality in health care settings by the:

- Dilution of contaminated air
- Removal of contaminated air
- Control of airflow patterns in patient/procedure room or setting (for example, negative pressure in AII rooms)

**Air dilution** occurs when an uncontaminated air supply mixes with contaminated air in a room. Removal occurs when the exhaust system removes the air from the room and places it outside, away from people, air intakes, or windows. This process reduces the concentration of TB droplet nuclei in the room.

In TB clinics, hospitals, and other inpatient settings, patients known to have TB disease or suspected of having TB disease should be placed in an AII room right away, if available. TB AII rooms are designed to prevent the spread of droplet nuclei expelled by a TB patient. Health care facilities that provide care for patients with suspected or confirmed infectious TB disease should have at least one AII room. Medical facilities in correctional settings should also have at least one AII room. The need for additional AII rooms should be based on the TB risk assessment for the setting.

One characteristic of TB AII rooms is that they are at **negative pressure** relative to other parts of the facility. Negative pressure allows the uncontaminated air to flow from the corridors into the AII room. The air from the AII room cannot escape to other parts of the health care setting. Air from the AII room can be exhausted directly to the outdoors, where any infectious droplet nuclei will be diluted in the outdoor air and killed by the sunlight. Alternatively, the air can be passed through a special HEPA filter that removes all of the droplet nuclei before the air is returned to the general circulation. The door must be kept closed in order to maintain negative pressure, and the room must be checked periodically to make sure that it remains at negative pressure.

#### High Efficiency Particulate Air (HEPA) filters

HEPA filters are special filters that can be used in ventilation systems to help remove droplet nuclei from the air. HEPA filters must be used when releasing air from local exhaust ventilation booths into surrounding areas and when releasing air from an AII room to the general ventilation system.

Patients known to have TB disease or suspected of having TB disease should be placed in TB All room right away.

HEPA filters can be used in ventilation systems to help remove droplet nuclei from the air.

### Ultraviolet Germicidal Irradiation (UVGI)

UVGI is an air-cleaning technology that consists of special lamps that give off ultraviolet light. The lamps are used to kill the tubercle bacilli contained in droplet nuclei. However, exposure to ultraviolet light can be harmful to the skin and eyes of humans, so the lamps must be installed in the upper part of rooms or corridors or placed in exhaust ducts. HEPA filters and UVGI should be used in conjunction with other infection control measures.

## **Respiratory-Protection Controls**

The third level of infection-control is the use of respiratory protection equipment. Respiratory-protection controls include:

- Implementing a respiratory-protection program
- Training health care workers on respiratory protection
- Educating patients on respiratory hygiene and the importance of covering their cough

All health care settings that use respiratory-protection controls are required by the Occupational Safety and Health Administration (OSHA) to develop, implement, and maintain a respiratory-protection program.

Respiratory-protection controls reduce the risk of TB transmission in settings where administrative and environmental controls may not fully protect persons against droplet nuclei.

In these settings, personal respiratory protection should be used by all persons, including health care workers and visitors. These settings include:

- TB AII rooms
- Rooms where cough-inducing or aerosol generating procedures are done
- Ambulances and other vehicles transporting infectious TB patients
- The homes of infectious TB patients

In these settings, health care workers should use **personal respirators** that are designed to filter out droplet nuclei (Figures 5.1 and 5.2). Health care workers should be taught how and when to use personal respirators.

Laboratorians who conduct aerosol-producing procedures may require respiratory protection. The decision to use respiratory protection in this setting should be made on an individual basis, depending upon ventilation and the lab procedure.

Health care workers should use personal respirators in TB All rooms, rooms where cough-inducing procedures are done, ambulances transporting infectious TB patients, and homes of infectious TB patients.

## **Selection and Fit Testing of Respirators**

Personal respirators that can be used to protect against *M. tuberculosis* include:

- Nonpowered respirators with N95, N99, N100, R95, R99, R100, P95, P99, and P100 filters (including disposable respirators);
- Powered air-purifying respirators (PAPRs) with highefficiency filters; and
- Supplied-air respirators.

When selecting respirators for use in a health care setting, the most important factor to consider is whether or not the respirator can fit the varying facial sizes and characteristics of health care workers. A **fit test** is a method used to determine which respirator fits the user. A **user seal check** is a procedure done each time a respirator is put on to ensure that the respirator is properly sealed.

### **Respirators and Surgical Masks**

It is very important to understand the difference between a respirator and a surgical mask.

Respirators are designed to protect health care workers and other individuals from breathing in (inhaling) droplet nuclei. This can protect these individuals from becoming infected with *M. tuberculosis* when in contact with a person with infectious TB.

Surgical masks (Figure 5.3) are designed to stop droplet nuclei from being spread (exhaled) into the air by the person wearing them when he or she breathes, talks, coughs, or sneezes. Persons with suspected or confirmed infectious TB should be given a surgical mask to wear to prevent them from expelling infectious droplet nuclei.



Figure 5.1 The personal respirators in this photograph are specially designed to filter out droplet nuclei



Figure 5.2 Health care worker wearing a personal respirator



Figure 5.3 Patient wearing a surgical mask. This mask is designed to stop droplet nuclei from being spread (exhaled) by the patient.

#### Table 5.2 TB Infection-Control Program: Level of Controls.

#### **Administrative Controls**

- Assign responsibility for TB infection control
- Conduct TB risk assessment
- Develop and institute a written TB infection-control plan
- Ensure the timely availability of recommended laboratory processing, testing, and reporting of results
- Implement effective work practices for the management of patients with suspected or confirmed TB disease
- Ensure proper cleaning and sterilization or disinfection of potentially contaminated equipment
- Train and educate health care workers
- Test and evaluate health care workers for TB infection and disease
- Apply epidemiologic-based prevention principles
- Use posters and signs demonstrating and advising respiratory hygiene and cough etiquette
- Coordinate efforts with the local or state health department

#### **Environmental Controls**

- Reduce concentration of infectious droplet nuclei through the following technologies
  - Ventilation
    - Natural ventilation
    - Mechanical ventilation
  - High efficiency particulate air filtration (HEPA)
  - Ultraviolet germicidal irradiation (UVGI)

#### **Respiratory-Protection Controls**

- Implement a respiratory-protection program
- Train health care workers on respiratory protection
- Educate patients on respiratory hygiene and the importance of covering their cough
- Test health care workers for mask fit and functionality

## Study Questions 5.9–5.12

5.9 What are the three levels of control that form the basis of a TB infection-control program?

5.10 List five administrative control measures that should be taken in health care settings to reduce the risk of exposure to persons who may have TB disease.

5.11 Where should health care workers conduct sputum induction, bronchoscopy, or other cough-inducing procedures?

5.12 What is a TB airborne infection isolation (AII) room? What are the important characteristics of an AII room?

Answers to study questions are on pages 37–41

# Study Questions 5.13–5.15

5.13 How do ventilation systems help prevent the spread of TB?

5.14 Give four examples of settings where personal respirators should be used.

5.15 What is the difference in use between a respirator and a surgical mask?

Answers to study questions are on pages 37–41

All residential facilities where patients with TB receive care should establish and follow an infection-control program.

## **TB Risk Assessment and Testing Program**

### **TB Risk Assessment**

Every health care and congregate setting should conduct initial and ongoing evaluations of the risk for transmission of *M. tuberculosis*. The TB risk assessment determines the types of administrative, environmental, and respiratory-protection controls needed for a setting. It also serves as an ongoing monitoring and evaluation tool of the infection-control program. The TB risk assessment examines a number of factors, including:

- Number of patients with TB disease in the setting
- Promptness of the detection, isolation, and evaluation of patients with suspected or confirmed TB
- Evidence of transmission of *M. tuberculosis* in the setting
- Community rate of TB disease

For more detailed information on how to conduct a TB risk assessment, please refer to the CDC *Guidelines for Preventing the Transmission of Mycobacterium tuberculosis in Health-Care Settings*, 2005.

### **Risk Classification**

The risk level, or risk classification, will vary from setting to setting. There are three TB risk classifications:

- Low risk
- Medium risk
- Potential ongoing transmission

The **low risk classification** should be used for settings in which persons with TB disease are not expected to be encountered. Exposure to *M. tuberculosis* in these settings is unlikely.

The **medium risk classification** should be used for settings in which the risk assessment has determined that health care workers will possibly be exposed to persons with TB disease. Medium risk classification can also be used for settings in which health care workers will be exposed to clinical specimens that may contain *M. tuberculosis*.

The **potential ongoing transmission classification** should be temporarily assigned to any setting where there is evidence of person-to-person transmission of *M. tuberculosis* in the past year.

#### **TB Testing Program**

Conducting a TB risk assessment helps health care and congregate settings determine the need for a TB testing program and the frequency of the testing.

For health care settings that are classified as **low risk**, all health care workers should receive baseline TB testing when they are hired. A two-step TST or a single-step IGRA can be used for the testing. For more information on testing and diagnosis, please refer to *Module 3, Targeted Testing and the Diagnosis of Latent Tuberculosis Infection and Tuberculosis Disease*. After baseline testing for TB infection, there is no need for additional TB testing for the health care workers unless a situation has occurred where they have been exposed to *M. tuberculosis*. Health care workers with a positive baseline test result for TB infection of treatment for LTBI or TB disease should receive a chest x-ray to ensure that they do not have TB disease. Repeat chest x-rays are not needed unless the health care worker has signs and symptoms of TB disease.

For health care settings that are classified as **medium risk**, all health care workers should receive baseline TB testing when they are hired. A two-step TST or a single-step IGRA can be used for the testing. After baseline testing for TB infection, health care workers should receive TB testing **annually**. Health care workers with a positive baseline or newly positive test result for TB infection or documentation of treatment for LTBI or TB disease should receive a chest x-ray to ensure that they do not have TB disease. Since these health care workers will always test positive on TST or IGRA, they should not participate in serial testing; instead, they should receive an annual symptom screen. These health care workers should also be educated about the symptoms of TB disease and they should be instructed to report any such symptoms to the occupational health unit. Repeat chest x-rays are not needed unless the health care worker has signs and symptoms of TB disease.

For health care settings that are classified as **potential ongoing transmission**, health care workers may need to be tested for TB infection every 8 to 10 weeks. This testing should continue until gaps in infection control have been addressed and there is no evidence of ongoing *M. tuberculosis* transmission. Once it has been determined there is no ongoing transmission, the health care setting can be reclassified as a medium risk.

TB Risk Classification	Frequency for TB Testing
Low Risk	Conduct baseline test when health care worker is hired
	No further testing needed unless exposure occurs
Medium Risk	Conduct baseline test when health care worker is hired
	Repeat test annually
Potential Ongoing Transmission	Conduct baseline test when health care worker is hired
	Repeat test every 8 to 10 weeks until there is no evidence of ongoing <i>M. tuberculosis</i> transmission in the setting

#### Table 5.3 TB Risk Classification and TB Testing Frequency for Health Care Settings.

All nontraditional facilitybased settings where patients with TB receive care should establish and follow an infectioncontrol program.

Medical settings in correctional facilities should be classified as medium risk given the possibility that staff may be exposed to persons with TB disease.

## Special Considerations for Infection Control in Nontraditional Facility–Based Settings

All nontraditional facility-based settings where patients with TB receive care should establish and follow an infection-control program. This includes congregate settings such as nursing homes, correctional facilities, homeless shelters, drug treatment centers, and other places. As in other health care settings, the main goal of the infection-control program should be to detect TB disease early and arrange for the isolation and treatment of patients suspected of having TB. Local health departments and congregate settings should collaborate to provide training and education to clients and employees about TB, as well as conducting contact investigations when necessary. Other nontraditional facility-based settings that should establish an infection-control program include emergency medical services, home-based health care, and outreach settings. (For more detailed information on developing an infection control plan for these settings, please refer to CDC's Guidelines for *Preventing the Transmission of Mycobacterium tuberculosis* in Health-Care Settings, 2005 and the Curry International TB Center's Tuberculosis Infection Control: A Practical Manual for *Preventing TB.*)

## **Medical Settings in Correctional Facilities**

TB is also a major health concern in correctional facilities. All correctional facilities should have a written infection-control plan for both employees and inmates. Medical settings in correctional facilities should be classified as at least medium risk based on the possibility of exposure to persons with TB disease. Thus, all correctional staff should be tested for TB annually. Furthermore, a respiratory-protection program should be implemented with at least one AII room available in the correctional facility. Inmates with suspected or confirmed infectious TB disease who must be transported outside an AII room should wear a surgical mask during transport.

Correctional facilities should maintain a tracking system for inmate TB testing and treatment and establish a mechanism for sharing this information with state and local health departments and other correctional facilities. Confidentiality of inmate information should be ensured during testing for signs and symptoms of TB.

#### **Homeless Shelters**

TB is more common in the homeless population than in the general population. Homeless shelters with health clinics should observe the same TB infection-control measures as outpatient clinics. Several factors in the shelter's environment can influence the likelihood of TB transmission. Factors include how crowded the shelter is, and the ventilation system of the shelter.

#### **Emergency Medical Services**

Although the overall risk of TB transmission is low, there is documented transmission of *M. tuberculosis* in emergency medical services (EMS) occupational settings. Thus, EMS workers should be included in a comprehensive testing program for *M. tuberculosis* infection as indicated by the risk classification for their setting. Persons with suspected or confirmed infectious TB who are transported in an ambulance should wear a surgical mask, if possible. The drivers, health care workers, and other staff who are transporting the patient should consider wearing an N95 respirator.

The ambulance ventilation system should be operated in the nonrecirculating mode with the maximum amount of outdoor air provided. If the vehicle has a rear exhaust fan, it should be used during transport. If the vehicle is equipped with HEPA filters they should be used. If an ambulance is not used, the ventilation system for the vehicle should bring in as much outdoor air as possible, and the system should be set to nonrecirculating.

Homeless shelters with health clinics should observe the same TB infection-control measures as outpatient clinics.

If transporting a patient with suspected or confirmed infectious TB, the ambulance should allow for the maximum amount of outdoor air to be circulated in the vehicle.

#### **Long Term-Care Facilities**

Long term-care facilities (LTCFs) include hospices and nursing homes. Infection with *M. tuberculosis* poses a health risk to patients, health care workers, visitors, and volunteers. New employees and residents to these settings should receive a symptom screen and possibly a test for *M. tuberculosis* infection.

LTCFs must have adequate administrative and environmental controls, including airborne precaution capabilities and respiratory-protection programs if they accept patients with suspected or confirmed infectious TB.

Patients with suspected or confirmed infectious TB disease should not stay in the LTCF unless adequate administrative and environmental controls are in place. Persons with TB disease who are determined to be noninfectious can remain in the LTCF, and do not need to be in an AII room.

#### **Infection Control in the Home**

Patients who are suspected or confirmed for having TB disease are frequently sent home after starting treatment, even though they may still be infectious. Patients with TB disease can be sent home even if they do not have three negative sputum smears, if the following criteria are met:

- A follow-up plan has been made with the local TB program;
- The patient is on standard TB treatment and DOT has been arranged;
- No infants or children younger than 5 years of age or persons with immunocompromising conditions are present in the household;
- All household members, who are not immunocompromised, have been previously exposed to the person with TB; and
- The patient is willing to not travel outside his or her home until he or she has negative sputum smear results.

If all of the above criteria are met, patients with TB disease are allowed to go back home. Additionally, they are more likely to have already transmitted TB to members of their household before their TB was diagnosed and treatment was started. However, TB patients and members of their household should still take steps to prevent the spread of TB in their home. For example, patients with TB should be instructed to cover their mouth and nose with a tissue when coughing or sneezing. Infectious TB patients should sleep alone, not in a room with other household members. Furthermore, TB patients should be advised to not have visitors until they are noninfectious.

People with TB disease are most likely to transmit TB to members of their household before TB has been diagnosed and treatment has started.

Patients with TB should be instructed to cover their mouth and nose with a tissue when coughing or sneezing. Patients with infectious TB should not be allowed to return home where they may expose a person who is at high risk for progressing to TB disease if infected (for example, persons living with HIV, or infants and children younger than age 5).

Health care workers in home-based health care or outreach settings should be trained on detecting the signs and symptoms of TB disease. Training should include the role of the health care worker in educating patients about the importance of reporting signs or symptoms. Health care workers should also educate patients and other household members about the importance of taking medications as prescribed.

Health care workers should not perform cough-inducing or aerosol-generating procedures on patients with suspected or confirmed infectious TB disease inside a patient's home. Sputum collection should be performed outdoors, away from other persons, windows, or ventilation intakes.

Health care workers who visit TB patients at their homes should take these precautions to protect themselves from exposure to *M. tuberculosis*:

- Instruct patients to cover their mouth and nose with a tissue when coughing or sneezing;
- Wear a personal respirator when visiting the home of an infectious TB patient or when transporting an infectious TB patient in a vehicle;
- When it is necessary to collect a sputum specimen in the home, collect the specimen in a well-ventilated area, away from other household members; if possible, the specimen should be collected outdoors; and
- Participate in a TB testing and prevention program.

Health care workers who visit patients at home should take precautions to protect themselves from the spread of TB.

# Study Questions 5.16–5.18

5.16 What are the three different TB risk classifications that can be assigned to health care settings?

5.17 Depending on risk classification, how often should health care settings test their workers for TB?

5.18 What precautions should a health care worker take when visiting the home of a TB patient who may be infectious?

Answers to study questions are on pages 37–41

## දු? Case Study 5.3

You are sent to deliver DOT to a woman who started treatment last week for suspected pulmonary TB. Her sputum smear results are not back yet. You are asked to collect another sputum specimen while you are at the woman's home.

What precautions should you take?

Answers to case studies are on pages 42-43



#### **Additional Resources**

- CDC. Guidelines for Preventing the Transmission of *Mycobacterium tuberculosis* in Health-Care Settings, 2005. MMWR 2005; 54 (RR-17). <u>www.cdc.gov/mmwr/preview/</u> mmwrhtml/rr5417a1.htm?s\_cid=rr5417a1\_e
- CDC. Prevention and Control of Tuberculosis in Correctional and Detention Facilities: Recommendations from CDC, 2006. MMWR 2006; 55(RR-9). <u>www.cdc.gov/mmwr/preview/</u> mmwrhtml/rr5509a1.htm.
- 3. CDC. Prevention and Control of Tuberculosis in Facilities Providing Long-Term Care to the Elderly: Recommendations of the Advisory Committee for Elimination of Tuberculosis. The Americas, 1990. MMWR 1990; 39(RR-10). www.cdc.gov/mmwr/preview/mmwrhtml/00001711.htm.
- 4. Curry International Tuberculosis Center. Tuberculosis Infection Control: A Practical Manual for Preventing TB; 2011. www.currytbcenter.ucsf.edu/products/a-z\_list.cfm.
- 5. Curry International Tuberculosis Center. Shelters and TB: What Staff Need to Know, Second Edition; 2013. <u>www.currytbcenter.</u> ucsf.edu/products/a-z\_list.cfm.

### **?** Answers to Study Questions

#### 5.1 List seven factors that affect the infectiousness of a TB patient.

- Presence of a cough
- Cavity in the lung
- Positive acid-fast bacilli sputum smear result
- TB of the lungs, airway, or larynx
- Patient not covering mouth and nose when coughing
- Patient not receiving adequate treatment or having prolonged illness
- Patient undergoing cough-inducing procedures

#### 5.2 Why does the site of disease affect the infectiousness of a TB patient?

Usually, only people with pulmonary or laryngeal TB (TB of the larynx) are infectious. This is because these people may be coughing and expelling tubercle bacilli into the air. People with extrapulmonary TB only (with no laryngeal or pulmonary TB involvement) generally are not infectious.

#### 5.3 When can a TB patient be considered noninfectious? List all three criteria.

Patients can be considered noninfectious when they meet all of the following criteria:

- They have been receiving adequate TB treatment for 2 weeks or longer
- Their symptoms have improved (for example, coughing less and no longer have a fever)
- They have THREE consecutive negative sputum smears from sputum collected in 8 to 24 hour intervals (one being an early morning specimen)

### 5.4 Under what circumstances is TB most likely to be transmitted in health care facilities?

TB is most likely to be transmitted when health care workers and patients come in contact with persons who have unsuspected TB disease, who are not receiving adequate treatment, and who have not been isolated from others.

### **?** Answers to Study Questions, Continued

## 5.5 How can the health department help health care facilities in preventing the spread of TB?

The health department can help health care facilities with:

- Understanding the importance of infection control principles
- Reporting confirmed or suspected TB cases as quickly as possible
- Conducting contact investigations
- Ensuring there is a plan for TB patients to receive follow-up care after they are discharged
- Risk assessments, testing, surveillance, outbreak investigations, and other aspects of a TB infection-control program
- Planning and implementation of TB control activities

#### 5.6 What are the main goals of a TB infection-control program?

The main goals of a TB infection-control program are to detect TB disease early and to promptly isolate and treat people who have TB disease.

#### 5.7 What would make a health care worker suspect that a patient has TB disease?

Clinicians and other health care workers should suspect TB disease in any patient who has a persistent cough, bloody sputum, weight loss or loss of appetite, fever, or night sweats. They should be especially alert for TB in areas where TB is common. Also, health care workers who admit patients to a facility should be trained to ask appropriate questions to help detect patients who have signs or symptoms of TB.

### 5.8 What should be done when a health care worker suspects that a patient has TB disease?

The patient should be placed in an area away from other patients (preferably in a TB AII room) and promptly given a diagnostic evaluation. The patient should be given a surgical mask and instructed to keep it on. The patient should also be given tissues and asked to cover the nose and mouth when coughing or sneezing, even when in an area away from other patients. A patient diagnosed with TB should start appropriate treatment at once.

### 5.9 What are the three levels of controls that form the basis of a TB infection-control program?

An infection-control program should involve three types of controls:

- Administrative controls
- Environmental controls
- Respiratory-protection controls

### **?** Answers to Study Questions, Continued

### 5.10 List five administrative control measures that should be taken in health care settings to reduce the risk of exposure to persons who may have TB disease.

- Assign responsibility for TB infection control
- Conduct a TB risk assessment
- Develop and implement a written TB infection-control plan
- Ensure the availability of prompt laboratory processing, testing, and reporting of results
- Implement effective work practices for managing patients who may have TB disease
- Ensure proper cleaning, sterilization, or disinfection of potentially contaminated equipment
- Train and educate health care workers about TB
- Test and evaluate health care workers who are at risk for TB or may be exposed to TB
- Apply epidemiology-based prevention principles, including the use of settingrelated TB infection control data
- Use posters and signs to remind patients of proper cough etiquette and respiratory hygiene
- Coordinate efforts between the local health department and high-risk health care and congregate settings

### 5.11 Where should sputum induction, bronchoscopy, or other cough-inducing procedures be done?

These medical procedures should be done in special AII rooms or sputum induction booths to prevent any droplet nuclei expelled during the procedure from reaching other parts of the facility.

### 5.12 What is a TB airborne infection isolation (All) room? What are the important characteristics of an All room?

TB AII rooms are rooms in health care settings that have special characteristics to prevent the spread of droplet nuclei expelled by a TB patient. One characteristic is that they are at negative pressure relative to other parts of the facility. Another characteristic is that the air from the AII room is exhausted directly to the outdoors, or passed through a special filter that removes all of the droplet nuclei.

## **?** Answers to Study Questions, Continued

#### 5.13 How do ventilation systems help prevent the spread of TB?

Ventilation systems are necessary to maintain negative pressure and to exhaust the air properly. These systems can also be designed to minimize the spread of TB in other areas of the health care facility.

#### 5.14 Give four examples of settings where personal respirators should be used.

Personal respirators should be used in:

- TB AII rooms;
- Rooms where cough-inducing procedures are done;
- Ambulances or other vehicles transporting infectious TB patients; and
- Homes of infectious TB patients.

#### 5.15 What is the difference in use between a respirator and a surgical mask?

Respirators are designed to protect health care workers and other individuals from breathing in (inhaling) droplet nuclei present in the air. This can protect these individuals from becoming infected with *M. tuberculosis* when in contact with a person with infectious TB.

Surgical masks are designed to stop droplet nuclei from being spread (exhaled) into the air by the person wearing them. Persons with suspected or confirmed infectious TB may be given a surgical mask to wear to prevent them from expelling infectious droplet nuclei.

## 5.16 What are the three different TB risk classifications that can be assigned to health care settings?

- Low risk
- Medium risk
- Potential ongoing transmission

### Answers to Study Questions, Continued

### 5.17 Depending on their risk classification, how often should health care settings screen their workers for TB?

- Low Risk Settings
  - Conduct TB baseline test when health care worker is hired
  - No further testing needed unless exposure occurs
- Medium Risk Settings
  - Conduct TB baseline test when health care worker is hired
  - Repeat test annually
- Potential Ongoing Transmission
  - Conduct TB baseline test when health care worker is hired
  - Repeat test every 8 to 10 weeks until there is no longer evidence of *M. tuberculosis* transmission in the setting

### 5.18 What precautions should a health care worker take when visiting the home of a TB patient who may be infectious?

Health care workers who visit TB patients at home should take these precautions to protect themselves from the spread of TB:

- Instruct patients to cover their mouth and nose with a tissue when coughing or sneezing;
- Wear a personal respirator when visiting the home of an infectious TB patient or when transporting an infectious TB patient in a vehicle;
- When it is necessary to collect a sputum specimen in the home, collect the specimen in a well-ventilated area, away from other household members; if possible, the specimen should be collected outdoors; and
- Participate in a TB testing and prevention program.

### റ്റ് Case Study Answers

### 5.1 For each of the following situations, decide whether the patient should be considered infectious or noninfectious, and explain why.

Two weeks ago, Mr. Lopez had a sputum smear that was positive; since then no sputum specimens have been tested. Mr. Lopez started self-administered TB treatment 7 days ago. He still has a cough.

Mr. Lopez should be considered infectious. He does not meet the criteria for noninfectiousness because (1) he has been receiving treatment for only 7 days, not 2 weeks, (2) his symptoms haven't improved, and (3) he doesn't have three consecutive negative sputum smears. Mr. Lopez should be given his treatment by DOT to ensure he receives adequate treatment.

# Ms. Nguyen, a patient with pulmonary TB, has been receiving DOT treatment for 6 weeks and no longer has symptoms of TB. She has had three sputum smears. The first one was positive, but the last two were negative.

Ms. Nguyen meets the first two criteria for noninfectiousness: she has been receiving treatment for at least 2 weeks; and her symptoms have improved. However, she should be considered infectious until she has three consecutive negative sputum smears.

#### Mr. Martin started DOT treatment for pulmonary TB in April. His symptoms went away and his sputum smears were negative in May. However the outreach worker was unable to locate him on June 5th and has not been able to contact him since that time. Mr. Martin returned to the TB clinic on August 2nd and was still coughing.

Mr. Martin may have been noninfectious in May, but it appears that he may be infectious again. He is coughing and has not been receiving adequate treatment since June 4th. At this point, Mr. Martin should be considered infectious. He should be evaluated for infectiousness and nonadherence to treatment.

## പ്പാര് Case Study Answers, Continued

5.2 You are checking patients into the TB clinic. An elderly man comes to the desk and says he was told to come and get checked because one of his friends has TB. You notice that he looks sick and is coughing frequently. The waiting room is full of patients, and you know it will probably be more than an hour before the physician can see him.

#### What should you do?

You should suspect that this man has infectious TB. You should work with the clinical staff to ensure that he is evaluated for TB quickly. In the meantime, the man should be given a surgical mask, instructed to keep it on, and asked to cover his mouth and nose when coughing or sneezing. He should be placed in an area away from other patients right away.

# 5.3 You are sent to deliver DOT to a woman who started treatment last week for suspected pulmonary TB. Her sputum smear results are not back yet. You are asked to collect another sputum specimen while you are at the woman's home.

#### What precautions should you take?

First, you should instruct the patient to cover her mouth and nose when she coughs or sneezes. Second, because the patient may be infectious, you should wear a personal respirator when visiting her home. Third, you should collect the sputum specimen in a well-ventilated area (preferably outdoors), away from other household members. (Ideally, sputum specimens should be collected in a special AII room or sputum induction booth.) Fourth, because you visit TB patients at home as part of your job, you should participate in a TB testing and prevention program through your employer.

#### Notes


#### 

CS253781-E