# The National Children's Study of Environmental Effects on Child Health and Development

#### The National Children's Study Interagency Coordinating Committee

Members of the National Children's Study Interagency Coordinating Committee were Amy M. Branum, Infant and Child Health Studies Branch, National Center for Health Statistics, Centers for Disease Control and Prevention (CDC), Hyattsville, MD, USA; Gwen W. Collman, Chemical Exposures and Molecular Biology Branch, Division of Extramural Research and Training, National Institute of Environmental Health Sciences (NIEHS), Research Triangle Park, NC, USA; Adolfo Correa, National Center on Birth Defects and Developmental Disabilities, National Center for Environmental Health, CDC, Atlanta, GA, USA; Sarah A. Keim, National Children's Study (NCS) Program Office, National Institute of Child Health and Human Development (NICHD), Rockville, MD, USA; Woodie Kessel, Office of the Secretary, Department of Health and Human Services, Washington, DC, USA; Carole A. Kimmel, National Center for Environmental Assessment, Office of Research and Development, U.S. Environmental Protection Agency (U.S. EPA), Washington, DC, USA; Mark A. Klebanoff, Division of Epidemiology, Statistics, and Prevention Research, NICHD, Rockville, MD, USA; Matthew P. Longnecker, Epidemiology Branch, NIEHS, Research Triangle Park, NC, USA; Pauline Mendola, National Health and Environmental Effects Research Laboratory, Chapel Hill, NC, USA; Marc Rigas, National Exposure Research Laboratory, U.S. EPA, Las Vegas, NV, USA; Sherry G. Selevan, National Center for Environmental Assessment, Office of Research and Development, U.S. EPA, Las Vegas, NV, USA; Peter C. Scheidt, NCS Program Office, NICHD, Rockville, MD, USA; Kenneth Schoendorf, Infant and Child Health Studies Branch, National Center for Health Statistics, CDC, Hyattsville, MD, USA; Kenneth Schoendorf, Infant and Child Health Studies Branch, National Center for Health Statistics, CDC, Hyattsville, MD, USA; Kenneth Schoendorf, Infant and Child Health Studies Branch, National Center for Health

Increasing recognition that children may be more susceptible than adults to environmental exposures and that they experience potentially life-long consequences of such exposures has led to widespread support for a large new cohort study in the United States. In this article, we propose a framework for a new cohort study of children, with follow-up beginning before birth and continuing to age 21 years. We also describe the administrative structure that has been built to develop the proposal further. The structure includes a partnership between federal and nonfederal scientists and relies on a collaborative, interdisciplinary research effort of unprecedented scale in medical research. We discuss briefly how the proposed cohort could be used to examine, among many other things, the effect of chemical contaminants in breast milk on children's health and development. *Key words:* child, cohort studies, environment, human milk, pregnancy. *Environ Health Perspect* 111:642–646 (2003). doi:10.1289/ehp.5781 available via *http://dx.doi.org/*[Online 21 November 2002]

Interest in ambitious new research to improve children's health has been spurred by past successes in identifying adverse effects of environmental exposures on children, coupled with growing awareness of the mechanisms underlying children's susceptibility and the current exposures and risks they undergo. During certain periods of development, or "critical windows," exposure to a toxic agent can have much more severe consequences than would a similar exposure in adulthood (Selevan et al. 2000). In addition, infants have immature mechanisms for metabolism (Balisteri 2000) and excretion (Kleinman 1982) of toxicants. Newborns also have a higher surface area and respiratory minute ventilation per unit body weight; therefore, a given external exposure can result in larger intake of an agent compared with that of adults (Snodgrass 1992). Furthermore, children's behavior can result in a higher exposure and internal dose given the same environment as that of adults (Freeman et al. 2001). Recently, the effect of early-life events on subsequent chronic disease in adults-the "fetal origins hypothesis"-has gained acceptance (Lucas et al. 1999). Advances in analytical chemistry are making it increasingly clear that children are exposed to a host of environmental agents (CDC 2001). Furthermore, characterization of the human genome could lead to medical breakthroughs

given appropriate research (Collins and McKusick 2001). The increasing scientific momentum to study children's health is reflected by the recent inception of the Danish National Birth Cohort (Olsen et al. 2001) and the Norwegian Mother and Child Cohort Study (Magnus 2001), both projected to include more than 100,000 pregnant women and their children.

Previous major studies of the consequences of early-life exposures provide some insights into the importance and potential of such projects. For example, data from the Collaborative Perinatal Project (CPP; Nelson and Ellenberg 1976), a study involving a cohort of more than 50,000 pregnant women and their children that was conducted by the U.S. National Institutes of Health and scientists at 12 universities beginning in 1959 (Broman 1984), made a major contribution to stopping the frequent but unnecessary treatment of febrile seizures and to an improved understanding of the etiology of cerebral palsy (Nelson and Ellenberg 1986) and sudden infant death syndrome (Naeye et al. 1976). Furthermore, some of the earliest data on the risk to children from exposure to lead (de la Burde and Choate 1975) and fetal exposure to alcohol (Jones et al. 1974) came from the CPP. Although the overall contribution of the CPP (reviewed in CPP 2001) is difficult to evaluate and characterize, the CPP

and other such studies attest to the value of large cohort studies of children for addressing both specific and general health questions.

In this article, we describe a concept for a large new U.S. cohort study of children. Because the full study design and proposal are still under development, we present here those aspects for which there is already agreement, the anticipated scope and capabilities of the study, and a few specific potential core hypotheses. As a more detailed example of the many applications, we briefly discuss how the proposed study might support research on the potentially adverse effects of chemical contaminants in breast milk.

### Development and History of the National Children's Study

In 1997 the President's Task Force on Environmental Health Risks and Safety Risks to Children (President's Task Force 2000) was charged with developing strategies to reduce or eliminate adverse effects on children caused by environmental exposures. The task force recognized that to develop such strategies, a much clearer understanding of risk factors was essential. Consequently, the task force proposed a longitudinal cohort study of the effects of environmental exposure (broadly defined) on the health and development of children.

In January 2000, the Developmental Disorders Work Group of the task force

Received 17 May 2002; accepted 21 November 2002.

Address correspondence to P.C. Scheidt, National Children's Study Program Office, NICHD, 6100 Executive Blvd., MSC 7510, Rockville, MD 20892 USA. Telephone: (301) 496-6287. Fax: (301) 402-2084. E-mail: scheidtp@nih.gov

This article is based on a presentation at the workshop titled Chemical Contaminants in Breast Milk: Impacts on Children's Health held 5 October 2001 in New York, New York, USA.

We acknowledge J. Ellenberg for pointing out the impact of the Collaborative Perinatal Project on the treatment of febrile seizures in children.

convened an expert panel to provide advice regarding the proposal (President's Task Force 2000). The panel considered the experiences of a number of experts from past or ongoing major longitudinal studies and discussed the feasibility of embarking on such a large national study. Overviews were presented of the CPP (Broman 1984), the Child Health and Development Studies (van den Berg et al. 1988), the Danish National Birth Cohort study (Olsen et al. 2001), the Bogalusa Heart Study (Berenson 2001), the Avon Longitudinal Study of Pregnancy and Childhood (Golding et al. 2001), and the Nurses' Health Study (Colditz et al. 1997). Besides a strong endorsement of the proposed new study, the panel recommended that a) specific hypotheses should be developed and applied; b) families should be included along with index children; c) planning must address ethical issues of collection, storage, and distribution of information, including biologic specimens, genetic material, and environmental samples; d) collaboration among many federal agencies is essential; e) modern information technology and bioanalytic and environmental monitoring techniques should be incorporated; and f) new funds would have to be appropriated from Congress to carry out the study. The final message to the work group was to think boldly in planning for such a study.

Subsequently, the Children's Health Act of 2000 (§1004) authorized the National Institute of Child Health and Human Development (NICHD) "to conduct a national longitudinal study of environmental influences (including physical, chemical, biological, and psychosocial) on children's health and development." It instructed the director of the NICHD to

establish a consortium of representatives from appropriate Federal agencies (including the Centers for Disease Control and Prevention, the Environmental Protection Agency) to: 1) plan, develop, and implement a prospective cohort study from birth to adulthood to evaluate the effects of both chronic and intermittent exposures on child health and human development; and 2) investigate basic mechanisms of developmental disorders and environmental factors, both risk and protective, that influence health and developmental processes.

This mandate was passed with strong bipartisan support, but without supporting appropriations.

To lead the planning and implementation of the study, staff and funds have been allocated by the NICHD, the National Institute for Environmental Health Sciences (NIEHS), and the Centers for Disease Control and Prevention (CDC), all in the Department of Health and Human Services, and by the Office of Research and Development of the U.S. Environmental Protection Agency (U.S. EPA). Investigators from each of these four lead entities serve on an Interagency Coordinating Committee (ICC) that has further developed the conceptual framework for the study, as well as an administrative structure and process for planning the study. The ICC has named the project the National Children's Study (NCS).

## The Conceptual Framework for the NCS

In addition to the outline of the study given in the Children's Health Act (2000), the ICC has proposed that the study should evaluate low-level but relatively frequent exposures as opposed to rare or episodic events, that full advantage be taken of recent advances in genetics and measurement of gene expression, and that the study serve as a national resource that accommodates future investigations not yet conceived. Furthermore, specific high-risk populations, such as the economically disadvantaged, agricultural worker families, and others, will be included in special samples to provide sufficient power to examine selected effects in these subgroups.

As a first step in defining the scope and design of the study, priority outcomes for examination in the NCS will be selected. Criteria for selecting the priority outcomes will include the following: *a*) a frequency high enough that effects of exposures can be detected with reasonable statistical power, b) sufficient public health significance to merit the study (morbidity and disability, mortality, cost, or other concerns, e.g., rising incidence), and c) feasibility of reliable measurement. The preliminary list of priority topics includes undesirable outcomes of pregnancy, specifically birth defects and preterm birth; altered neurobehavioral development, developmental disabilities, and psychiatric outcomes; injury; asthma; and obesity and altered physical development.

For each priority topic, core hypotheses will be selected, and these will provide specificity in the scope and design of the study. Criteria for selecting core hypotheses include the following: a) the distribution of exposure should be such that effects, if any, can be detected with reasonable statistical power; b) the exposure can be reliably measured; c) a plausible theoretical rationale exists for the hypothesis(es); and d) a large, prospective study is necessary to test the hypothesis.

Examples of specific, potential core hypotheses for which additional data are clearly needed are as follows: *a*) Among women without diabetes before pregnancy, impaired glucose metabolism during pregnancy is proportional to risk of major congenital malformations of the heart, central nervous system, musculoskeletal system, and all birth defects combined (Aberg et al. 2001). *b*) Chronic lowlevel pesticide exposure early in life has adverse effects on neurodevelopment and cognition (Eskenazi et al. 1999). *c*) Infection during pregnancy that is not associated with fetal or neonatal meningitis or encephalitis can affect neurodevelopment and risk of psychiatric illness in offspring (Nelson and Willoughby 2002). *d*) Exposure to indoor and outdoor air pollution and bioaerosols (including allergens, endotoxin, and mold) is associated with increased risk of asthma (Martinez 2002). *e*) Impaired glucose metabolism during pregnancy increases the rate of insulin resistance in adolescent offspring (Fagot-Campagna et al. 2000; Seidman et al. 1998).

Although the NCS will be national in scope, various sampling strategies are under consideration. Ideally, results would be generally representative of the U.S. population or some large portion thereof, although statistical representation is unlikely. The use of geographically distributed study centers for recruitment, measurement, and follow-up is likely.

A total sample resulting in approximately 100,000 children, after accounting for attrition, has been proposed with follow-up to 21 years of age, although the final decision regarding study size will depend on the specific core hypotheses. Inclusion of other family members may be desirable, especially to facilitate studies of gene–environment interaction, fertility, and social environment.

For dichotomous outcomes, a study of the magnitude proposed for the NCS is best justified by hypotheses regarding conditions with a risk (by age 21) on the order of 2 per 1,000 (0.2%). Figure 1 shows the smallest detectable relative risk, according to exposure prevalence, with a power of 80% and a twosided  $\alpha$  of 0.05, given cohorts numbering 100,000 and 200,000 (CDC 2001b).

Cerebral palsy, type 1 diabetes, autism spectrum disorder, and schizophrenia all occur in about 0.2% of the population by age 21 years (Table 1). Hypospadias among males occurs with a frequency of about 0.4%, but in a population of males and females the effective frequency is about 0.2%. The risk of severe mental retardation is about 0.4%.

Neural tube defects (spina bifida, anencephaly) and acute lymphocytic leukemia (the most frequent childhood cancer) have risks closer to 0.05%, and only relative risks greater than 2 could be detected with reasonable power in a study of 100,000 (Figure 2). For these conditions, doubling the sample size would still not provide much statistical power unless the exposure was frequent. Of course, risk of any childhood cancer is greater, but the wisdom of grouping all cancers is debatable. Combining neural tube defects, however, is often done, but the risk would still be near 0.1%.

The question of how best to group outcomes arises also in the context of many other conditions potentially of interest (e.g., injuries). Although traumatic brain injury is a seemingly homogeneous entity, for etiologic research, grouping injuries that occurred among teenage drivers in automobile accidents along with those that occurred among toddlers not in cars makes little sense; thus, appropriately grouped outcomes may be more rare than they appear in Table 1.

Studies of outcomes such as asthma, attention deficit—hyperactivity disorder, and childhood obesity, which are relatively frequent, do not require huge samples in prospective studies. For these important conditions, however, the NCS could offer the opportunity to study risk factors within various (e.g., genetic or ethnic) subgroups, risk factors for different levels of disease severity, or health disparities.

A follow-up of the cohort beyond 21 years of age would allow sufficient power to study many frequent chronic diseases of adulthood, such as specific cancers, heart disease, type 2 diabetes, and stroke, if subject retention remains high. Before adulthood, however, environmental influences on preclinical markers of adult diseases could be examined.

In general, continuous outcomes such as cognitive ability require smaller samples for sufficient power (Bhandari et al. 2002), although if the exposure under study is very low, large samples could still be required to detect subtle effects.

Enrollment of parents planning pregnancy is appealing for several reasons but could pose daunting logistical challenges and yield a study population not representative of the general population. Women will be enrolled as early as possible in pregnancy, and fertility and exposures preconceptually or during critical windows very early in pregnancy may be examined either in later pregnancies among enrolled mothers or in a sample of couples recruited before pregnancy.

Final aspects of the design will depend on the core hypotheses, financial resources, utility for future investigations, and ethical considerations—including subject burden. Plans to date, however, anticipate collection of a wide range of environmental and biologic samples

from the parents, the children, and their environment, as well as assessment of pregnancy outcome, birth defects, neurodevelopment, cognition, and behavior; respiratory, immune, and endocrine function; and reproductive development, body size, cardiovascular risks, and experience with infectious diseases. In addition, the social environment, home environment, schools, and access to health services will be evaluated to determine, to the extent possible, the complete environment of the children. In some instances, measurement methods will need to be developed and tested. For example, inexpensive, field-ready methods to assess environmental chemicals and biologic markers of exposure in human blood and urine will require development and refinement. The most appropriate samples for present and future genomic assessments and analysis will need to be developed and tested. Approaches to community involvement will also need to be developed. For example, subject acceptance of collecting and retaining these data will need to be examined and pilot tested. Therefore, a series of focus groups, feasibility studies, and

pilot tests will be undertaken to derive the optimum assessment batteries at respective ages. Internet technology and other state-ofthe-art information technology will be used for data collection where appropriate and for data transfer among the data collection centers and the data management center (Marshall and Haley 2000).

### **Administrative Structure**

Figure 3 shows the present organizational chart for the NCS, for the planning phase. As noted above, a committee of scientists (the ICC) is responsible for the planning and implementation of the NCS. The ICC consists of appointed representatives from each of the lead federal organizations (NICHD, CDC, NIEHS, and U.S. EPA). As specified in the Children's Health Act of 2000, the Director of the NICHD is accountable for the study. A program office for the NCS has been established at NICHD.

A unique aspect of this structure is the input of both federal and nonfederal scientists for planning the study via the activities of the

Condition	Risk (%)	Reference
Spina bifida	0.04	Feuchtbaum et al. (1999)
Anencephaly	0.05	Feuchtbaum et al. (1999)
Acute lymphocytic leukemia	0.06	National Cancer Institute (2002)
Cerebral palsy	0.2	Kuban and Leviton (1994)
Musculoskeletal birth defects	0.2 <sup>a</sup>	Becerra et al. (1990), Hoffman and Kaplan (2002)
Type 1 diabetes	0.2 <sup>b</sup>	Onkamo et al. (1999)
Autism spectrum disorder (DSM IV)	0.3	Yeargin-Allsopp et al. (2003)
Central nervous system birth defects	0.3 <sup>a</sup>	Becerra et al. (1990), Hoffman and Kaplan (2002)
Schizophrenia	0.3	Bresnahan et al. (2000)
Hypospadias (males)	0.4	Paulozzi (1999), Choi et al. (2001)
Mental retardation (severe)	0.4	Roeleveld et al. (1997)
Congenital heart defects	0.6	Hoffman and Kaplan (2002)
Asthma	6 <sup><i>c</i></sup>	Mannino et al. (2002)
Traumatic brain injury	10 <sup><i>d</i></sup>	Guerrero et al. (2000)
Attention deficit-hyperactivity disorder	10	Rowland et al. (2002)

<sup>a</sup>Frequency based on the ratio of cases in relation to those of congenital heart defects, and data on the frequency of congenital heart defects. <sup>b</sup>To age 14 years; based on the average of three U.S. studies reported in Onkamo et al. (1999).
<sup>c</sup>Prevalence in past 12 months among children 5–14 years old. <sup>d</sup>To age 14 years.

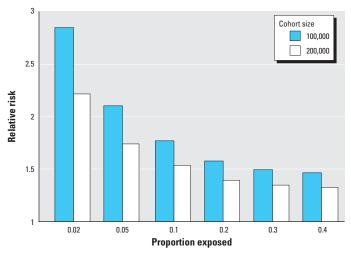
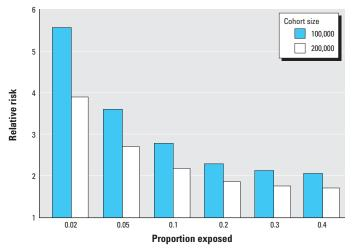


Figure 1. Power calculations with a disease prevalence of 0.2%: smallest detectable relative risk, according to exposure prevalence, for two cohort sizes.



**Figure 2.** Power calculations with a disease prevalence of 0.05%: smallest detectable relative risk, according to exposure prevalence, for two cohort sizes.

working groups, which are under the auspices of the NCS Advisory Committee (NCSAC). [The NCSAC was chartered under the Federal Advisory Committee Act 1982.] More than 20 working groups composed of both federal and nonfederal scientists and representatives of key nongovernmental organizations focus on specific scientific aspects of planning and conducting the study. Some working groups will attend to overarching and integrative themes, whereas others will focus on specific hypothesis-related subject matter areas (Appendix). Considerable interaction and communication among these working groups will be necessary. A list of the working group members can be viewed at the NCS web site (NCS 2002). These working groups include members from more than two dozen federal agencies, three dozen universities, and many professional and other organizations. At the time of this writing, more than 250 scientists were working group members. The findings of these working groups will be integrated and reviewed by the NCSAC, which will make recommendations to the ICC. The NCS program office will administer the necessary pilot studies and feasibility studies, draft the full protocol, and conduct detailed planning.

All agencies, organizations, scientists, and individuals interested in participating in the study or staying apprised of progress are included in the overall study assembly that meets periodically to receive updates on study planning and progress. The study assembly provides a forum to discuss issues related to the study.

#### Assessment of Potential Effects of Chemical Contaminants of Breast Milk

Facilitating studies of the potentially adverse effects of environmental contaminants is one goal among many for the NCS. In this section, as an example, we discuss use of the NCS to examine the health effects of chemical contaminants in breast milk. Among the more notable persistent organic pollutants in breast milk are the DDT (dichlorodiphenyltrichloroethane)

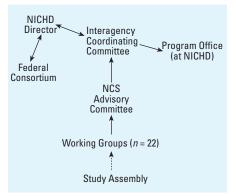


Figure 3. NCS organizational chart.

metabolite DDE (dichlorodiphenyldichloroethylene), polychlorinated biphenyls (PCBs), polybrominated diphenyl ethers (PBDEs), and tetrachlorodibenzo-p-dioxin (TCDD) (Hooper and McDonald 2000; Rogan 1996). Because breast milk is 3.7% fat by weight, lipophilic xenobiotics partition into it. Thus, breastfeeding results in a greater maternal-child transfer of persistent organic pollutants than occurs in utero. Whether early-life exposure to any of these persistent organic pollutants has adverse effects within the range of current background exposure is unclear (Table 2). The evidence regarding potential adverse effects cited in Table 2 refers mostly to studies in populations with slightly higher exposure levels than now found in the United States. For some pollutants that are present at extremely low levels but are also potent, assessing exposure in breast milk is advantageous because levels can be detected in smaller volumes than is possible using other types of specimens such as blood.

Although levels of most persistent organic pollutants in humans are decreasing (Schade and Heinzow 1998; Smith 1999), those of PBDEs are increasing (Hooper and McDonald 2000), and new data on current levels are needed. The possibility exists that there are other toxic pollutants in breast milk that have not yet been discovered.

In addition to persistent organic pollutants, breast milk contains the persistent toxic substances lead and mercury. The level at which no adverse effect occurs for either of these compounds is still a matter of controversy (Lanphear et al. 2000; NRC 2000), and additional studies of the contribution of breast milk exposure to adverse effects may be called for in the future. Furthermore, other exogenous chemicals such as alcohol, nicotine, and caffeine can be found in breast milk (Golding 1997), and the potential adverse effects of exposure to these compounds via this route is still under investigation. Comprehensive lists of breast milk contaminants can be found elsewhere (Golding 1997; Jensen 1983; Pohl and Tylenda 2000; Rogan 1996).

 Table 2. Selected pollutants and other toxic chemicals in breast milk, and corresponding potential adverse effects in offspring.

Agent	Potential adverse effect
DDE	Decreased stature (Karmaus et al. 2001, 2002)
PCBs	Altered thyroid economy (Osius et al. 1999), Adverse effect on neurodevelopment (Walkowiak et al. 2001)
PBDEs	Altered thyroid economy (Zhou et al. 2001)
TCDD	Hydronephrosis (Couture-Haws et al. 1991)
Mercury	Hypertension (Sorensen et al. 1999)
Alcohol	Adverse effects on motor development (Little et al. 1989)
Nicotine	Increased risk of sudden infant death syndrome (Klonoff-Cohen et al. 1995)

Although studies of chemical contaminants in breast milk in relation to a variety of health outcomes have been done previously (Vreugdenhil et al. 2002; Walkowiak et al. 2001), such studies have been hobbled by their modest sample size. The NCS would greatly enhance the ability to distinguish among effects of exposures that so often are found in concert in breast milk, such as PCBs and dioxins. Furthermore, the large sample size would facilitate evaluation of risk associated with the mixture of exposures that humans are subject to, an intractable problem in smaller studies. Thus, collection of breast milk samples in the NCS would render the study extremely useful for providing guidance of health care and public policy related to breast-feeding of infants.

Although breast milk may contain potentially toxic chemicals, the World Health Organization and the American Academy of Pediatrics have weighed the benefits of breastfeeding against any possible risks incurred and have consistently supported breast-feeding as the method of choice for infants (Brouwer et al. 1998; Committee on Environmental Health 1999). The data collected in the NCS should be helpful in supporting or modifying this recommendation.

#### Conclusion

Our nation is in the unique position of being able to give children's environmental health the priority it deserves. A long-range, largescale child cohort is needed to take full advantage of scientific and technologic advances and to enable greater prevention of humankind's current and future plights (National Science and Technology Council 1997). The effort to launch a large new cohort study of U.S. children has considerable momentum. To keep

**Appendix.** The working groups established for the NCS.

Asthma
Birth defects
Community outreach and communications
Development and behavior
Early origins of adult health
Ethics
Exposures to chemical agents
Fertility and early pregnancy
Gene-environment interaction
Health disparities and environmental justice
Health services
Information technology
Injury
Immunity, infection, and vaccines
Medicine and pharmaceuticals
Nutrition, growth, and pubertal development
Physical exposure
Pregnancy and the infant
Recruitment and retention
Repository
Social environment
Study design

this ambitious project moving forward, further development of a compelling rationale, of the protocol, and of additional pilot data is critical. Whether the proposed NCS will be funded will depend on developments over the next few years.

#### REFERENCES

- Aberg A, Westbom L, Kallen B. 2001. Congenital malformations among infants whose mothers had gestational diabetes or preexisting diabetes. Early Hum Dev 61:85–95.
- Balisteri WF. 2000. Development and function. In: Nelson Textbook of Pediatrics. 16th ed. (Behrman RE, Kliegman RM, Jenson HB, eds). Philadelphia:WB Saunders Company, 1194–1197.
- Becerra JE, Khoury MJ, Cordero JF, Erickson JD. 1990. Diabetes mellitus during pregnancy and the risks for specific birth defects: a population-based case-control study. Pediatrics 85:1–9.
- Berenson GS. 2001. Bogalusa Heart Study: a long-term community study of a rural biracial (black/white) population. Am J Med Sci 322:267–274.
- Bhandari M, Lochner H, Tornetta P III. 2002. Effect of continuous versus dichotomous outcome variables on study power when sample sizes of orthopaedic randomized trials are small. Arch Orthop Trauma Surg 122:96–98.
- Bresnahan MA, Brown AS, Schaefer CA, Begg MD, Wyatt RJ, Susser ES. 2000. Incidence and cumulative risk of treated schizophrenia in the prenatal determinants of schizophrenia study. Schizophr Bull 26:297–308.
- Broman S. 1984. The Collaborative Perinatal Project: an overview. In: Handbook of Longitudinal Research. Vol 1 (SA Mednick, M Harway, KM Finello, eds). New York:Praeger, 185–215.
- Brouwer A, Ahlborg UG, van Leeuwen FX, Feeley MM. 1998. Report of the WHO working group on the assessment of health risks for human infants from exposure to PCDDs, PCDFs and PCBs. Chemosphere 37:1627–1643.
- CDC. 2001a. Epi Info 2000. Version 1.1.2. Atlanta, GA:Centers for Disease Control and Prevention.
- 2001b. National Report on Exposure to Environmental Chemicals. Centers for Disease Control and Prevention. Available: http://www.cdc.gov/nceh/dls/report/ [accessed 14 May 2002].
- Children's Health Act of 2000. 2000. Public Law 106-310.
- Choi J, Cooper KL, Hensle TW, Fisch H. 2001. Incidence and surgical repair rates of hypospadias in New York State. Urology 57:151–153.
- Colditz GA, Manson JE, Hankinson SE. 1997. The Nurses' Health Study: 20-year contribution to the understanding of health among women. J Womens Health 6:49–62.
- Collaborative Perinatal Project. 2001. List of Publications. Available: http://dir.niehs.nih.gov/direb/cpp/pubs\_cpp4.htm [accessed 14 May 2002].
- Collins FS, McKusick VA. 2001. Implications of the Human Genome Project for medical science. JAMA 285:540–544.
- Committee on Environmental Health, American Academy of Pediatrics. 1999. Handbook of Pediatric Environmental Health. Elk Grove Village, IL:American Academy of Pediatrics, 155–162.
- Couture-Haws L, Harris MW, McDonald MM, Lockhart AC, Birnbaum LS. 1991. Hydronephrosis in mice exposed to TCDD-contaminated breast milk: identification of the peak period of sensitivity and assessment of potential recovery. Toxicol Appl Pharmacol 107:413–428.
- de la Burde B, Choate ML. 1975. Early asymptomatic lead exposure and development at school age. J Pediatr 87:638–642.
- Eskenazi B, Bradman A, Castorina R. 1999. Exposures of children to organophosphate pesticides and their potential adverse health effects. Environ Health Perspect 107(suppl 3):409–419.
- Fagot-Campagna A, Pettitt DJ, Engelgau MM, Burrows NR, Geiss LS, Valdez R, et al. 2000. Type 2 diabetes among North American children and adolescents: an epidemiologic review and a public health perspective. J Pediatr 136:664–672.

Federal Advisory Committee Act. 1982. Public Law 92-463.

Feuchtbaum LB, Currier RJ, Riggle S, Roberson M, Lorey FW,

Cunningham GC. 1999. Neural tube defect prevalence in California (1990–1994): eliciting patterns by type of defect and maternal race/ethnicity. Genet Test 3:265–272.

- Freeman NC, Sheldon L, Jimenez M, Melnyk L, Pellizzari E, Berry M. 2001. Contribution of children's activities to lead contamination of food. J Expos Anal Environ Epidemiol 11:407–413.
- Golding J. 1997. Unnatural constituents of breast milk—medication, lifestyle, pollutants, viruses. Early Hum Dev 49(suppl):S29–S43.
- Golding J, Pembrey M, Jones R. 2001. ALSPAC—the Avon Longitudinal Study of Parents and Children. I. Study methodology. Paediatr Perinat Epidemiol 15:74–87.
- Guerrero JL, Thurman DJ, Sniezek JE. 2000. Emergency department visits associated with traumatic brain injury: United States, 1995–1996. Brain Inj 14:181–186.
- Hoffman JI, Kaplan S. 2002. The incidence of congenital heart disease. J Am Coll Cardiol 39:1890–1900.
- Hooper K, McDonald TA. 2000. The PBDEs: an emerging environmental challenge and another reason for breast-milk monitoring programs. Environ Health Perspect 108:387–392.
- Jensen AA. 1983. Chemical contaminants in human milk. Residue Rev 89:1–128.
- Jones KL, Smith DW, Streissguth AP, Myrianthopoulos NC. 1974. Outcome in offspring of chronic alcoholic women. Lancet 1:1076–1078.
- Karmaus W, Asakevich S, Indurkhya A, Witten J, Kruse H. 2002. Childhood growth and exposure to dichlorodiphenyl dichloroethene and polychlorinated biphenyls. J Pediatr 140:33–39.
- Karmaus W, DeKoning EP, Kruse H, Witten J, Osius N. 2001. Early childhood determinants of organochlorine concentrations in school-aged children. Pediatr Res 50:331–336.
- Kleinman LI. 1982. The effect of lead on the maturing kidney. In: Banbury Report 11: Environmental Factors in Human Grown and Development (Hunt VR, Smith MK, Worth D, eds). Cold Spring Harbor, NY:Cold Spring Harbor Laboratory.
- Klonoff-Cohen HS, Edelstein SL, Lefkowitz ES, Srinivasan IP, Kaegi D, Chang JC, et al. 1995. The effect of passive smoking and tobacco exposure through breast milk on sudden infant death syndrome. JAMA 273:795–798.
- Kuban KC, Leviton A. 1994. Cerebral palsy. N Engl J Med 330:188–195.
- Lanphear BP, Dietrich K, Auinger P, Cox C. 2000. Cognitive deficits associated with blood lead concentrations < 10 microg/dL in US children and adolescents. Public Health Rep 115:521–529.
- Little RE, Anderson KW, Ervin CH, Worthington-Roberts B, Clarren SK. 1989. Maternal alcohol use during breastfeeding and infant mental and motor development at one year. N Engl J Med 321:425–430.
- Lucas A, Fewtrell MS, Cole TJ. 1999. Fetal origins of adult disease—the hypothesis revisited. Br Med J 319:245–249.
- Magnus P. 2001. The Norwegian Mother and Child Cohort Study. Available: http://www.folkehelsa.no/fag/morogbarn/ kortproteng.html [accessed 14 May 2002].

Mannino DM, Homa DM, Akinbami LJ, Moorman JE, Gwynn C, Redd SC. 2002. Surveillance for asthma—United States, 1980–1999. Morb Mortal Wkly Rep Surveill Summ 51:1–12.

Marshall WW, Haley RW. 2000. Use of a secure internet web site for collaborative medical research. JAMA 284:1843–1849.

- Martinez FD. 2002. Development of wheezing disorders and asthma in preschool children. Pediatrics 109(suppl 2):362–367.
- Naeye RL, Ladis B, Drage JS. 1976. Sudden infant death syndrome. A prospective study. Am J Dis Child 130:1207–1210.
- National Cancer Institute. 2002. Surveillance, Epidemiology, and End Results. Cancer Query System 2.0. Bethesda, MD:National Cancer Institute.
- National Science and Technology Council. 1997. Investing in Our Future. A National Research Initiative for America's Children for the 21st Century. Available: http://www.ostp.gov/ children/index.html [accessed 12 November 2002].
- NCS. 2002. Home page. National Children's Study. Available: http://nationalchildrensstudy.gov/ [accessed 14 May 2002].
- Nelson KB, Ellenberg JH. 1976. Predictors of epilepsy in children who have experienced febrile seizures. N Engl J Med 295:1029–1033.

——. 1986. Antecedents of cerebral palsy: multivariate analysis of risk. N Engl J Med 315:81–86.

Nelson KB, Willoughby RE. 2002. Overview: infection during

pregnancy and neurologic outcome in the child. Ment Retard Dev Disabil Res Rev 8:1–2.

- NRC Committee on the Toxicological Effects of Methylmercury. 2000. Toxicological Effects of Methylmercury. U.S. National Research Council. Washington, DC:National Academy Press.
- Olsen J, Melbye M, Olsen SF, Sorensen TI, Aaby P, Andersen AM, et al. 2001. The Danish National Birth Cohort—its background, structure and aim. Scand J Public Health 29:300–307.
- Onkamo P, Vaananen S, Karvonen M, Tuomilehto J. 1999. Worldwide increase in incidence of type I diabetes—the analysis of the data on published incidence trends. Diabetologia 42:1395–1403.
- Osius N, Karmaus W, Kruse H, Witten J. 1999. Exposure to polychlorinated biphenyls and levels of thyroid hormones in children. Environ Health Perspect 107:843–849.
- Paulozzi LJ. 1999. International trends in rates of hypospadias and cryptorchidism. Environ Health Perspect 107:297–302.
- Pohl HR, Tylenda C. 2000. Breast-feeding exposure of infants to selected pesticides: a public health viewpoint. Toxicol Ind Health 16:65–77.
- President's Task Force. 2000. A Safe and Healthy Environment for Children: A National Longitudinal Cohort Study of Environmental Impacts on Children and Families. Available: http://nationalchildrensstudy.gov/events/consult.cfm [accessed 14 May 2002].
- Roeleveld N, Zielhuis GA, Gabreels F. 1997. The prevalence of mental retardation: a critical review of recent literature. Dev Med Child Neurol 39:125–132.
- Rogan WJ. 1996. Pollutants in breast milk. Arch Pediatr Adolesc Med 150:981–990.
- Rowland AS, Umbach DM, Stallone L, Naftel AJ, Bohlig EM, Sandler DP. 2002. Prevalence of medication treatment for attention deficit-hyperactivity disorder among elementary school children in Johnston County, North Carolina. Am J Public Health 92:231–234.
- Schade G, Heinzow B. 1998. Organochlorine pesticides and polychlorinated biphenyls in human milk of mothers living in northern Germany: current extent of contamination, time trend from 1986 to 1997 and factors that influence the levels of contamination. Sci Total Environ 215:31–39.
- Seidman DS, Laor A, Stevenson DK, Sivan E, Gale R, Shemer J. 1998. Macrosomia does not predict overweight in late adolescence in infants of diabetic mothers. Acta Obstet Gynecol Scand 77:58–62.
- Selevan SG, Kimmel DA, Mendola P. 2000. Identifying critical windows of exposure for children's health. Environ Health Perspect 108(suppl 3):451–455.
- Smith D. 1999. Worldwide trends in DDT levels in human breast milk. Int J Epidemiol 28:179–188.
- Snodgrass WR. 1992. Physiological and biochemical differences between children and adults as determinants of toxic response to environmental pollutants. In: Similarities and Differences between Children and Adults: Implications for Risk Assessment (Guzelian PS, Henry CJ, Olin SS, eds). Washington, DC:ILSI Press, 35–42.
- Sorensen N, Murata K, Budtz-Jorgensen E, Weihe P, Grandjean P. 1999. Prenatal methylmercury exposure as a cardiovascular risk factor at seven years of age. Epidemiology 10:370–375.
- van den Berg BJ, Christianson RE, Oechsli FW. 1988. The California Child Health and Development Studies of the School of Public Health, University of California at Berkeley. Paediatr Perinat Epidemiol 2:265–282.
- Vreugdenhil HJ, Lanting Cl, Mulder PG, Boersma ER, Weisglas-Kuperus N. 2002. Effects of prenatal PCB and dioxin background exposure on cognitive and motor abilities in Dutch children at school age. J Pediatr 140:48–56.
- Walkowiak J, Wiener JA, Fastabend A, Heinzow B, Kramer U, Schmidt E, et al. 2001. Environmental exposure to polychlorinated biphenyls and quality of the home environment: effects on psychodevelopment in early childhood. Lancet 358:1602–1607.
- Yeargin-Allsopp M, Rice C, Karapurkar T, Doernberg N, Boyle C, Murphy C. 2003. The Prevalence of autism: metropolitan Atlanta, 1996. JAMA 289:49–55.
- Zhou T, Ross DG, DeVito MJ, Crofton KM. 2001. Effects of short-term *in vivo* exposure to polybrominated diphenyl ethers on thyroid hormones and hepatic enzyme activities in weanling rats. Toxicol Sci 61:76–82.