

COVID Data Tracker

Maps, charts, and data provided by CDC, updates Mondays and Fridays by 8 p.m. ET

COVID-19
Home
>

COVID-19 Update for the United States

Early Indicators

Test Positivity >

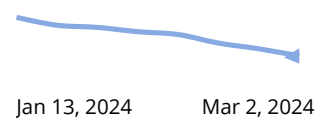
% Test Positivity

6.5%

(February 25 to March 2, 2024)

Trend in % Test Positivity

-1% in most recent week



Emergency Department Visits >

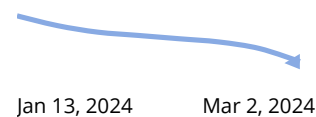
% Diagnosed as COVID-19

1.2%

(February 25 to March 2, 2024)

Trend in % Emergency Department Visits

-21.2% in most recent week



These early indicators represent a portion of national COVID-19 tests and emergency department visits. [Wastewater](#) information also provides early indicators of spread.

Severity Indicators

Hospitalizations >

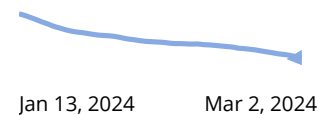
Hospital Admissions

15,141

(February 25 to March 2, 2024)

Trend in Hospital Admissions

-13.6% in most recent week



Total Hospitalizations

6,866,673

Deaths >

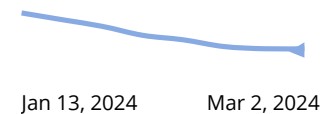
% of All Deaths in U.S. Due to COVID-19

2.2%

(February 25 to March 2, 2024)

Trend in % COVID-19 Deaths

No change in most recent week



Total Deaths

1,183,143

CDC | Test Positivity data through: March 2, 2024; Emergency Department Visit data through: March 2, 2024; Hospitalization data through: March 2, 2024; Death data through: March 2, 2024.
Posted: March 8, 2024 12:56 PM ET



**Find the
COVID-
19
hospital
admissio
n level in
your
county** >



**View
Trends** >
in
Hospitaliz
ations,
Deaths,
Emergen
cy
Departm
ent Visits,
and Test
Positivity



**View
Maps** >
of
Hospitaliz
ations,
Deaths,
Emergen
cy
Departm
ent Visits,
and Test
Positivity

COVID-19 Data Basics

Stay up to date on the most recent and detailed data for hospitalizations, deaths, emergency department visits, and vaccinations.

Hospitalizations

Deaths

Emergency Department Visits

Vaccination Distribution & Coverage

Vaccine Effectiveness

Variants, Wastewater, and More

Explore COVID-19 data focused on variants, wastewater surveillance, and post-COVID conditions.

Variants & Genomic Surveillance

Traveler-Based Genomic Surveillance

Wastewater Surveillance

Post-COVID Conditions

Additional COVID-19 Data Topics

Health Equity

Pregnancy

Pediatric

Seroprevalence



Other COVID-19 Data

Links to supplemental CDC and Federal COVID data



Communications Resources

Social media toolkits and graphics available to the public



COVID-19 Home

All COVID-19 topics including prevention, travel, work, and school

Recent Updates to COVID Data Tracker

Updated on February 23, 2024

- The [Demographics over Time](#) page was updated to show trends of COVID-19 deaths categorized by both race and ethnicity and age group.

Cite COVID Data Tracker

Centers for Disease Control and Prevention. COVID Data Tracker. Atlanta, GA: U.S. Department of Health and Human Services, CDC; 2024, March 09. <https://covid.cdc.gov/covid-data-tracker>

[COVID-19 Home >](#)

All COVID-19 topics including prevention, travel, work, and school

HAVE QUESTIONS?



Visit CDC-INFO



Call 800-232-4636



Email CDC-INFO



Open 24/7

CDC INFORMATION

[About CDC](#)

[Jobs](#)

[Funding](#)

[Policies](#)

[File Viewers & Players](#)

[Privacy](#)

[FOIA](#)

[No Fear Act](#)

[OIG](#)

[Nondiscrimination](#)

[Accessibility](#)

CONNECT WITH CDC



[U.S. Department of Health & Human Services](#)

[USA.gov](#)

[CDC Website Exit Disclaimer](#)

