## State Injury Profile for Arkansas

## **The CDC State Injury Profiles**

Gathering and sharing reliable data about the broad range of public health problems is among the many ways the Centers for Disease Control and Prevention protect the safety and health of Americans.

Policy makers and health care workers need access to the best, most current data available so they can make informed decisions about where to allocate limited resources to prevent diseases and injuries. Yet, many people find statistics difficult to understand and interpret. This State Injury Profile offers an easier way to look at statistics. Through maps and graphs, the Profile clearly shows how this state compares with others in the nation and what injury problems are most pressing.

CDC's National Center for Injury Prevention and Control gathers data about a broad range of intentional and unintentional injuries or what many people call 'violence' and 'accidents.' Injuries affect everyone. Injury is the leading cause of death for all Americans ages one to 34, and injury remains one of the leading causes of death, no matter how long someone may live.

Maps and graphs in this State Injury Profile show this state's death rates from in falls, poisoning, drowning, suffocation, fires and burns, suicide, homicide, traumatic brain injury and injuries related to firearms. The graphics show how this state compares with others and with mortality rates in the United States as a whole. You will also find a table showing the Ten Leading Causes of Death for the United States and for this state. **New this year** is a county-by-county map showing locations with higher death rates for each type of injury.

In addition to injury data, you'll also find a list of all CDC-funded injury prevention and research programs in this state for 2001.

#### DEPARTMENT OF HEALTH AND HUMAN SERVICES

Centers for Disease Control and Prevention National Center for Injury Prevention and Control

#### To learn more

After you page through the State Injury Profile, if you want to know more, CDC has made it easy for you to find additional information about any injury and public health. Simply visit **www.cdc.gov/ncipc**. Or call the CDC National Center for Injury Prevention and Control, Office of Planning, Evaluation and Legislation at 1-770-488-4936.

These other resources offered or funded by the CDC may also interest you:

#### General information about injury in America

Customized data reports, www.cdc.gov/ncipc/wisqars

Consumer facts and tip sheets, **www.cdc.gov/ncipc/safeusa** or call the SafeUSA hotline toll free at 1-800-252-7751.

#### **Intentional Injury**

National Resource Center on Domestic Violence, 1-800-537-2238

National Sexual Violence Resource Center, **www.nsvrc.org**, or call 1-877-739-3895

National Violence Against Women Prevention Research Center, www.violenceagainstwomen.org, or call 1-843-792-2945

National Youth Violence Prevention Resource Center, **www.safeyouth.org**, or call 1-866-SAFEYOUTH (723-3968)

Violence Against Women Electronic Network (VAWnet), www.vawnet.org, or call 1-800-537-2238

#### **Unintentional Injury**

National Program for Playground Safety, **www.uni.edu/playground**, or call 1-800-554-PLAY (7529)

National Resource Center on Aging and Injury, **www.olderadultinjury.org**, or call 1-619-594-0986

# State Injury Profile for Arkansas 1989-1998

SAFER·HEALTHIER·PEOPLE™

## United States 10 Leading Causes of Deaths by Age Group: 1996-1998

	Age Groups										
Rank	<1	1-4	5-9	10-14	15-24	25-34	35-44	45-54	55-64	65+	Total
1	Congenital Anomalies 18,771	Unintentional Injuries 6,087	Unintentional Injuries 4,666	Unintentional Injuries 5,392	Unintentional Injuries 40,525	Unintentional Injuries 37,468	Malignant Neoplasms 51,170	Malignant Neoplasms 135,803	Malignant Neoplasms 260,166	Heart Disease 1,824,785	Heart Disease 2,185,194
2	Short Gestation 11,928	Congenital Anomalies 1,791	Malignant Neoplasms 1,557	Malignant Neoplasms 1,514	Homicide 18,200	Suicide 16,898	Unintentional Injuries 43,925	Heart Disease 105,367	Heart Disease 198,361	Malignant Neoplasms 1,150,087	Malignant Neoplasms 1,620,642
3	SIDS 8,863	Malignant Neoplasms 1,227	Congenital Anomalies 662	Suicide 918	Suicide 12,679	Homicide 15,068	Heart Disease 40,037	Unintentional Injuries 31,208	Bronchitis Emphysema Asthma 30,317	Cerebro- vascular 419,998	Cerebro- vascular 478,181
4	Respiratory Distress Synd. 3,958	Homicide 1,194	Homicide 523	Homicide 908	Malignant Neoplasms 4,976	HIV 14,953	HIV 26,456	Cerebro- vascular 17,196	Cerebro- vascular 29,005	Bronchitis Emphysema Asthma 283,777	Bronchitis Emphysema Asthma 327,640
5	Maternal Complications 3,836	Heart Disease 643	Heart Disease 413	Congenital Anomalies 613	Heart Disease 3,124	Malignant Neoplasms 13,837	Suicide 20,308	Liver Disease 16,797	Diabetes 25,504	Pneumonia & Influenza 235,529	Unintentional Injuries 288,427
6	Placenta Cord Membranes 2,870	Pneumonia & Influenza 494	Pneumonia & Influenza 218	Heart Disease 560	Congenital Anomalies 1,252	Heart Disease 9,843	Homicide 11,138	Suicide 14,916	Unintentional Injuries 21,316	Diabetes 142,639	Pneumonia & Influenza 262,047
7	Perinatal Infections 2,348	Septicemia 245	HIV 194	Bronchitis Emphysema Asthma 287	HIV 883	Cerebro- vascular 2,068	Liver Disease 10,518	Diabetes 12,979	Liver Disease 15,844	Unintentional Injuries 95,191	Diabetes 189,154
8	Unintentional Injuries 2,323	HIV 233	Bronchitis Emphysema Asthma 159	Pneumonia & Influenza 180	Bronchitis Emphysema Asthma 677	Diabetes 1,903	Cerebro- vascular 8,159	HIV 12,892	Pneumonia & Influenza 11,228	Alzheimer's Disease 65,647	Suicide 92,013
9	Pneumonia & Influenza 1,358	Perinatal Period 210	Benign Neoplasms 134	Cerebro- vascular 140	Pneumonia & Influenza 638	Pneumonia & Influenza 1,633	Diabetes 5,622	Bronchitis Emphysema Asthma 8,467	Suicide 8,834	Nephritis 65,296	Nephritis 75,817
10	Intrauterine Hypoxia 1,341	Benign Neoplasms 188	Cerebro- vascular 102	HIV 139	Cerebro- vascular 533	Liver Disease 1,592	Pneumonia & Influenza 4,255	Pneumonia & Influenza 6,493	Septicemia 5,704	Septicemia 54,428	Liver Disease 75,414

#### United States Total Number of Injury Deaths

Cause	<b>Deaths</b>	Percent
Unintentional Injury	288,427	65.6%
Intentional	<u>151,102</u>	34.4%
Total (1996-1998)	439,529	100.0%

Average Number of Injury Deaths per Year In the United States = 146,510

## Arkansas 10 Leading Causes of Deaths by Age Group: 1996-1998

	Age Groups										
Rank	<1	1-4	5-9	10-14	15-24	25-34	35-44	45-54	55-64	65+	Total
1	Congenital Anomalies 220	Unintentional Injuries 87	Unintentional Injuries 80	Unintentional Injuries 87	Unintentional Injuries 636	Unintentional Injuries 521	Malignant Neoplasms 541	Malignant Neoplasms 1,502	Malignant Neoplasms 3,089	Heart Disease 20,820	Heart Disease 25,248
2	Short Gestation 88	Congenital Anomalies 15	Malignant Neoplasms 10	Homicide 16	Homicide 197	Suicide 196	Unintentional Injuries 514	Heart Disease 1,288	Heart Disease 2,492	Malignant Neoplasms 12,648	Malignant Neoplasms 17,986
3	SIDS 68	Malignant Neoplasms 12	Homicide 8	Suicide 15	Suicide 165	Homicide 166	Heart Disease 471	Unintentional Injuries 362	Cerebro- vascular 461	Cerebro- vascular 6,269	Cerebro- vascular 7,111
4	Respiratory Distress Synd. 60	Homicide 12	Congenital Anomalies 6	Malignant Neoplasms 10	Malignant Neoplasms 63	Malignant Neoplasms 108	Suicide 228	Cerebro- vascular 231	Bronchitis Emphysema Asthma 412	Bronchitis Emphysema Asthma 3,033	Unintentional Injuries 3,894
5	Unintentional Injuries 42	Heart Disease 8	Heart Disease 6	Congenital Anomalies 8	Heart Disease 35	Heart Disease 105	Homicide 168	Suicide 156	Unintentional Injuries 332	Pneumonia & Influenza 2,778	Bronchitis Emphysema Asthma 3,615
6	Perinatal Infections 31	Bronchitis 4	Benign Neoplasms 4	Bronchitis Emphysema Asthma 4	Congenital Anomalies 13	HIV 75	HIV 116	Diabetes 146	Diabetes 249	Diabetes 1,352	Pneumonia & Influenza 3,099
7	Maternal Complications 27	Pneumonia & Influenza 4	Pneumonia & Influenza 3	Heart Disease 4	HIV 10	Cerebro- vascular 36	Cerebro- vascular 102	Liver Disease 119	Liver Disease 132	Unintentional Injuries 1,229	Diabetes 1,864
8	Bronchitis 22	Septicemia 4	4 Tied	Meningitis 3	Pneumonia & Influenza 9	Diabetes 29	Diabetes 79	Bronchitis Emphysema Asthma 112	Pneumonia & Influenza 132	Nephritis 1,018	Nephritis 1,169
9	Pneumonia & Influenza 22	Anemias 3	4 Tied	3 Tied	Anemias 6	Pneumonia & Influenza 20	Liver Disease 62	Homicide 102	Suicide 98	Septicemia 929	Septicemia 1,116
10	Placenta Cord Membranes 21	4 Tied	4 Tied	3 Tied	4 Tied	2 Tied	Pneumonia & Influenza 49	Pneumonia & Influenza 81	Nephritis 82	Alzheimer's Disease 658	Suicide 1,023

Arkansas Total Number of Injury Deaths						
Cause	Deaths	Percent				
Unintentional Injury	3,894	68.5%				
Intentional Injury	1,794	<u>31.5%</u>				
Total (1996-1998)	5,688	100.0%				

Average Number of Injury Deaths per Year In Arkansas = 1,896

## 1996-1998 Leading Causes of Death

## **Unintentional Injury**

	United States Unintentional Injury	,	
Cause	Deaths	Percent	<u>Ca</u> M
MV Traffic	127,053	44.1%	
Fall	35,745	12.4%	Fa
Poisoning	30,474	10.6%	Fi
Suffocation	13,325	4.6%	Su
Drowning	12,416	4.3%	Di
Fire/Burn	10,809	3.7%	O
Other Causes	<u>_58,605</u>	20.3%	
	288,427	100.0%	

	Unintentional Injury	
Cause	<b>Deaths</b>	Percent
MV Traffic	1,985	51.0%
Fall	367	9.4%
Fire/Burn	211	5.4%
Suffocation	210	5.4%
Drowning	176	4.5%
Other Causes	945	24.3%
	3,894	100.0%

Arkansas Only

## **Intentional Injury**

	United States Suicide	
Cause Firearm Suffocation Poisoning Other Causes	Deaths 53,156 16,469 15,280 7,108 92,013	Percent 57.8% 17.9% 16.6% <u>7.7%</u> <b>100.0%</b>

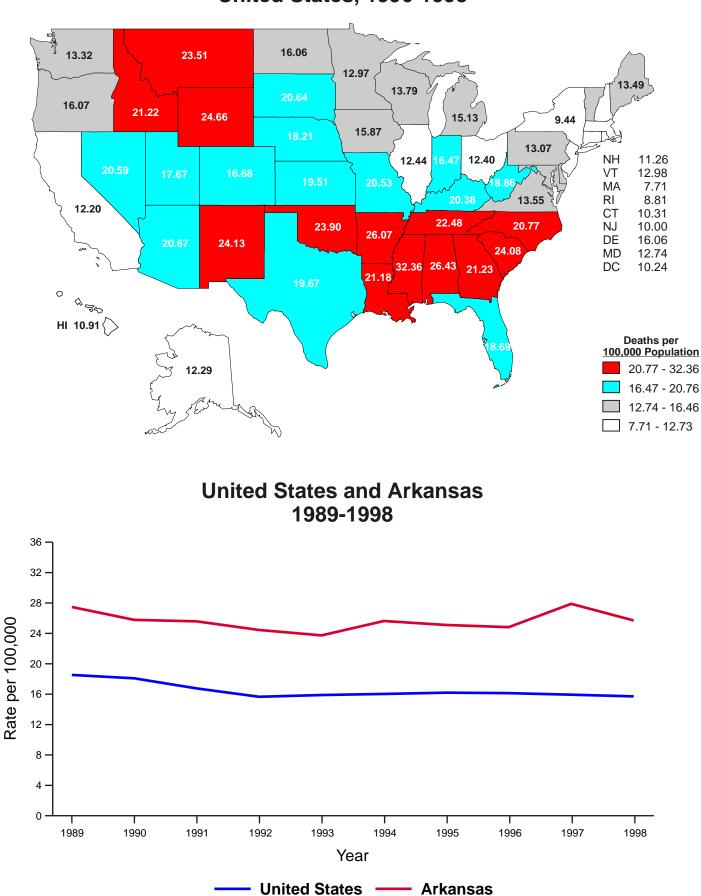
	Arkansas Only Suicide	
Cause_	Deaths	Percent
Firearm	729	71.3%
Suffocation	133	13.0%
Poisoning	103	10.1%
Other Causes	58	5.7%
	1,023	100.1%

#### United States Homicide and Legal Intervention

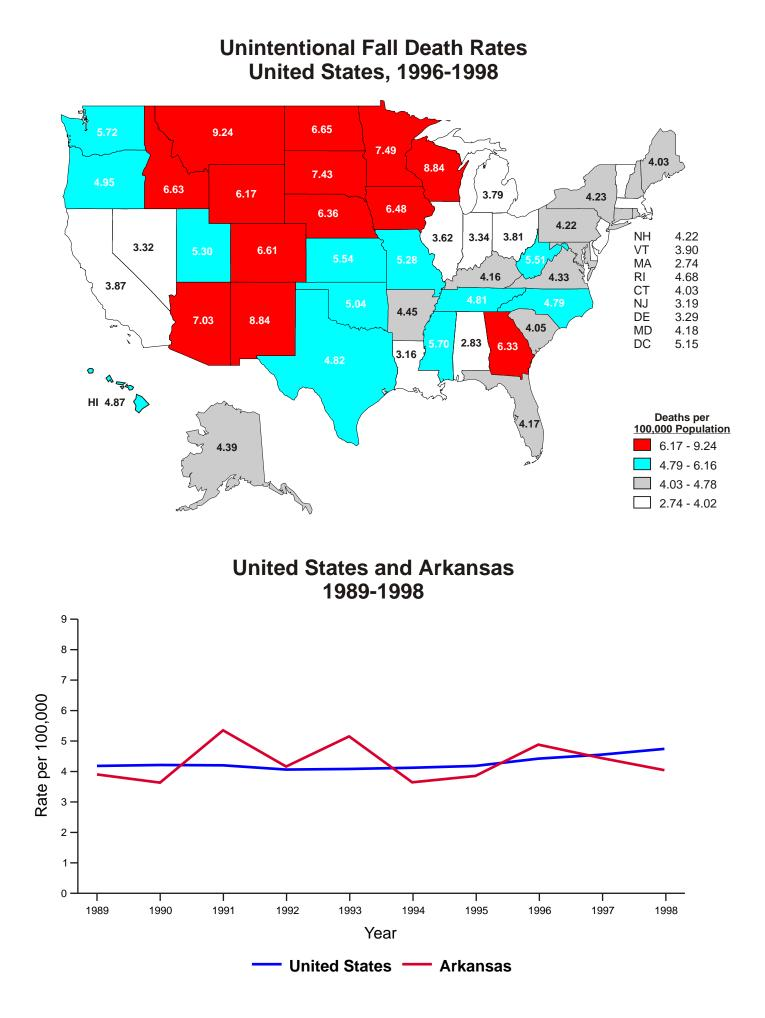
<u>Cause</u> Firearm Cut/Pierce Suffocation Other Causes	<u>Deaths</u> 39,951 6,955 2,147 <u>10,036</u> 59,089	Percent 67.6% 11.8% 3.6% <u>17.0%</u>
	59,089	100.0%

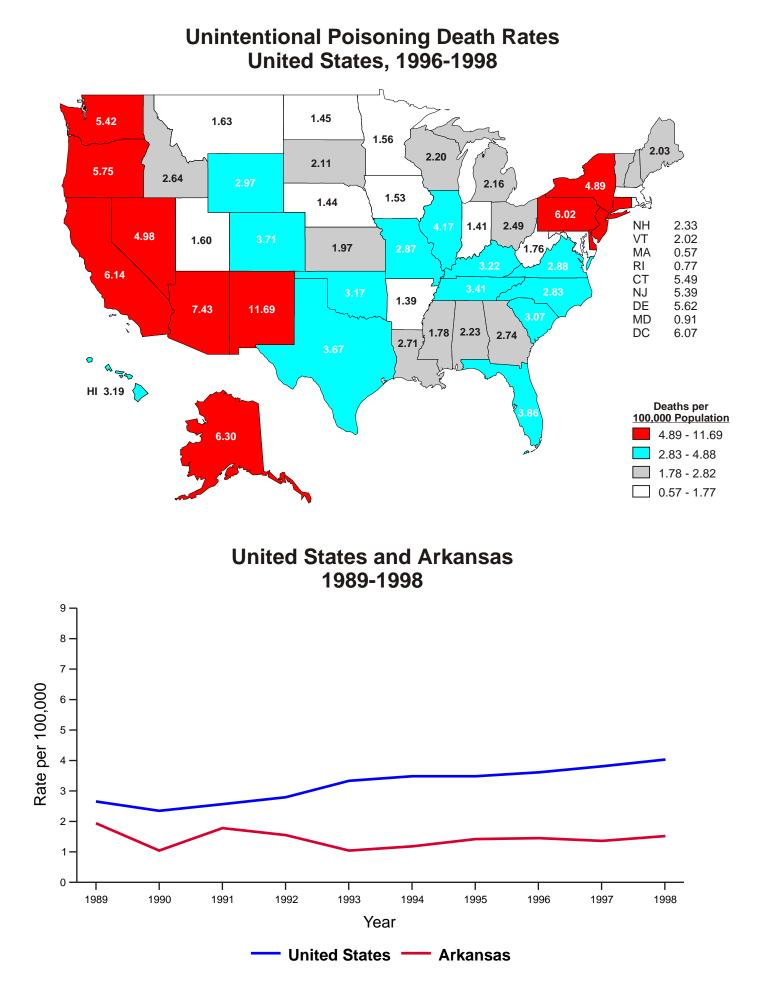
#### Arkansas Only Homicide and Legal Intervention

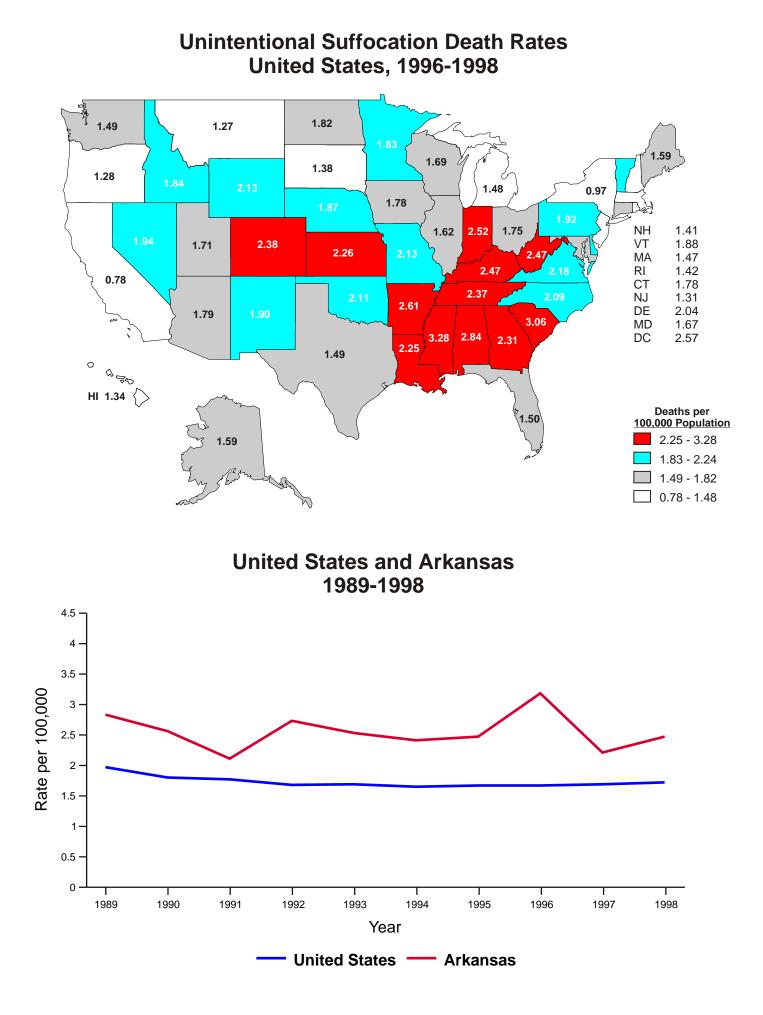
Cause	<b>Deaths</b>	Percent
Firearm	525	68.1%
Cut/Pierce	88	11.4%
Suffocation	17	2.2%
Other Causes	<u>141</u>	18.3%
	771	100.0%

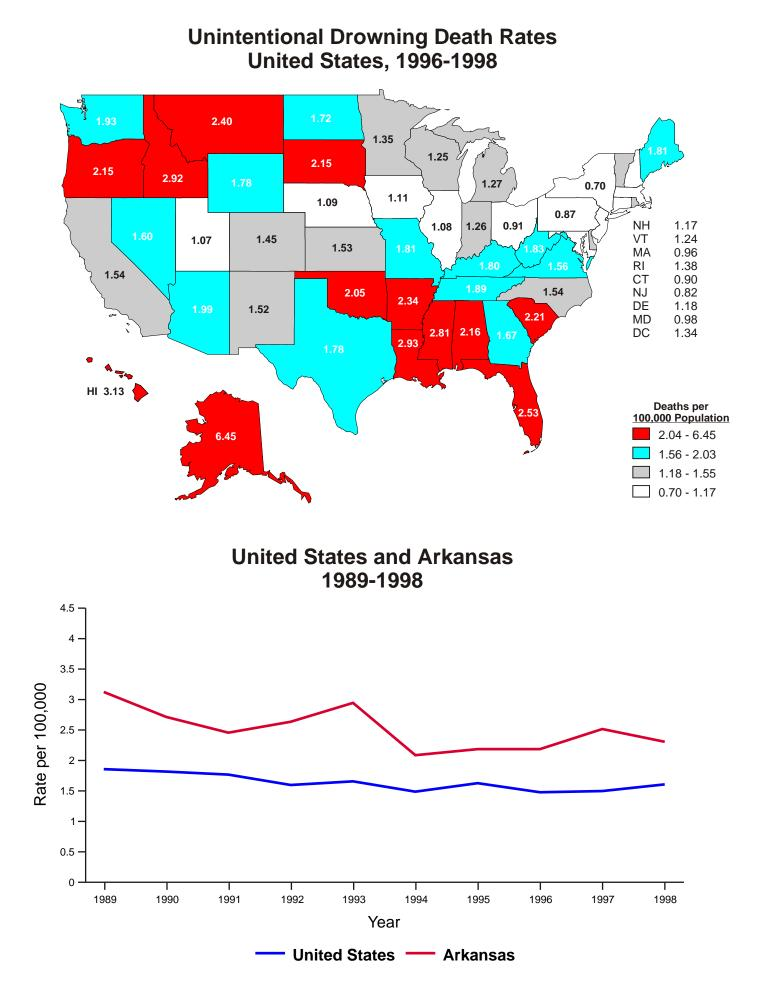


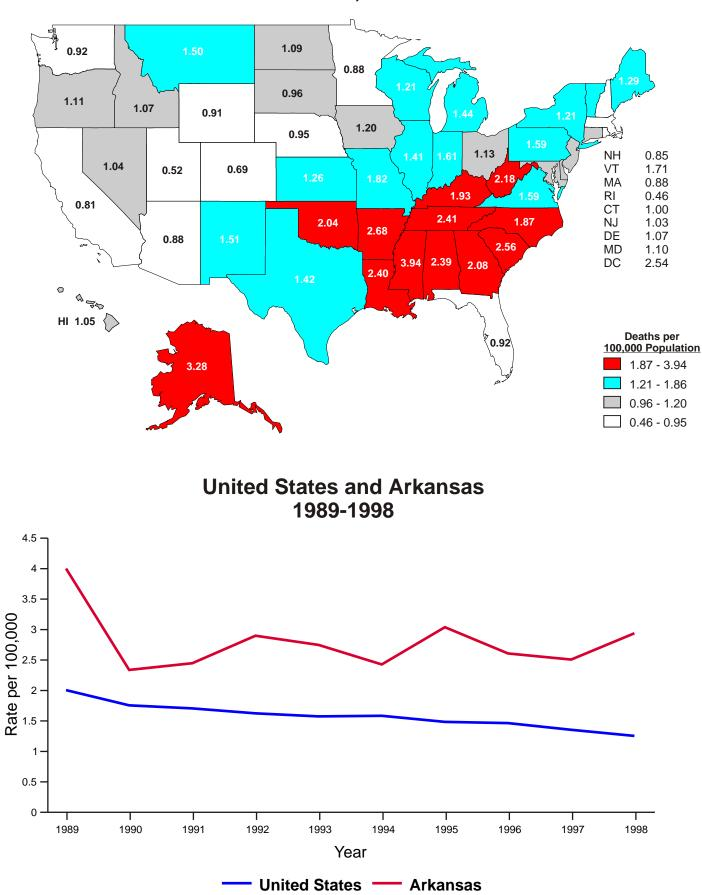
## Unintentional Motor Vehicle, Traffic-Related Death Rates United States, 1996-1998



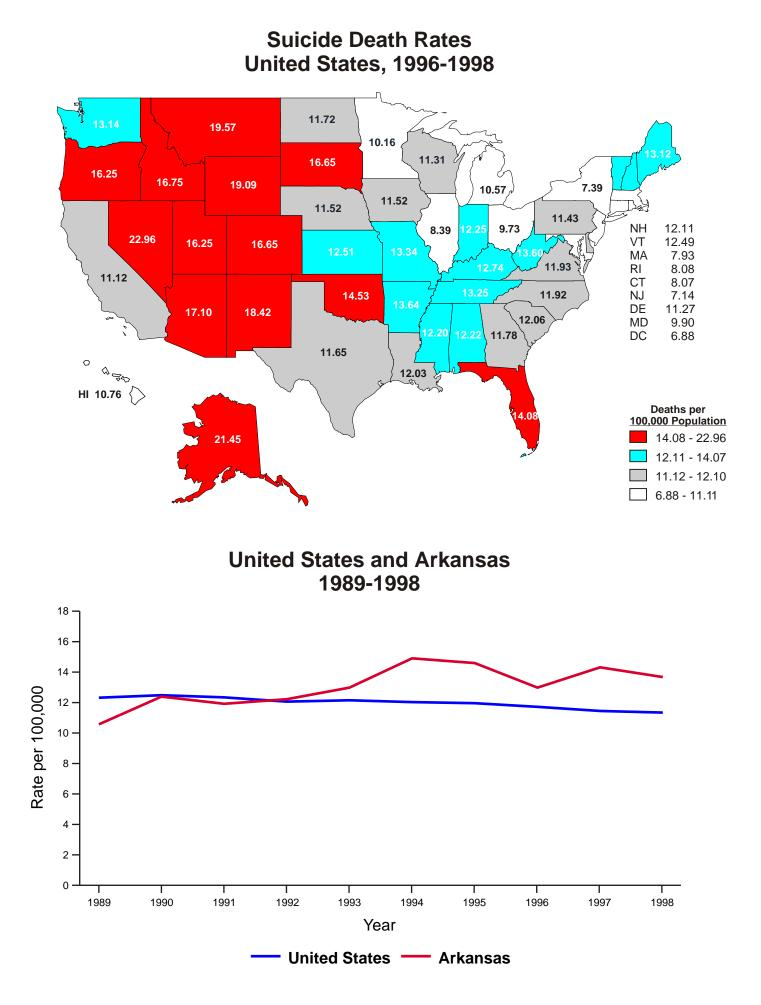


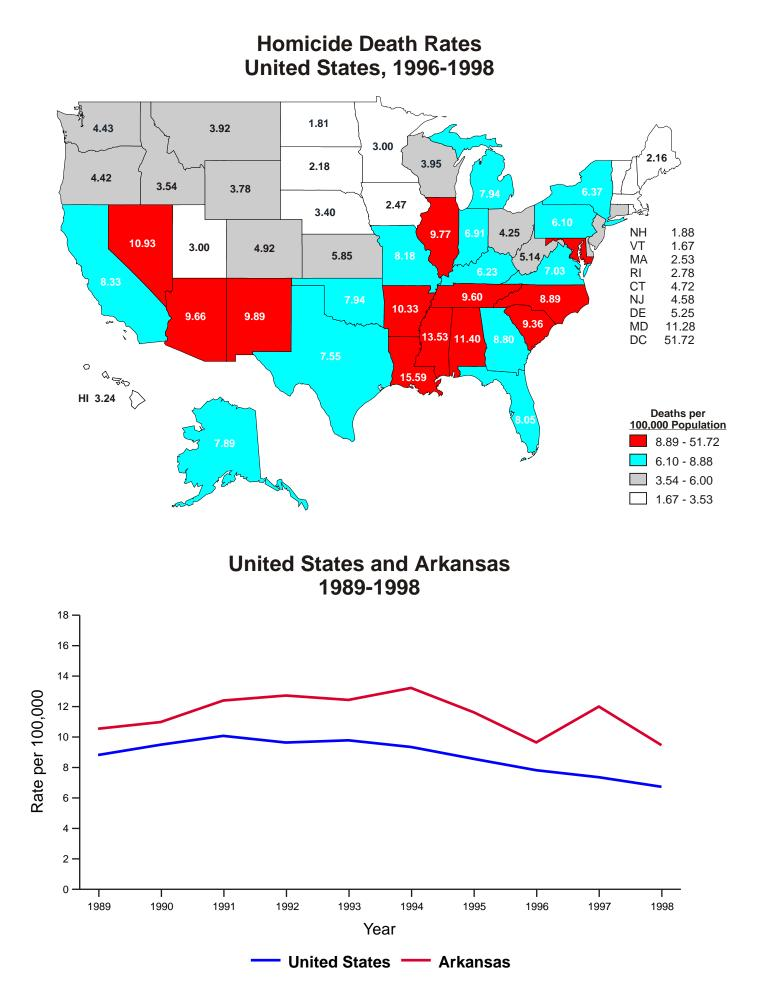


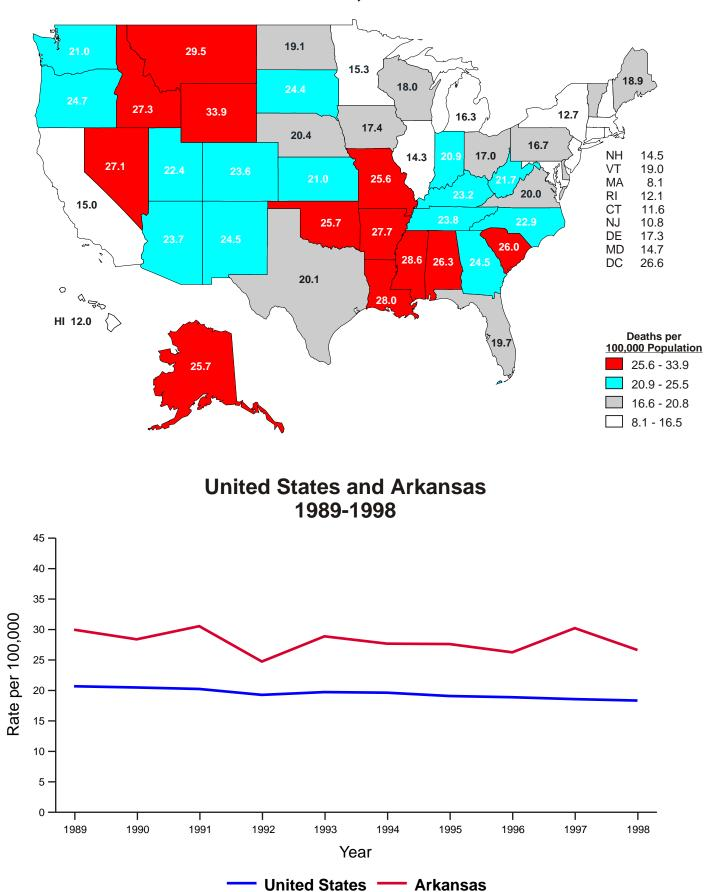




### Unintentional Fire and Burn-Related Death Rates United States, 1996-1998

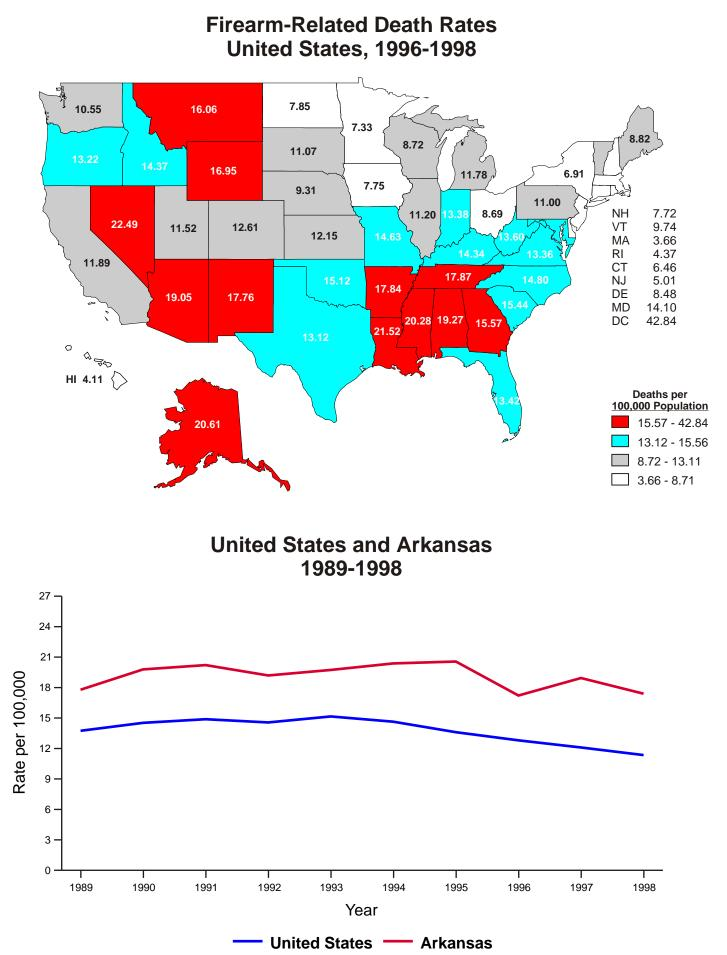






Traumatic Brain Injury-Related Death Rates\* United States, 1996-1998

\* Includes unintentional and intentional deaths from motor vehicles, firearms, falls, and other causes (of determined and undetermined intent).

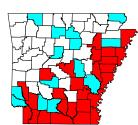


\* Includes deaths from firearm suicide, firearm homicide, unintentional firearm-related deaths, and firearm-related deaths of undetermined intent.

## Arkansas 1989-1998



Motor Vehicle 632 Deaths/Year U.S. 16.4 AR 25.6 Excess Deaths/Year 225



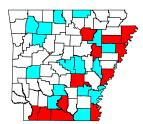
Homicides 278 Deaths/Year U.S. 8.7 AR 11.5 Excess Deaths/Year 68



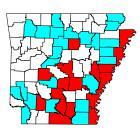
Falls112 Deaths/YearU.S.4.3AR4.3Excess Deaths/Year 1



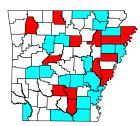
Suicides 318 Deaths/Year U.S. 12.0 AR 13.1 Excess Deaths/Year 27



Fires/Burns 73 Deaths/Year U.S. 1.6 AR 2.9 Excess Deaths/Year 31



Firearms 467 Deaths/Year U.S. 13.7 AR 19.2 Excess Deaths/Year 133



Drownings 62 Deaths/Year U.S. 1.7 AR 2.5 Excess Deaths/Year 21

**Poisonings** 

U.S. AR

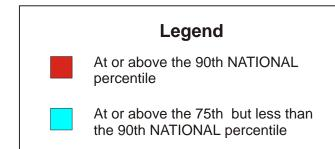
33 Deaths/Year

3.2

1.4



Traumatic Brain Injury 580 Deaths/Year U.S. 18.5 AR 23.5 Excess Deaths/Year 123



## CDC-Funded Injury Control Projects

SAFER·HEALTHIER·PEOPLE™

## CDC-Funded Injury Control Projects in ARKANSAS

CDC's National Center for Injury Prevention and Control (NCIPC) funds four programs in Arkansas to build the state's ability to keep its citizens safe.

#### **Core Injury Programs**

#### State-Based Core Injury Program Development

Arkansas is one of 23 states receiving CDC funding to establish a point of coordination for injury control efforts, assess injury data and surveillance resources within the state, and develop a state injury control plan. A core injury development program is a cooperative effort to develop or strengthen the capacity of state public health agencies to prevent and control injuries. These programs possess some combination of these features and tools:

- 1) injury prevention coordinator;
- 2) up-to-date profile of injuries within the state from existing data sources;
- 3) advisory structure to facilitate collaboration with public and private sector groups;
- 4) relationships with organizations, agencies, and individuals interested or experienced in injury prevention or control; and
- 5) a current plan for injury prevention and control based on the state's priorities.

(Arkansas Department of Health)

#### Acute Care and Rehabilitation

#### Traumatic Brain Injury Surveillance Program

This program characterizes the risk factors, incidence, external causes, severity, and short-term outcomes of traumatic brain injury (TBI) through population-based surveillance. These data will be used to develop prevention programs to address both the specific causes of TBI and populations at greatest risk. (*Arkansas Department of Health*)

#### **Unintentional Injury**

#### Program to Prevent Fire- and Fall-Related Injuries in Older Adults

El Dorado in Union County, Mena in Polk County, and Mountain Home in Baxter County will implement the "Remembering When" curriculum, a program to reduce fire- and fall-related injuries and deaths among older adults, in both group and individual settings. Each community has a significant population of adults ages 65 and older living independently. Community Based Case Management of the Arkansas Department of Health In-Home/Personal Care Services and various community volunteers will conduct home safety and behavioral assessments. (*Arkansas Department of Health*)

#### **Intentional Injury**

#### Rape Prevention and Education

A nationwide grant program providing resources to states for rape prevention and education programs conducted by rape crisis centers, State sexual assault coalitions, and other public and private nonprofit entities for:

- 1) educational seminars;
- 2) operation of hotlines;
- 3) training programs for professionals;
- 4) preparation of informational material;
- 5) education and training programs for students and campus personnel designed to reduce the incidence of sexual assault at colleges and universities;
- 6) education and training to increase awareness about drugs to facilitate rapes or sexual assaults; and
- 7) other efforts to increase awareness about, or to help prevent, sexual assault, including efforts to increase awareness in underserved communities and awareness among individuals with disabilities.

(Arkansas Department of Health)

Notes

Notes