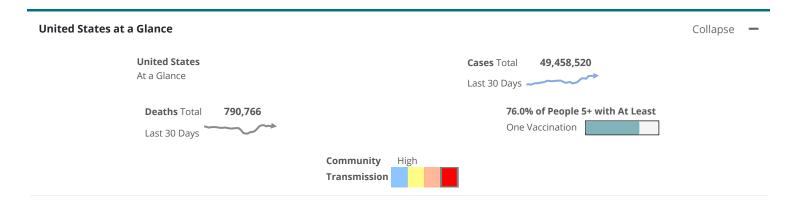


## **COVID Data Tracker**



Data Tracker Home

COVID Data Tracker Weekly Review

Your Community +

Health Equity Data

Pediatric Data

Vaccination Delivery and Coverage

Vaccine Effectiveness and Breakthrough Surveillance

**Pregnancy Data** 

Cases, Deaths, and Testing +

Demographic Trends +

Health Care Settings +

+

Variants and Genomic Surveillance

# Data on COVID-19 during Pregnancy: Severity Maternal Illness

Monitoring the impact of COVID-19 during pregnancy can protect pregnant women and their babies; provided by CDC

View Footnotes and Download Data

<u>Looking for data on birth and infant outcomes among pregr</u> <u>with COVID-19?</u>

<u>Visit CDC's Birth and Infant Outcomes data page for information on delivery type, preterm test results.</u>

Pregnant Women¹ with COVID-19, United States, Januar December 6, 2021

TOTAL CASES<sup>1</sup> 150,036

**TOTAL DEAT** 

248

Cases of COVID-19 among Pregnant Women by Week of Data were collected from 150,036 women and date of diagnosis\*\* was available for 150,000 to 1

### Antibody Seroprevalence

#### People at Increased Risk

Underlying Medical Conditions

## Pregnant People: COVID-19 Illness and Outcomes

**Correctional Facilities** 

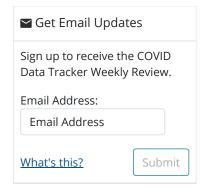
Multisystem Inflammatory Syndrome in Children (MIS-C)

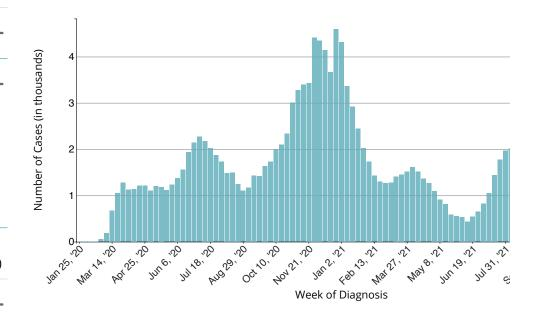
Prevention Measures and Social Impact

Additional COVID-related Data

Communications Resources

#### COVID-19 Home



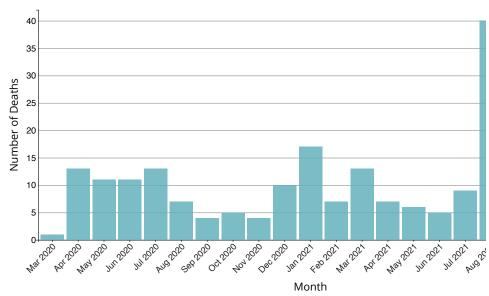


\*Jurisdictions may take 2-4 weeks to confirm a case of SARS-CoV-2 in a pregnant woman an

\*\*Date of diagnosis is derived from the earliest date of either 1) when the case report was  $\iota$  a jurisdictional health department or 2) the earliest available date related to the illness or  $s_l$ 

More information on this dataset: <u>COVID-19 Case Surveillance Public Use Data</u>

## Deaths\* among Pregnant Women with COVID-19 by I



<sup>\*</sup>Deaths reported by jurisdictional health departments reflect the most up-to-date informat based on preliminary reporting using the case report. Date of death is used for reporting, a date of diagnosis is used. Delays may exist in reporting of deaths from initial confirmation c infection.

<sup>\*\*</sup> In July 2021, the Delta variant of SARS-CoV-2 became the predominant variant in the Uni

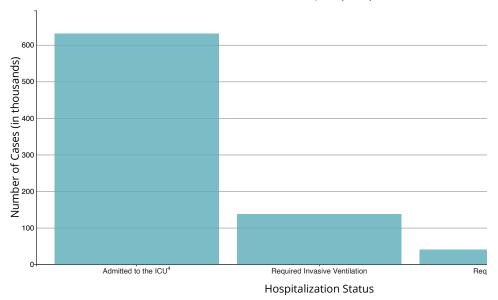
## Pregnant Women with COVID-19 Who Were Hospitalized, January 22, 2020 - December 6, 2021

Data were collected from 150,036 women, but hospitalization data were only available for

HOSPITALIZED CASES<sup>3</sup>
25,402

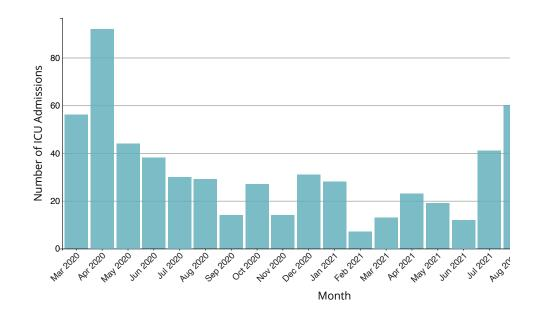
## Pregnant Women with COVID-19 Admitted to the ICU, WI Invasive Ventilation, or Who Required ECMO, United State 2020 - December 6, 2021

Data were collected from 150,036 women, but ICU admission data were only available twomen, invasive ventilation data were only available for 12,567 (8.4%) women, and ECN available for 12,985 (8.7%).



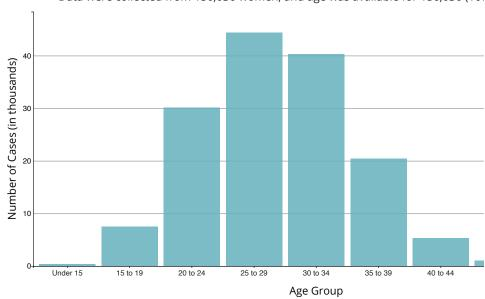
## Intensive Care Unit (ICU) Admissions among Pregnant W COVID-19 by Month

Data were collected from 150,036 women, but ICU admission data were only available twomen.



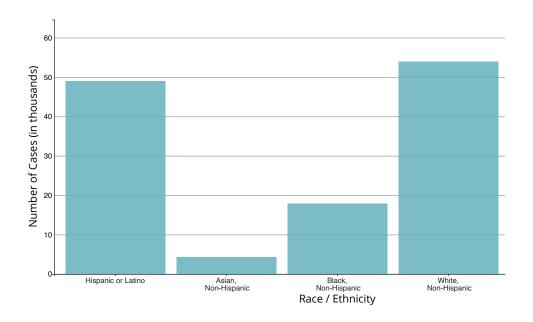
Pregnant Women with COVID-19 by Age, United States, Jar - December 6, 2021

Data were collected from 150,036 women, and age was available for 150,036 (100



## Pregnant Women with COVID-19 by Race/Ethnicity, Uni January 22, 2020 - December 6, 2021

Data were collected from 150,036 women, but race/ethnicity was only available for 131,3



### **Data Downloads and Footnotes**

Expand each accordion to view data table and download data

### Data Table for COVID-19 during Pregnancy

CDC | Data as of: Thursday, December 9, 2021 12:35 PM ET. Posted: Thursday, December 9, 2021 8:41 PM ET

Category	Value	
Total Cases	150036	
Total Deaths	248	
Total Cases with Known Age	150036	
Total Cases with Unknown Age	0	
Percent Cases with Known Age	100	
Cases under 15 years	371	
Cases 15 to 19 years	7497	
Cases 20 to 24 years	30083	
Cases 25 to 29 years	44369	
Cases 30 to 34 years	40252	
Cases 35 to 39 years	20419	
Cases 40 to 44 years	5312	
Cases 45 to 49 years	1006	
Cases 50 to 54 years	727	
Total Cases with Known Race/Ethnicity	131398	
Percent Cases with Known Race/Ethnicity	87.6	
Total Cases Hispanic or Latino	48968	
Total Cases Asian, Non-Hispanic	4232	
Total Cases Black, Non-Hispanic	17821	
Total Cases White, Non-Hispanic	53845	

 $<sup>^1\</sup>mbox{Cases}$  with age <9 years and >54 years are excluded. Cases with unknown age are included.

<sup>&</sup>lt;sup>2</sup>Other race includes non-Hispanic American Indian or Alaska Native or non-Hispanic Native Hawaiian or Other Pacific Islander.

<sup>&</sup>lt;sup>3</sup> Data were not available to distinguish hospitalization for COVID-19-related indications, such as worsening respiratory status, fro pregnancy-related indications, such as delivery.

<sup>&</sup>lt;sup>4</sup>Abbreviation: ICU, intensive care unit; ECMO, extracorporeal membrane oxygenation, an advanced life support technique used f threatening heart and/or lung problems.

Category	Value	
Total Cases Multiple, Non-Hispanic	6532	
Total Hospitalized Cases	25402	
Total Cases Known Hospitalization Status	123368	
Percent with Known Hospitalization Status	82.2	
Total Cases with Known ICU Status	17185	
Percent with Known ICU Status	11.5	
Total Cases with Known Ventilation Status	12567	
Percent with Known Ventilation Status	8.4	
Total Cases with Known ECMO Status	12985	
Percent with Known ECMO Status	8.7	
Total ICU Cases	631	
Total Ventilation Cases	138	
Total ECMO Cases	40	
Percent Cases with Known Diagnosis Date	100	
Total Cases with Known Diagnosis Date	150036	

## Data Table for Cases of COVID-19 Among Pregnant Women by Week of Diagnosis

CDC | Data as of: Thursday, December 9, 2021 12:35 PM ET. Posted: Thursday, December 9, 2021 8:41 PM ET

Week of COVID-19 Diagnosis	Number of Cases
020-01-26	3
2020-02-09	4
2020-02-16	1
2020-02-23	3
2020-03-01	50
2020-03-08	179
2020-03-15	675
2020-03-22	1052
2020-03-29	1270
2020-04-05	1123
2020-04-12	1138
2020-04-19	1206
2020-04-26	1208
2020-05-03	1104
2020-05-10	1199
2020-05-17	1182
2020-05-24	1113
2020-05-31	1228
2020-06-07	1374
2020-06-14	1551
2020-06-21	1933
2020-06-28	2140
2020-07-05	2270
2020-07-12	2175
2020-07-19	2025
2020-07-26	1865
2020-08-02	1728
2020-08-09	1483
2020-08-16	1496
2020-08-23	1246

2020-08-30       1101         2020-09-06       1170         2020-09-13       1428         2020-09-20       1411         2020-09-27       1634         2020-10-04       1729         2020-10-11       1993         2020-10-18       2095         2020-10-25       2331         2020-11-01       3003         2020-11-08       3271         2020-11-15       3392         2020-11-22       3429         2020-11-29       4413         2020-12-06       4346         2020-12-13       4140	
2020-09-13       1428         2020-09-20       1411         2020-09-27       1634         2020-10-04       1729         2020-10-11       1993         2020-10-18       2095         2020-10-25       2331         2020-11-01       3003         2020-11-08       3271         2020-11-15       3392         2020-11-22       3429         2020-11-29       4413         2020-12-06       4346	
2020-09-20       1411         2020-09-27       1634         2020-10-04       1729         2020-10-11       1993         2020-10-18       2095         2020-10-25       2331         2020-11-01       3003         2020-11-08       3271         2020-11-15       3392         2020-11-22       3429         2020-11-29       4413         2020-12-06       4346	
2020-09-27       1634         2020-10-04       1729         2020-10-11       1993         2020-10-18       2095         2020-10-25       2331         2020-11-01       3003         2020-11-08       3271         2020-11-15       3392         2020-11-22       3429         2020-11-29       4413         2020-12-06       4346	
2020-10-04       1729         2020-10-11       1993         2020-10-18       2095         2020-10-25       2331         2020-11-01       3003         2020-11-08       3271         2020-11-15       3392         2020-11-22       3429         2020-11-29       4413         2020-12-06       4346	
2020-10-04       1729         2020-10-11       1993         2020-10-18       2095         2020-10-25       2331         2020-11-01       3003         2020-11-08       3271         2020-11-15       3392         2020-11-22       3429         2020-11-29       4413         2020-12-06       4346	
2020-10-18       2095         2020-10-25       2331         2020-11-01       3003         2020-11-08       3271         2020-11-15       3392         2020-11-22       3429         2020-11-29       4413         2020-12-06       4346	
2020-10-18       2095         2020-10-25       2331         2020-11-01       3003         2020-11-08       3271         2020-11-15       3392         2020-11-22       3429         2020-11-29       4413         2020-12-06       4346	
2020-10-25     2331       2020-11-01     3003       2020-11-08     3271       2020-11-15     3392       2020-11-22     3429       2020-11-29     4413       2020-12-06     4346	
2020-11-01       3003         2020-11-08       3271         2020-11-15       3392         2020-11-22       3429         2020-11-29       4413         2020-12-06       4346	
2020-11-08       3271         2020-11-15       3392         2020-11-22       3429         2020-11-29       4413         2020-12-06       4346	
2020-11-15     3392       2020-11-22     3429       2020-11-29     4413       2020-12-06     4346	
2020-11-22     3429       2020-11-29     4413       2020-12-06     4346	
2020-11-29     4413       2020-12-06     4346	
2020-12-06 4346	
2020-12-13 4140	
2000 42 20	
2020-12-20 3669	
2020-12-27 4594	
2021-01-03 4317	
2021-01-10 3364	
2021-01-17 2919	
2021-01-24 2441	
2021-01-31 2016	
2021-02-07 1734	
2021-02-14 1425	
2021-02-21 1301	
2021-02-28 1259	
2021-03-07 1275	
2021-03-14 1409	
2021-03-21 1451	
2021-03-28 1510	
2021-04-04 1610	
2021-04-11 1518	
2021-04-18 1362	
2021-04-25 1263	
2021-05-02 1094	
2021-05-09 909	
2021-05-16 807	
2021-05-23 585	
2021-05-30 547	
2021-06-06 530	
2021-06-13 436	
2021-06-20 542	
2021-06-20 342	
2021-06-27 645	
2021-07-04 826 2021-07-11 1051	
2021-07-18 1440	
2021-07-25 1768	
2021-08-01 1962	
2021-08-08 2015	
2021-08-15 1913	

Week of COVID-19 Diagnosis	Number of Cases
2021-08-22	1860
2021-08-29	1655
2021-09-05	1605
2021-09-12	1526
2021-09-19	1419
2021-09-26	1282
2021-10-03	1095
2021-10-10	943
2021-10-17	944
2021-10-24	950
2021-10-31	947
2021-11-07	803
2021-11-14	802
2021-11-21	540
2021-11-28	224
2021-12-05	3

Data Table for Deaths and ICU Admissions Among Pregnant Women with COVID-19 by Moi

CDC | Data as of: Thursday, December 9, 2021 12:35 PM ET. Posted: Thursday, December 9, 2021 8:41 PM ET

		Number of Deaths	Nun	
Year	Month		Adm	
2020	March	1	56	
2020	April	13	92	
2020	May	11	44	
2020	June	11	38	
2020	July	13	30	
2020	August	7	29	
2020	September	4	14	
2020	October	5	27	
2020	November	4	14	
2020	December	10	31	
2021	January	17	28	
2021	February	7	7	
2021	March	13	13	
2021	April	7	23	
2021	May	6	19	
2021	June	5	12	
2021	July	9	41	
2021	August	40	60	
2021	September	34	29	
2021	October	21	14	
2021	November	8	9	

#### **Footnotes**

This webpage is updated weekly. The cases reported include only confirmed cases with laboratory evidence of

About the Data:

All data on this page come from the <u>Human Infection with 2019 Novel Coronavirus Case Report Form</u>. There ar affiliated jurisdictions reporting cases of COVID-19 to CDC. This includes 50 states, District of Columbia, Guam, Northern Mariana Islands, Puerto Rico, and the U.S Virgin Islands. Only about a third of case report forms inclu pregnancy status. Therefore, these numbers likely do not include all pregnant women with COVID-19 in the U.S interpreted with caution. The completeness of the pregnancy variable continues to improve each week. Increas of cases of COVID-19 among pregnant women are largely due to the updating of pregnancy status among alreanumbers reported on other websites may differ from what is posted on CDC's website because CDC's overall cavalidated through a confirmation process with each jurisdiction. Differences between reporting jurisdictions an occur due to the timing of reporting and website updates. The process used for finding and confirming cases remay differ. Case counts may fluctuate from week to week due to data quality and cleaning processes.

Since October 2020, CDC has excluded reports of cases of COVID-19 among pregnant women who are younger than age 54 in the weekly reporting. Based on review of data quality, cases reported as pregnant with ages you than 54 are less likely to be true pregnancies, and more likely to be data errors. Cases with unknown age are st

For more information on how CDC collects COVID-19 surveillance data, see FAQ: COVID-19 Data and Surveillance

For information on the multiple efforts CDC is supporting to understand the impact of COVID-19 on pregnant v <a href="Investigating the Impact of COVID-19 during Pregnancy.2">Investigating the Impact of COVID-19 during Pregnancy.2</a>

For surveillance data on birth and infant outcomes from the Surveillance for Emerging Threats to Mothers and NET) see <u>COVID-19 during Pregnancy</u>: <u>Birth and Infant Outcomes</u>.

## Looking for data on birth and infant outcomes among pregwith COVID-19?

Visit CDC's Birth and Infant Outcomes data page for information on delivery type, preterm birth, and infant te

## Want to learn more about COVID-19 risk for pregnant wor who are breastfeeding?

Find more information and resources for pregnancy, breastfeeding, and caring for newborns during the COVI information on COVID-19 vaccines while pregnant or breastfeeding

#### HAVE OUESTIONS?



Visit CDC-INFO



Call 800-232-4636



Email CDC-INFO



Open 24/7

#### CDC INFORMATION

About CDC

. ...

Funding

Policie:

File Viewers & Players

Privacy

FOIA

No Fear Act

OIG

Nondiscrimination

Accessibility Vulnerability Disclosure Policy

### CONNECT WITH CDC















U.S. Department of Health & Human Services

USA.gov

CDC Website Exit Disclaimer  $\square$