## **COVID Data Tracker**

#### **United States** At a Glance



34,818,278 **Deaths** Total Last 30 Days 610,264

69.6% of Adults with At Least One Vaccination

Community **Transmission** 



Cases

22

75

17

61

81

126

17

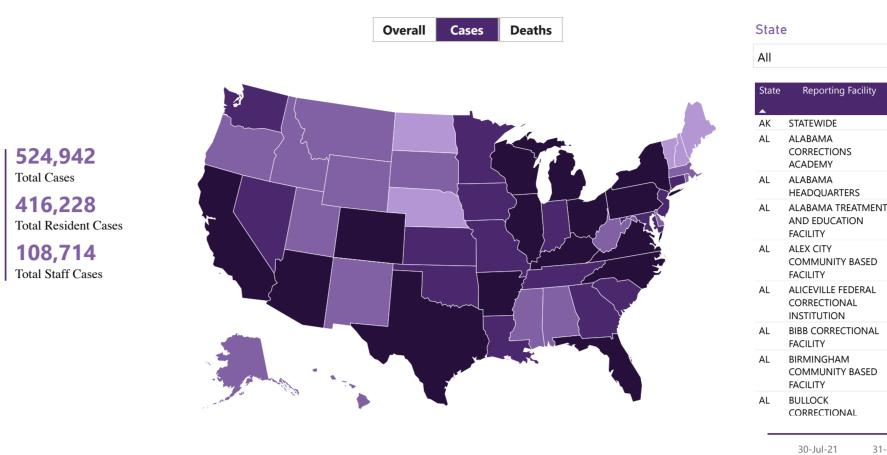
163

Data Through

31-Jul-21

# **Data Tracker Home COVID Data Tracker Weekly** Review Your Community Health Equity Data **Vaccinations** Cases, Deaths, and Testing + **Demographic Trends** Health Care Settings

#### **Confirmed COVID-19 Cases in US Correctional and Detention Facilities By State**



Total Number of Cases ■ A: 0-100 ■ B: 101-1,000 ■ C: 1,001-5,000 ■ D: 5,001-9,999 ■ E: 10,000+

Cases and deaths are reported by state Department of Corrections, the Federal Bureau of Prisons, and Immigration and Customs Enforcement. Data contain cumulative confirmed COVID-19 counts in U.S. correctional and detention facilities, separately for staff and residents, starting from March 31, 2020. Citation: UCLA Law COVID Behind Bars Data Project, https://uclacovidbehindbars.org/

### People at Increased Risk

Genomic Surveillance

Seroprevalence

**Underlying Medical Conditions** 

Pregnant People: COVID-19 Illness and Outcomes

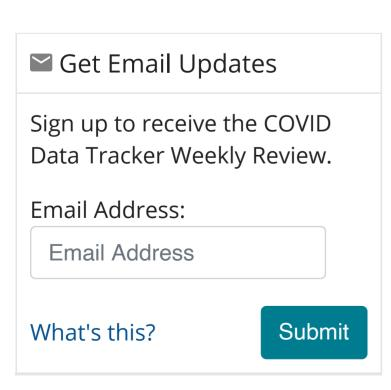
**Correctional Facilities** 

Prevention Measures and Social Impact

Additional COVID-related Data

Communications Resources

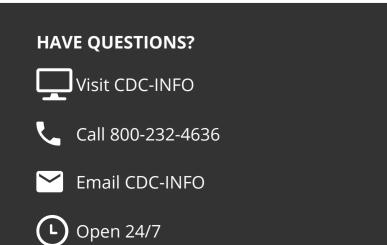
COVID-19 Home



< 2 of 3 > Microsoft Power BI

#### Want to learn more about COVID-19 in correctional facilities? Find more information and resources

View and Download COVID-19 Case Surveillance Public Use Data



**CDC INFORMATION** About CDC Jobs Funding Policies File Viewers & Players

Privacy FOIA No Fear Act OIG Nondiscrimination Accessibility

**CONNECT WITH CDC f y o** in **♣** 





