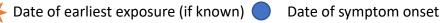
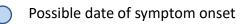
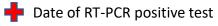
SUPPLEMENTARY FIGURE. Timeline of earliest exposure,\* illness, and potential onward exposures,† COVID-19 cases § among incarcerated persons (IPs) and staff members — Correctional Facility A, Utah, September 10–September 26, 2020

Visiting Staff Case																	
DHCP1 (S1)						+											
Block 1 <sup>†</sup> IP C	Block 1 <sup>†</sup> IP Cases															•	
R1 - IP							*							+			
R2 - IP					*					0		0	0	+			
R3 - IP					*										+		
Staff Case w	Staff Case with Known Close Contact with Block 1 Confirmed IP Case(s)																
S2 - Officer										*					+		
Staff Cases v	with Pos	ssible o	r Indire	ct Cont	act with	Block	1 IP and	Staff C	Case(s)				•		•		
S3 - Maint									+								
S4 - Officer	*											+					
S5 - Maint						*					+						
S6 - Officer							*							+			
S7 - нср												*					+
September	10	11	12	13	14	15	16	17	18	19	20	21	22	23	24	25	26









Abbreviations: COVID-19 = coronavirus disease 2019; DHCP1 = case in visiting dental health care provide and first staff case (S1); IP = incarcerated persons; R1,

R2, R3 = cases in IPs; S1, S2 ... S7 = cases in staff; HCP = health care provider; Maint = maintenance worker; R1, R2, R3 = cases in IDP residents.

- \* Estimated as date 48 hours prior to symptom onset (i.e., potential infectious period) in the patient to whom the case was exposed or treated 48 hours after the case to whom they were exposed was initially exposed (i.e., minimum estimated incubation period)
- † Estimated as range between: (a) the date 48 hours prior to symptom onset in the case OR 48 hours before testing positive by RT-PCR if asymptomatic or symptom onset date is unknown, and (b) the latest date on which the case could have exposed others at the facility (i.e., last date worked for staff and date of isolation for IP).
- § Date for RT-PCR positive test based on date of specimen collection.