COVID Data Tracker

Cases in US 27,669,556 Cases in US Last 30 Days

Total Vaccines 57.7M Administered

Deaths in US

489,067

Deaths in US Last 30 Days

Data Tracker Home COVID Data Tracker Weekly Review **Your Community Vaccinations** Cases & Deaths Demographic Trends Healthcare Systems Testing and Seroprevalence — **Nationwide Testing (RT-PCR)** County Level Testing (RT-PCR) National Seroprevalence 10-Site Seroprevalence People at Increased Risk **Communications Resources** COVID-19 Home

Email Address:

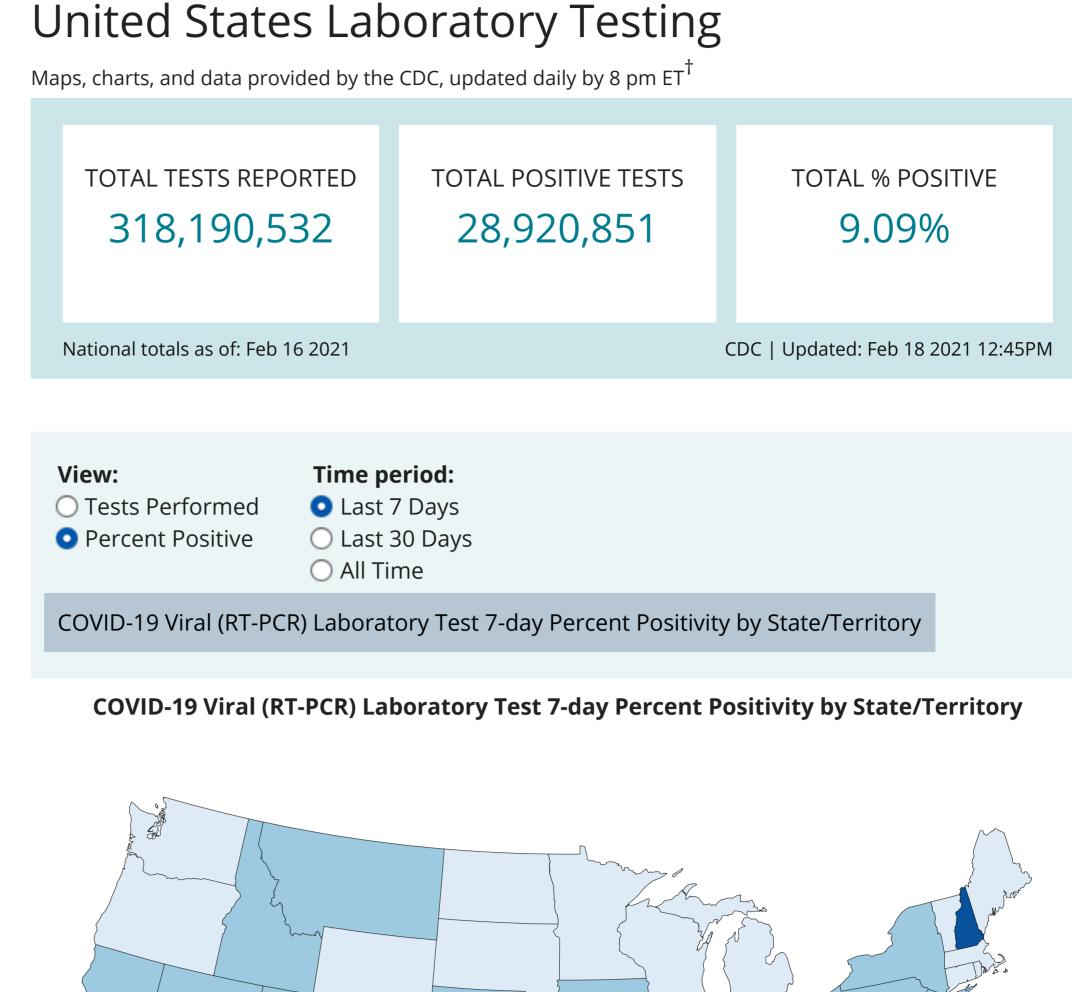
What's this?

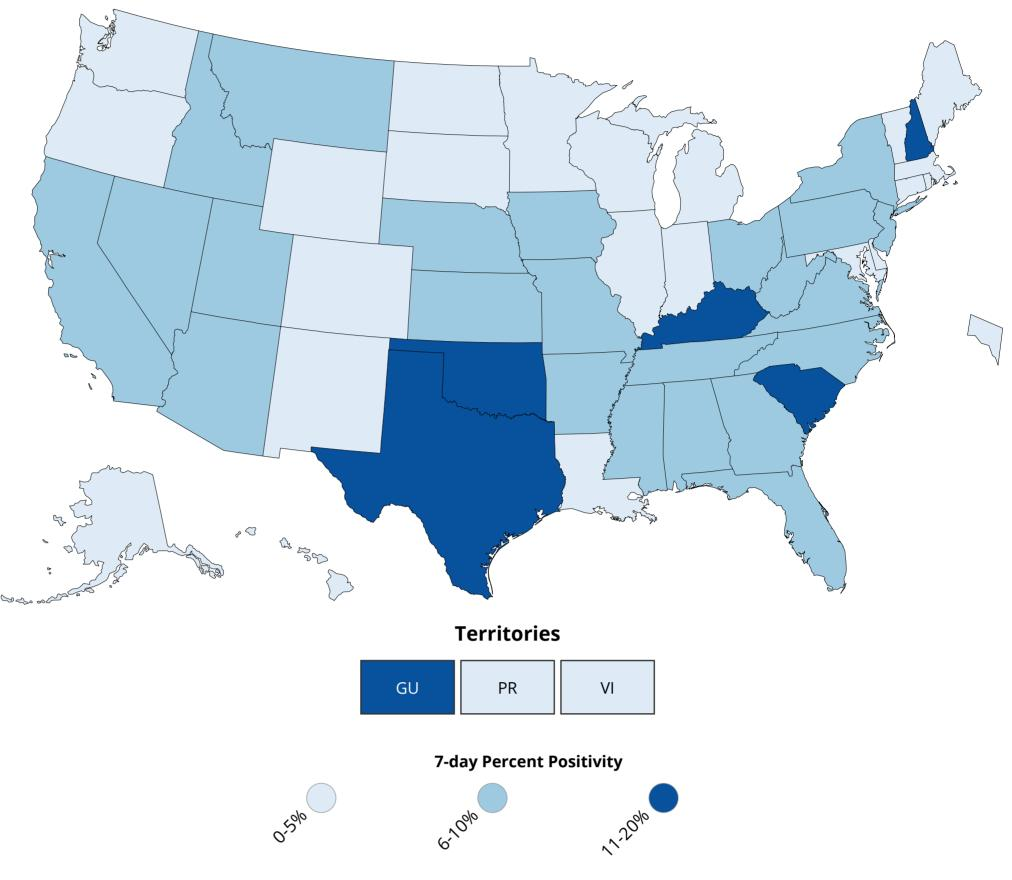
Email Address

Sign up to receive the COVID

Data Tracker Weekly Review.

Submit





Data table for COVID-19 Viral (RT-PCR) Laboratory Test 7-day Percent Positivity by State/Territory —

Download Map

Download Data 🕹 CDC | Updated: Feb 18 2021 12:45PM

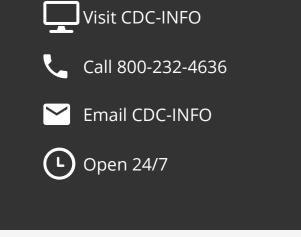
	7-day Percent Positivity 🕏	# Tests Performed Last 7 Days \$
Guam	11-20%	300
Kentucky	11-20%	78287
New Hampshire	11-20%	14373
Oklahoma	11-20%	22182
South Carolina	11-20%	37952
Texas	11-20%	466452
Alabama	6-10%	83782
Arkansas	6-10%	41201
Arizona	6-10%	156185
California	6-10%	535606
Florida	6-10%	614387
Georgia	6-10%	112900
lowa	6-10%	52474
Idaho	6-10%	26650
Kansas	6-10%	51545
Missouri	6-10%	33941
Mississippi	6-10%	31456
Montana	6-10%	19318
North Carolina	6-10%	286143
Nebraska	6-10%	38078
New Jersey	6-10%	298195
Nevada	6-10%	59203
New York	6-10%	886369
Ohio	6-10%	239364
Pennsylvania	6-10%	296637
Tennessee	6-10%	106149
Utah	6-10%	81652
Virginia Wast Virginia	6-10%	169168
West Virginia	6-10%	42931
Alaska	0-5%	45320
Colorado	0-5%	178012
Connecticut	0-5%	212234
District of Columbia	0-5%	37076
Delaware 	0-5%	46941
Hawaii	0-5%	32009
Illinois	0-5%	398308
Indiana 	0-5%	182679
Louisiana	0-5%	92651
Massachusetts	0-5%	631565
Maryland	0-5%	222373
Maine	0-5%	29578
Michigan	0-5%	244450
Minnesota	0-5%	235824
North Dakota	0-5%	19393
New Mexico	0-5%	37588
Oregon	0-5%	88159
Puerto Rico	0-5%	1563
Rhode Island	0-5%	73119
South Dakota	0-5%	6207
Virgin Islands	0-5%	823
Vermont	0-5%	51259
Washington	0-5%	71849
Wisconsin	0-5%	175092
VVISCOTISTIT		12561

<u>View and Download</u> COVID-19 Case Surveillance Public Use Data

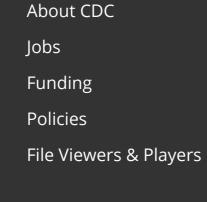
[†]Data will update as soon as they are reviewed and verified, oftentimes before 8 pm ET. However, daily updates might be delayed due to delays in reported data.

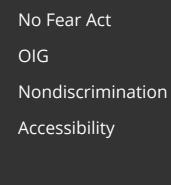
Disclaimer: The data represent viral COVID-19 laboratory test (reverse transcription polymerase chain reaction) results

from laboratories in the United States, including commercial and reference laboratories, public health laboratories, hospital laboratories, and other testing locations. The data represent laboratory test totals—not individual people—and exclude antibody and antigen tests. The data are provisional and subject to change. National total test counts reflect data from the previous day and may not match the sum of the data presented for all jurisdictions. Data reported for each state and territory may be delayed several days in order to mitigate discrepancies in daily test counts due to variation in jurisdiction reporting. The data may also not include results from all testing sites within a jurisdiction (e.g., point-of-care test sites) and therefore reflect the majority, but not all, COVID-19 tests in the United States. The data are reported to state and jurisdictional health departments in accordance with applicable state or local law and in accordance with the Coronavirus Aid, Relief, and Economic Security (CARES) Act (CARES Act Section 18115). The data for each state are sourced from either data submitted directly by the state health department via COVID-19 electronic laboratory reporting (CELR), or a combination of commercial, public health, and in-house hospital laboratories. CELR data are used for states that either submit line-level data or submit aggregate counts that do not include antigen or antibody tests. The data are available for public use on HealthData.Gov. **CDC INFORMATION**



HAVE QUESTIONS?





Privacy

FOIA



CONNECT WITH CDC