

COVID Data Tracker

Cases in US

26,653,558

Cases in US
Last 30 Days

Total Vaccines Administered

39.0M

Deaths in US

457,762

Deaths in US
Last 30 Days

- Data Tracker Home
- Your Community
- Vaccinations
- Vaccinations in the US
- Vaccinations in Long Term Care Facilities
- Vaccination Trends
- Cases & Deaths
- Demographic Trends
- Healthcare Systems
- Testing and Seroprevalence
- People at Increased Risk
- Communications Resources
- COVID-19 Home

Federal Pharmacy Partnership for Long-Term Care (LTC) Program

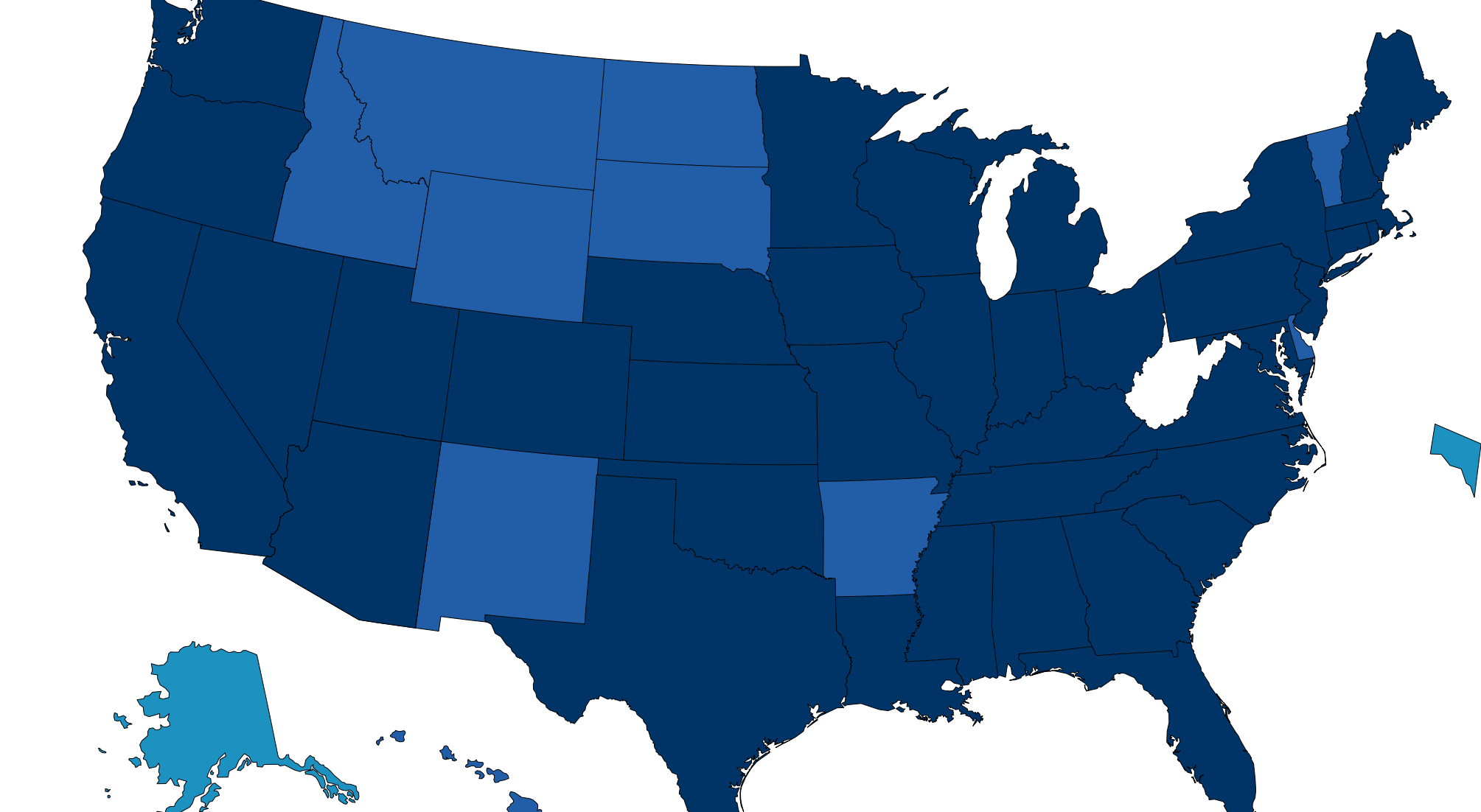
Maps, charts, and data provided by the CDC, updated daily by 8 pm ET†

Total Number of Doses Administered in Long-Term Care Facilities	Number of People with 1 or More Doses in Long-Term Care Facilities	Number of People with 2 Doses in Long-Term Care Facilities
4,628,962	3,606,017	1,003,766

CDC | Data as of: Feb 06 2021 6:00am ET | Posted: Feb 6 2021 12:41PM ET

- View:
- Total Doses Administered
 - Number of People Receiving 1 or More Doses
 - Number of People Receiving 2 Doses

Total Number of People Receiving Two Doses Reported to CDC by State/Territory, Federal Pharmacy Partnership for LTC Program

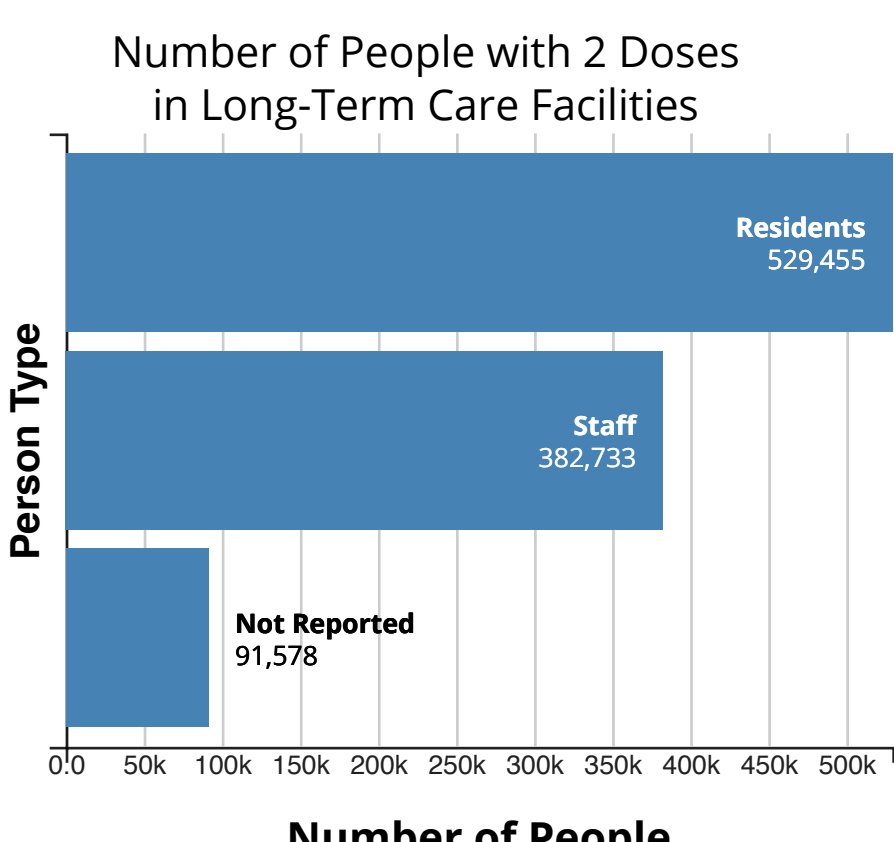
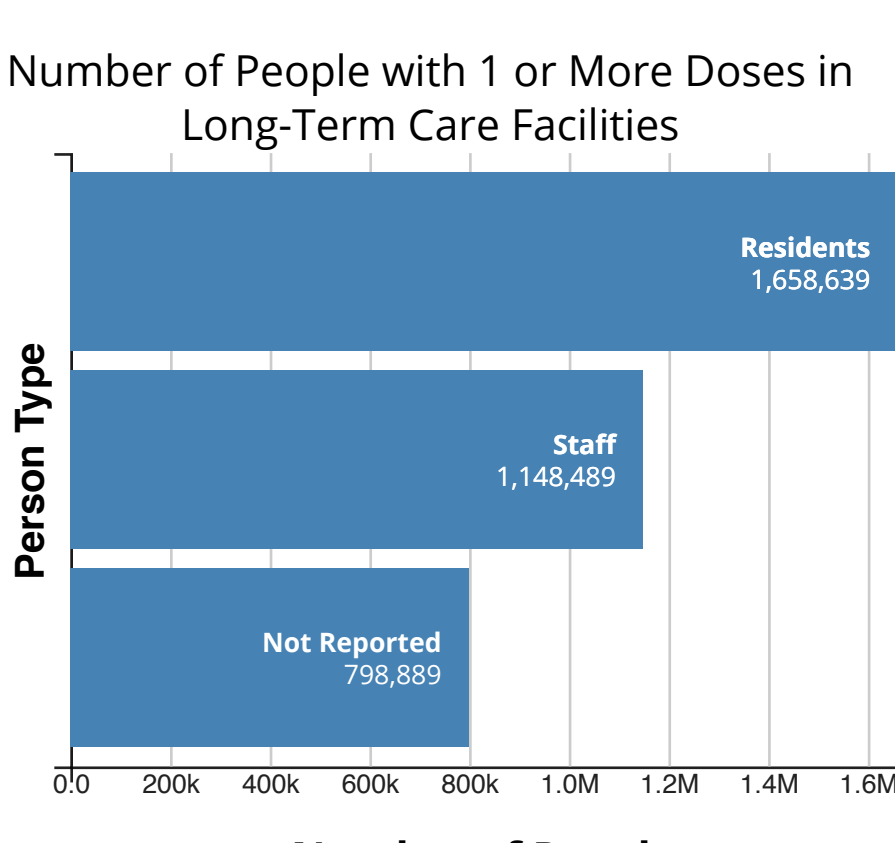


Territories

- GU
- AS
- RP
- FM
- MP
- PR
- MH
- VI

Total Number of People in LTC Receiving Two Doses

- No Data
- 0
- 1 - 100
- 101 - 500
- 501 - 1,000
- 1,001 - 5,000
- 5,001+



Data Table for COVID-19 Vaccinations in Long Term Care Facilities

CDC | Updated: Feb 6 2021 12:41 PM

Download Data

State/Territory	Total LTC Doses Administered	People in LTC with 1+ Doses	People in LTC with 2 Doses
Alaska	4066	3361	701
Alabama	52506	40324	12081
Arkansas	19249	17248	1992
American Samoa	N/A	N/A	N/A
Arizona	51588	46405	5024
California	413338	336161	76253
Colorado	84996	64659	20081
Connecticut	96925	66013	30347
District of Columbia	5006	4155	792
Delaware	24526	19711	4709
Florida	274117	201701	71043
Federated States of Micronesia	N/A	N/A	N/A
Georgia	78089	57979	19809
Guam	N/A	N/A	N/A
Hawaii	15150	11850	3296
Iowa	89878	68589	20858
Idaho	16775	13341	3386
Illinois	229019	185977	42614
Indiana	73035	62860	10054
Kansas	65516	47319	18118
Kentucky	71765	52030	19541
Louisiana	64590	57647	6721
Massachusetts	195450	144862	49656
Maryland	86425	65190	20777
Maine	27308	19536	7731
Marshall Islands	N/A	N/A	N/A
Michigan	151096	130601	19860
Minnesota	86196	76423	9599
Missouri	84437	73710	10540
Northern Mariana Islands	N/A	N/A	N/A
Mississippi	32528	25731	6728
Montana	13875	11078	2790
North Carolina	120975	104105	16581
North Dakota	5414	3441	1953
Nebraska	47499	35083	12287
New Hampshire	33745	22423	11222
New Jersey	154891	114254	40174
New Mexico	21409	18681	2620
Nevada	42013	35909	6046
New York State	269637	196545	70288
Ohio	270256	196367	71676
Oklahoma	45453	36314	8919
Oregon	61453	49512	11845
Pennsylvania	250069	180110	68732
Puerto Rico	37768	37051	703
Rhode Island	27888	20945	6837
Republic of Palau	N/A	N/A	N/A
South Carolina	63915	51808	11901
South Dakota	10265	7719	2536
Tennessee	58664	52301	6237
Texas	339800	246718	91455
Utah	38227	28785	9374
Virginia	129233	97700	30526
Virgin Islands	N/A	N/A	N/A
Vermont	13241	9521	3656
Washington	81717	69975	11491
Wisconsin	79528	69617	9850
West Virginia	N/A	N/A	N/A
Wyoming	4261	3238	1014
United States	4628962	3606017	1003766

[View and Download](#) COVID-19 Case Surveillance Public Use Data

†Data will update as soon as they are reviewed and verified, oftentimes before 8 pm ET. However, daily updates might be delayed due to delays in reported data.

Data on doses of vaccine administered through the [Federal Pharmacy Partnership for Long-term Care \(LTC\) Program](#) include those received by CDC as of 6:00 am ET on the day of reporting. Updates will occur the following day when reporting coincides with a federal holiday.

The [Federal Pharmacy Partnership for Long-term Care \(LTC\) Program](#) is a partnership between CDC and CVS, Walgreens, and Managed Health Care Associates, Inc., to offer on-site COVID-19 vaccination services for residents of nursing homes and assisted living facilities. This program is being implemented in close coordination with jurisdictions, long-term care facilities, federal partners, including the Centers for Medicare and Medicaid Services, and professional organizations, including the American Health Care Association and Leading Age. Jurisdictions had the opportunity to launch the program as early as December 21 for Pfizer-BioNTech vaccine or December 28 for Moderna vaccine. The Program provides COVID-19 vaccine to staff and residents in skilled nursing facilities (Part A) and assisted living and other similar facilities (Part B). Launch dates for Part A and Part B varied across jurisdictions. As of January 4, 2021, a total of 54 jurisdictions have started the program. Program start dates varied based on the jurisdiction. As of February 2, LTCF doses represent 13,386 skilled nursing facilities (Part A) and 35,778 assisted living and other similar facilities (Part B). Approximately 2.69 million doses (61%) of doses administered were given to residents and staff in skilled nursing facilities.

Pharmacy partners report to CDC on doses administered as part of the [Federal Pharmacy Partnership for Long-term Care \(LTC\) Program](#) within 72 hours of administration.

States and territories not participating in the [Federal Pharmacy Partnership for Long-term Care \(LTC\) Program](#) are shown on the map in white. These states and territories are implementing their own vaccination plans to reach LTC staff and residents.

Definitions:

Total doses administered are cumulative counts of individual COVID-19 vaccine doses administered to residents and staff in long-term care facilities participating in the [Federal Pharmacy Partnership for Long-term Care \(LTC\) Program](#) as reported to CDC by pharmacy partners.

People receiving 1 or more doses represent the total number of people who have received at least one dose of vaccine. **People receiving 2 doses** represent the number of people who have also received a second dose of vaccine.

** The number of people receiving 1 or more doses and the number of people receiving 2 doses were determined based on information reported to CDC by pharmacy partners on dose number, administration date, recipient ID, and date of submission. A dose number was determined for nearly all reported doses administered but, because there are some missing data for dose number, the sum of people receiving 1 or more doses and people receiving 2 doses will not exactly equal the total doses administered.

Staff and resident vaccinations were determined based on administration type information received by CDC from pharmacy partners. Not all vaccine doses could be categorized as being administered to LTC staff or residents. Overall numbers of doses administered, people receiving 1 or more doses, and people receiving 2 doses include all vaccinations through the program, including those for which staff/resident status was not reported.

***Doses distributed** information for the Federal Pharmacy Partnership for Long-Term Care (LTC) Program is no longer being reported because distribution data cannot be separated for the Federal Pharmacy Partnership for Long-Term Care (LTC) Program, the pharmacy retail transfer program, and doses distributed from state allocations directly to pharmacies.