Q

Number of People with 2 Doses in Long-Term Care

#### Coronavirus Disease 2019 (COVID-19)

# CDC COVID Data Tracker

Total Number of Doses Administered in Long-Term

Data Table for COVID-19 Vaccinations in Long Term Care Facilities

N/A

36465

6385

34712

200791

23588

73792

N/A

8708

44988

36801

N/A

2460

2714487

Residents

Staff

Maps, charts, and data provided by the CDC, updated daily by 8 pm ET  $^{\dagger}$ 

Number of People with 1 or More Doses in Long-

Total Doses Administered

Number of People Receiving 1 or More Doses

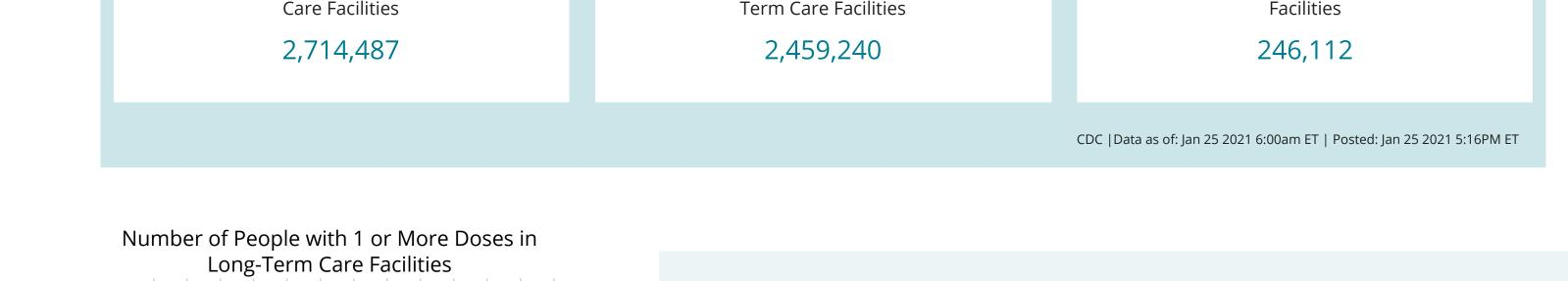
O Number of People Receiving 2 Doses

Federal Pharmacy Partnership for Long-Term Care (LTC) Program

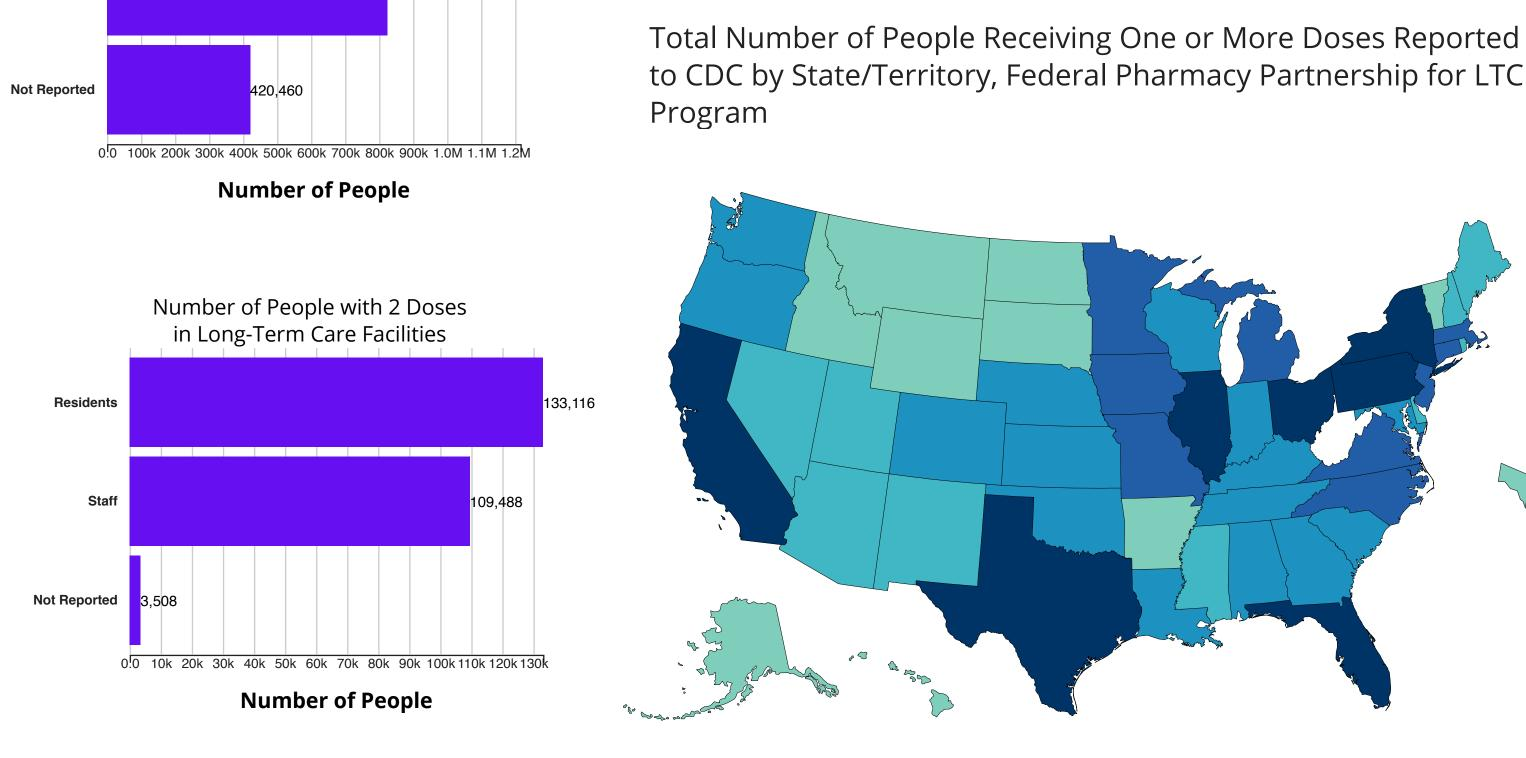
1,215,438

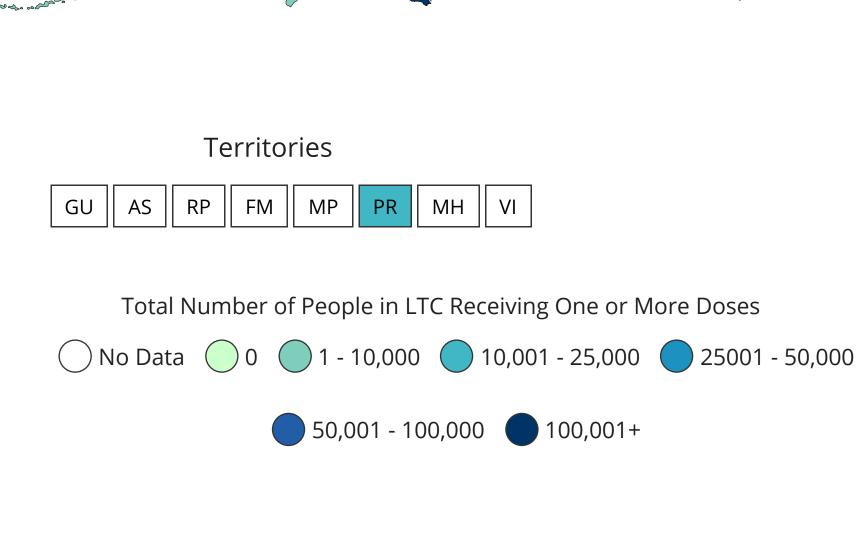
823,342

### redefair flairfiacy raithership for Long-reith care (Lic) riogra



View:





CDC | Updated: Jan 25 2021 5:16PM Download Data 🕹 State/Territory **♦ Total LTC Doses Adminstered** People in LTC with 1+ Doses **♦** People in LTC with 2 Doses **♦** Alaska 2588 2509 78 2005 Alabama 30231 28171 5916 5838 78 **Arkansas** N/A N/A N/A American Samoa 21992 22039 23 Arizona California 215606 198161 17092 50778 47728 2964 Colorado Connecticut 66201 53619 12335 2933 2910 14 District of Columbia 12128 Delaware 11003 1102 Florida 195285 170750 23874 Federated States of Micronesia N/A N/A N/A 44535 41592 2873 Georgia Guam N/A N/A N/A 8639 8635 2 Hawaii 51094 54059 2743 Iowa 8818 8676 Idaho 130 115681 105568 Illinois 9938 44782 44707 41 Indiana 38530 35691 2805 Kansas Kentucky 47579 40764 6713 33821 33676 Louisiana 110 Massachusetts 114041 98774 14682 Maryland 39895 47961 7864 17319 15008 2295 Maine N/A Marshall Islands N/A N/A 80035 79826 124 Michigan 50854 335 Minnesota 50487 53519 Missouri 53829 224 N/A N/A N/A Northern Mariana Islands Mississippi 17002 16591 388 7561 7251 304 Montana 70742 70600 47 North Carolina 3508 2963 543 North Dakota Nebraska 33074 29261 3753 New Hampshire 22975 18229 4711 93641 85127 8341 New Jersey 12703 21 **New Mexico** 12666 1457 Nevada 21431 19958 New York State 183308 150380 30543 167455 Ohio 140627 25733 Oklahoma 28273 25681 2426 33978 4663 29291 Oregon 144485 122485 Pennsylvania 21566 15021 15024 Puerto Rico Rhode Island 15517 13409 2069

# vaccination services for residents of nursing homes and assisted living facilities. This program is being implemented in close coordination with jurisdictions, long-term care facilities, federal partners, including the Centers for Medicare and Medicaid Services, and professional organizations, including the American Health Care Association and Leading Age. Jurisdictions had the opportunity to launch the program as early as December 21 for Pfizer-BioNTech vaccine or December 28 for Moderna vaccine. The Program provides COVID-19 vaccine to staff and residents in

View and Download COVID-19 Case Surveillance Public Use Data

N/A

76

417

17017

1159

7927

N/A

1505

831

62

N/A

246112

67

skilled nursing facilities (Part A) and assisted living and other similar facilities (Part B). Launch dates for Part A and Part B varied across jurisdictions. As of January 4, 2021, a total of 54 jurisdictions have started the program. Program start dates varied based on the jurisdiction. As of January 20, a total 89% (12,420/~14,000) skilled nursing facilities and 23% (14,423/~60,000) of

Data on doses of vaccine administered through the Federal Pharmacy Partnership for Long-term Care (LTC) Program include those received by CDC as of 6:00 am ET on the day of reporting. Vaccination data on the CDC COVID Data Tracker are updated daily between 1:30 pm and 6:00 pm ET. Updates will occur the following day when reporting coincides with a federal holiday.

The Federal Pharmacy Partnership for Long-term Care (LTC) Program is a partnership between CDC and CVS, Walgreens, and Managed Health Care Associates, Inc., to offer on-site COVID-19

N/A

36349

5965

34606

22408

65430

N/A

7164

44086

36725

N/A

2453

2459240

183038

assisted living and other similar facilities have started vaccination of staff and residents.

Pharmacy partners report to CDC on doses administered as part of the Federal Pharmacy Partnership for Long-term Care (LTC) Program within 72 hours of administration.

States and territories not participating in the Federal Pharmacy Partnership for Long-term Care (LTC) Program are shown on the map in white. These states and territories are implementing their own vaccination plans to reach LTC staff and residents.

Definitions:

Total doses administered are cumulative counts of individual COVID-19 vaccine doses administered to residents and staff in long-term care facilities participating in the Federal Pharmacy

# Partnership for Long-term Care (LTC) Program as reported to CDC by pharmacy partners. People receiving 1 or more doses represent the total number of people who have received at least one dose of vaccine. People receiving 2 doses represent the number of people who have

Republic of Palau

South Carolina

South Dakota

Virgin Islands

Washington

West Virginia

**United States** 

Wisconsin

Wyoming

Tennessee

Texas

Utah

Virginia

Vermont

\*\* The number of people receiving 1 or more doses and the number of people receiving 2 doses were determined based on information reported to CDC by pharmacy partners on dose number, administration date, recipient ID, and date of submission. A dose number was determined for nearly all reported doses administered but, because there are some missing data for

dose number, the sum of people receiving 1 or more doses and people receiving 2 doses will not exactly equal the total doses administered. **Staff and resident vaccination**s were determined based on administration type information received by CDC from pharmacy partners. Not all vaccine doses could be categorized as being administered to LTC staff or residents. Overall numbers of doses administered, people receiving 1 or more doses, and people receiving 2 doses include all vaccinations through the program,

including those for which staff/resident status was not reported.

\*Doses distributed information for the Federal Pharmacy Partnership for Long-Term Care (LTC) Program is no longer being reported because distribution data cannot be separated for the

Federal Pharmacy Partnership for Long-Term Care (LTC) Program, the pharmacy retail transfer program, and doses distributed from state allocations directly to pharmacies.

File Viewers & Players

**HAVE QUESTIONS? CDC INFORMATION CONNECT WITH CDC** Privacy About CDC **FOIA** Visit CDC-INFO **G y o** in **♣** Jobs No Fear Act Call 800-232-4636 Funding OIG **Email CDC-INFO** Policies Nondiscrimination

**(L)** Open 24/7

Accessibility