CDC | Updated: Jan 21 2021 As of 6:00am ET

A-Z Index

Q

Coronavirus Disease 2019 (COVID-19)

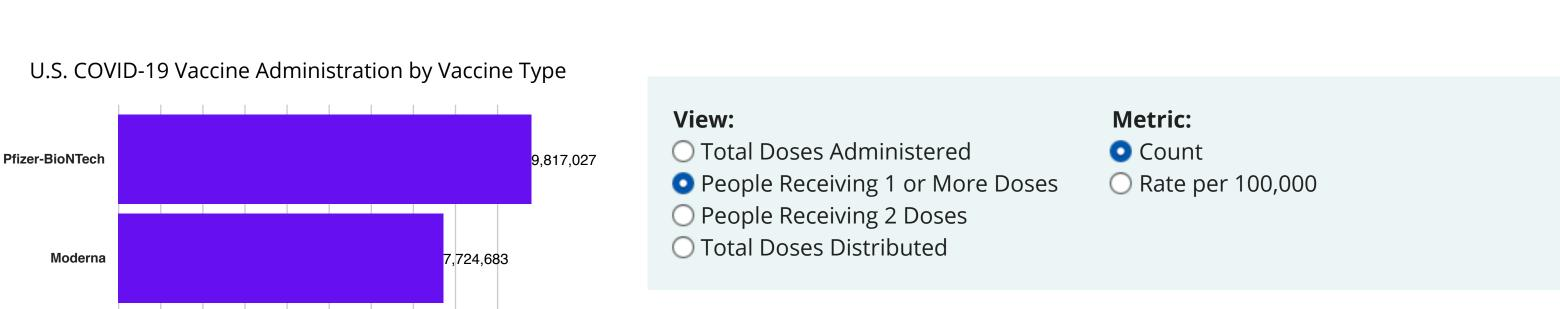
CDC COVID Data Tracker Maps, charts, and data provided by the CDC, updated daily by 8 pm ET †

Global Cases and Deaths ▼ Case Trends ▼ County View ▼ Community Impact ▼ Unique Populations ▼ COVID-19 Home Vaccinations ▼ Laboratory **▼** Vaccinations in the US <u>Vaccinations in Long Term Care Facilities</u>

COVID-19 Vaccinations in the United States

Overall US COVID-19 Vaccine Distribution and Administration

Number of People Receiving 1 or Total Doses Distributed **Total Doses Administered** Number of People Receiving 2 Doses More Doses 37,960,000 17,546,374 2,394,961 15,053,257



Doses Administered in Long-Term Care Facilities 2,089,181

Federal Pharmacy Partnership for Long-Term Care Program

1.0M 2.0M 3.0M 4.0M 5.0M 6.0M 7.0M 8.0M 9.0M

Total Doses Administered

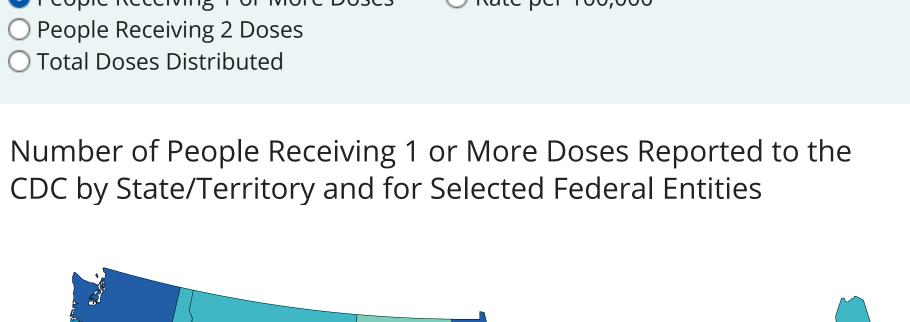
Not Identified 4,664

(Subset of Overall Numbers)

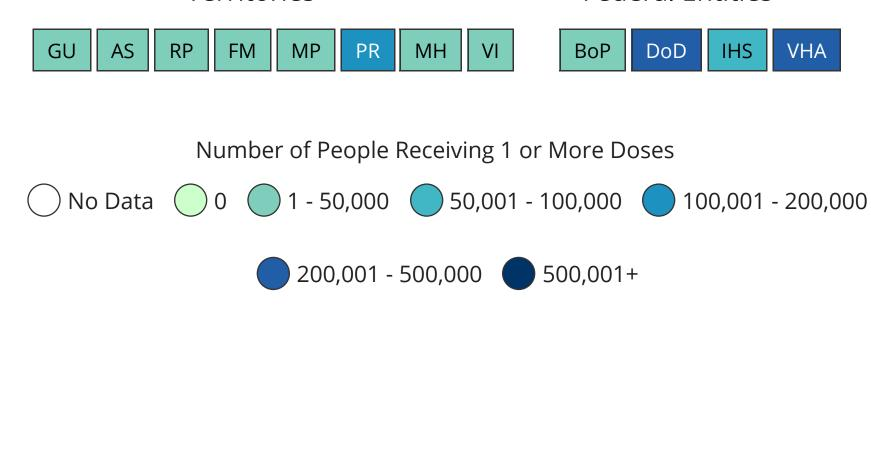
CDC | Updated: Jan 21 2021 As of 6:00am ET

Data Table for COVID-19 Vaccinations in the United States

CDC | Updated: Jan 21 2021 8:06PM



Federal Entities Territories GU RP FM DoD IHS AS MH BoP



Download Data 🕹

Vaccination data reported on the CDC COVID Data Tracker may differ from data reported by states and territories for several reasons: • Data may be updated on different schedules and reflect data "as of" different dates or times of day. There may be a delay between the time a vaccination record appears in a state or

CDC INFORMATION

Want to know more about COVID-19 vaccinations?

Learn more about recommendations, product information, and more on CDC's COVID-19 Vaccination landing page.

Partnership for Long-Term Care (LTC) Program, the pharmacy retail transfer program, and doses distributed from state allocations directly to pharmacies.

jurisdictional system and when it is received by CDC. • Occasionally, there may be technical issues related to processing or transmission of data. When issues arise, CDC works closely with the states, territories, and federal entities to resolve the problem.

[†]Data will update as soon as they are reviewed and verified, oftentimes before 8 pm ET. However, daily updates might be delayed due to delays in reported data.

N/A

N/A

Doses distributed information for the Federal Pharmacy Partnership for Long-Term Care (LTC) Program is not reported because distribution data cannot be separated for the Federal Pharmacy

Data on doses of Pfizer-BioNTech and Moderna vaccine distributed and administered include those received by CDC as of 6:00 am ET on the day of reporting. Vaccination data on the CDC COVID

Data Tracker are updated daily, Monday through Friday, between 1:30 pm and 6:00 pm ET. Updates will occur the following day when reporting coincides with a federal holiday.

N/A

N/A

allocation, and the Vaccine Administration Management System (VAMS), which supports temporary, mobile, or satellite clinics. Validation and business rules applied to prevent data duplication may cause data presented on the COVID Data Tracker to differ from what is in state immunization systems and dashboards. Every effort is made to reconcile doses administered that are reported through more than one system but, in certain circumstances, some vaccine doses administered could be counted more than once.

Healthcare providers report doses administered to federal, state, territorial, and local agencies within 72 hours of administration. There may be additional lag for data to be transmitted from the

federal, state, territorial, or local agency to CDC. A large difference between the number of doses distributed and the number of people initiating vaccination is expected due to several factors

• CDC receives vaccine administration information from multiple sources, including jurisdictional immunization information systems, pharmacies, federal agencies receiving a direct vaccine

including the time it takes for doses delivered to be administered, the time it takes for administered doses to be reported to CDC, and management of available vaccine stocks by jurisdictions and federal pharmacy partners. Doses distributed and administered are reported separately for federal entities. Doses administered by federal entities are not generally attributed to the jurisdictions in which they were administered. However, some federal sites may report such doses to both the jurisdiction and to the federal entity. The "Rate per 100,000" metric displays as "n/a" for federal entities because population-based rates are not applicable. Data for federal entities will display when the "Counts" metric is selected. Veterans Health Administration (VHA) totals include employees, veteran

Definitions: Doses distributed for U.S. States, D.C., and Puerto Rico are cumulative counts of COVID-19 vaccine doses reported to Operation Warp Speed as delivered since December 14, 2020. Doses distributed to the U.S. Virgin Islands, Palau, Micronesia, Marshall Islands, Guam, American Samoa, and Northern Marianas Islands include those marked as shipped in in CDC's Vaccine Tracking

patients, and other federal partners vaccinated by VHA.

moved from reporting doses shipped to doses delivered for U.S. States, D.C., and Puerto Rico.

Texas

Utah

Virginia

Veterans Health

Virgin Islands

Washington

West Virginia

Wisconsin

Wyoming

Vermont

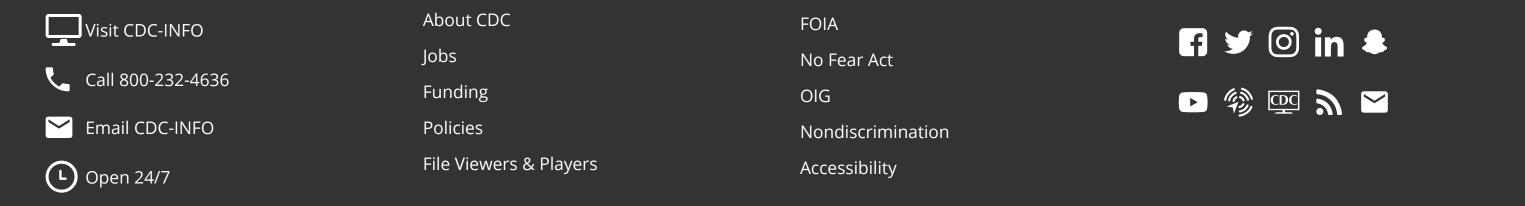
Total doses administered are cumulative counts of individual COVID-19 vaccine doses administered as reported to CDC by state, territorial, and local public health agencies and federal entities since December 14, 2020. People receiving 1 or more doses represent the total number of people who have received at least one dose of vaccine. People receiving 2 doses represent resemble the number of people who

System (VTrckS) since December 13, 2020. Doses distributed to a state or territory also include those distributed to pharmacies in the jurisdiction. On January 20, 2021, CDC COVID Data Tracker

have also received a second dose of vaccine. **The number of people receiving 1 or more doses and the number of people receiving 2 doses were determined based on information reported to CDC by state, territorial, and local public health agencies and federal entities on dose number, administration date, recipient ID, and date of submission. Because the method used to determine dose numbers needs to be applied across multiple jurisdictions with different reporting practices, CDC's dose number estimates may differ from those reported by jurisdictions and federal

entities. A dose number was determined for nearly all reported doses administered but, because there are some missing data for dose number, the sum of people receiving 1 or more doses and people receiving 2 doses will not exactly equal the total doses administered. Long-term care facility (LTCF) data are specific to the Federal Pharmacy Partnership for Long-Term Care (LTC) Program and primarily include skilled nursing and assisted living facilities. Doses administered refers to vaccine administered to LTCF residents and staff, as reported to CDC by the pharmacy partners participating in the program. These data do not include doses administered to LTCF residents and staff outside the Federal Pharmacy Partnership for Long-Term Care Program. Vaccine administration through the federal program launched nationally on December 21 for Pfizer-BioNTech vaccine and on December 28 for Moderna vaccine. As of January 4, 2021, a total of 56 jurisdictions have started the program. Program start dates varied based on the jurisdiction.

Rates per 100,000 population use the U.S. Census Bureau 2019 American Community Survey 1-year population estimates. 2018 population estimates are used for American Samoa, Federated States of Micronesia, Guam, Northern Mariana Islands, Palau, Republic of Marshall Islands, and United States Virgin Islands. Differences in the relative size of populations targeted for vaccination across jurisdictions should be considered when comparing population-based rates across jurisdictions.



HAVE QUESTIONS?

Privacy

CONNECT WITH CDC