

Search

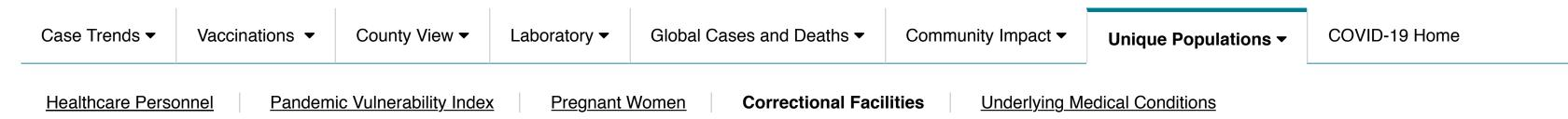
A-Z Index

Q

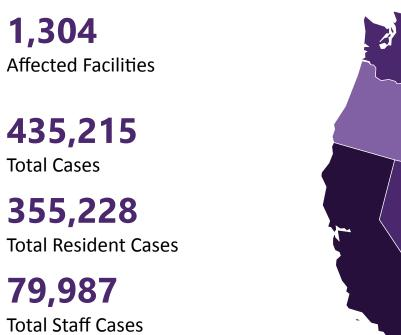
# Coronavirus Disease 2019 (COVID-19)

# CDC COVID Data Tracker

Maps, charts, and data provided by the CDC, updated daily by 8 pm ET  $^{\dagger}$ 

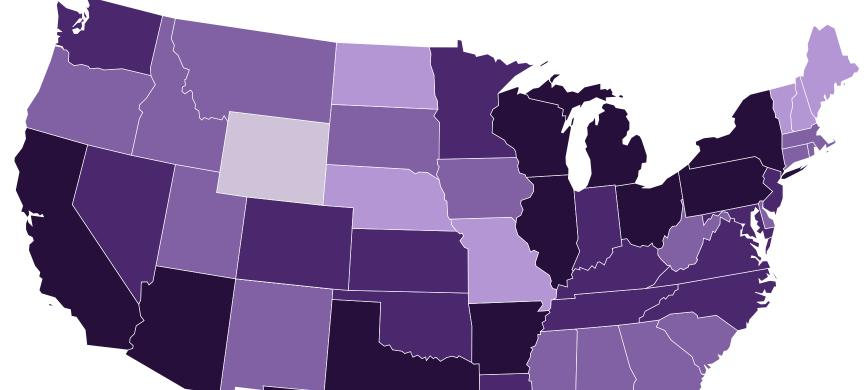


## **Confirmed COVID-19 Cases in US Correctional and Detention Facilities By State**





Deaths



	Jurisdiction	Resident	Staff	Total Cases ▼	^
	California*	58,416	17,731	76,147	
	Texas	34,457	8,557	43,014	
	Michigan	24,023	3,294	27,317	
	Florida*	19,424	4,955	24,379	
	Illinois	13,621	4,375	17,996	
	New York*	9,117	7,670	16,787	
	Pennsylvania*	13,235	3,444	16,679	
	Arizona*	12,965	2,254	15,219	
	Wisconsin	10,573	2,376	12,949	
	Ohio	7,967	4,251	12,218	
	Arkansas*	10,282	0	10,282	
	North Carolina	9,414	0	9,414	
	Colorado	9,396	0	9,396	
	Kentucky	8,474	835	9,309	
	Virginia	8,955	35	8,990	
	Tennessee	6,850	1,405	8,255	$\checkmark$
	Νοω Ιργον	5 844	1	7 774	
	31-Ma	r-20	20-Jan-21		_
otal Number of Cases ● A: 0-100 ● B: 101-1,000 ● C: 1,001-5,000 ● D: 5,001-9,999 ● E: 10,000+	Reported da	ata from	Data Th	rough	

Cases are reported by state Department of Corrections and the Federal Bureau of Prisons at the facility-level unless indicated by \*, which designates cumulative state-wide totals (countywide for DC) from one or more facilities, not named, in addition to cases reported from any named facilities. Data contain cumulative confirmed COVID-19 counts in U.S. correctional and detention facilities, separately for staff and residents, starting from March 31, 2020. Data collected from the Department of Corrections websites are principally represented by prisons, with exception of a few states that include jails. Citation: UCLA Law COVID-19 Behind Bars Data Project, https://law.ucla.edu/centers/criminal-justice/criminal-justice-program/relatedprograms/covid-19-behind-bars-data-project/

Last updated 22-Jan-21

2 of 3 >

in B

### Want to learn more about COVID-19 in correctional facilities?

Find more information and resources

View and Download COVID-19 Case Surveillance Public Use Data

HAVE QUESTIONS?	CDC INFORMATION	Privacy
Visit CDC-INFO	About CDC	FOIA
	Jobs	No Fear Act
Call 800-232-4636	Funding	OIG
🞽 Email CDC-INFO	Policies	Nondiscrimination
<b>b</b> Open 24/7	File Viewers & Players	Accessibility

#### CONNECT WITH CDC

# **F У ◎** in **♣**

#### ▶ 参 ୬ ≥

U.S. Department of Health & Human Services



