

Search

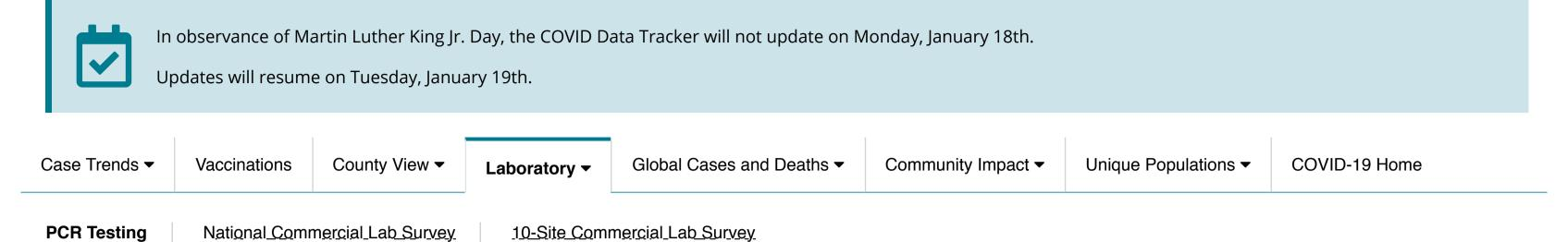
A-Z Index

Q

## Coronavirus Disease 2019 (COVID-19)

# CDC COVID Data Tracker

Maps, charts, and data provided by the CDC, updated daily by 8 pm ET  $^{\dagger}$ 



## United States Laboratory Testing

TOTAL POSITIVE TESTS TOTAL TESTS REPORTED **TOTAL % POSITIVE** 24,919,931 9.18% 271,467,914 CDC | Updated: Jan 17 2021 12:16PM

View:

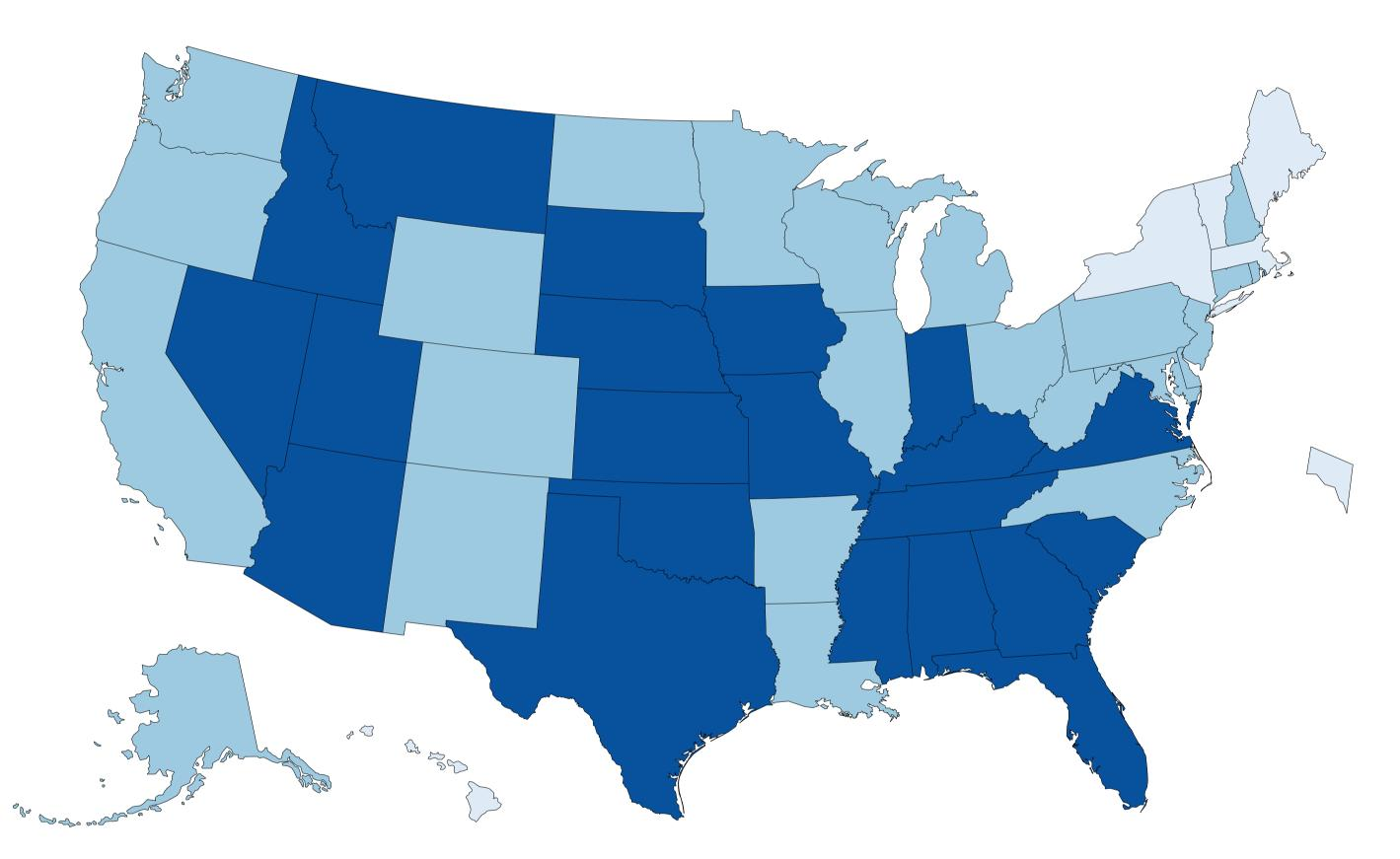
O Tests Performed

• Percent Positive

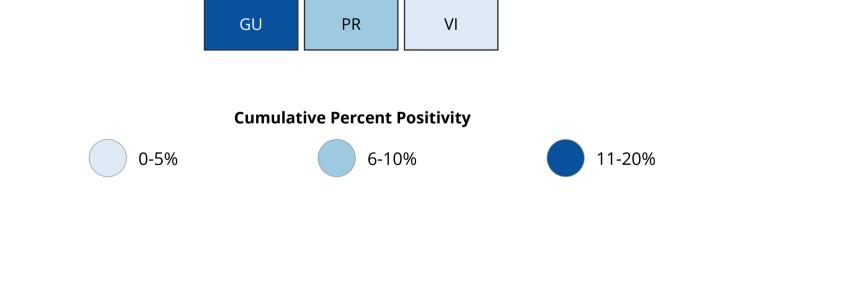
O Last 7 Days 🔘 Last 30 Days • All Time

**Time period:** 

COVID-19 Viral (RT-PCR) Laboratory Test Cumulative Percent Positivity by State/Territory



Territories



#### Data table for COVID-19 Viral (RT-PCR) Laboratory Test Cumulative Percent Positivity by State/Territory

### Do you need information on testing? Find it here

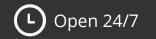
#### View and Download COVID-19 Case Surveillance Public Use Data

**Download Map** 

<sup>†</sup>Data will update as soon as they are reviewed and verified, oftentimes before 8 pm ET. However, daily updates might be delayed due to delays in reported data.

Disclaimer: The data represent viral COVID-19 laboratory test (reverse transcription polymerase chain reaction) results from laboratories in the United States, including commercial and reference laboratories, public health laboratories, hospital laboratories, and other testing locations. The data represent laboratory test totals—not individual people—and exclude antibody and antigen tests. The data are provisional and subject to change. National total test counts reflect data from the previous day and may not match the sum of the data presented for all jurisdictions. Data reported for each state and territory may be delayed several days in order to mitigate discrepancies in daily test counts due to variation in jurisdiction reporting. The data may also not include results from all testing sites within a jurisdiction (e.g., point-of-care test sites) and therefore reflect the majority, but not all, COVID-19 tests in the United States. The data are reported to state and jurisdictional health departments in accordance with applicable state or local law and in accordance with the Coronavirus Aid, Relief, and Economic Security (CARES) Act (CARES Act Section 18115). The data for each state are sourced from either data submitted directly by the state health department via COVID-19 electronic laboratory reporting (CELR), or a combination of commercial, public health, and in-house hospital laboratories. CELR data are used for states that either submit line-level data or submit aggregate counts that do not include antigen or antibody tests. The data are available for public use on HealthData.Gov.

HAVE QUESTIONS?	CDC INFORMATION	Privacy	CONNECT WITH CDC
Visit CDC-INFO	About CDC	FOIA	Ff 🎔 🞯 in 🜲
Call 800-232-4636	Jobs	No Fear Act	
	Funding	OIG	► 🥸 🚾 🎐 🖂
🞽 Email CDC-INFO	Policies	Nondiscrimination	







#### U.S. Department of Health & Human Services



