Download Data 🕹

Q

Coronavirus Disease 2019 (COVID-19)

CDC COVID Data Tracker

Maps, charts, and data provided by the CDC

Vaccinations

Case Trends ▼

COVID-19 Vaccinations in the United States

Laboratory **▼**

Global Cases and Deaths ▼

Overall US COVID-19 Vaccine Distribution and Administration

County View ▼

Total Number of People Initiating **Total Doses Distributed** Vaccination (1st Dose Received) 29,380,125 10,278,462 CDC | Updated: Jan 13 2021 As of 9:00am ET

Federal Pharmacy Partnership for Long-Term Care Program (Subset of Overall Numbers)

Term Care Facilities 4,556,575

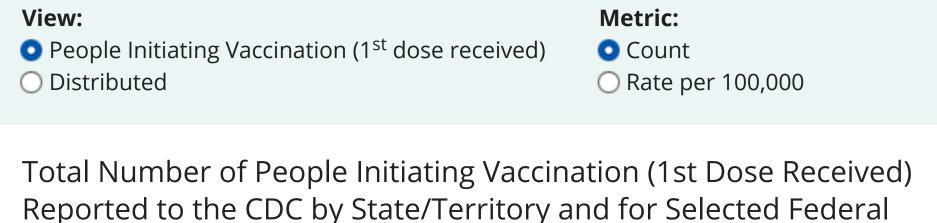
Doses Distributed for Use in Long-

Long-Term Care Facilities 1,084,177

Number of People Initiating

Vaccination (1st Dose Received) in

CDC | Updated: Jan 13 2021 As of 9:00am ET

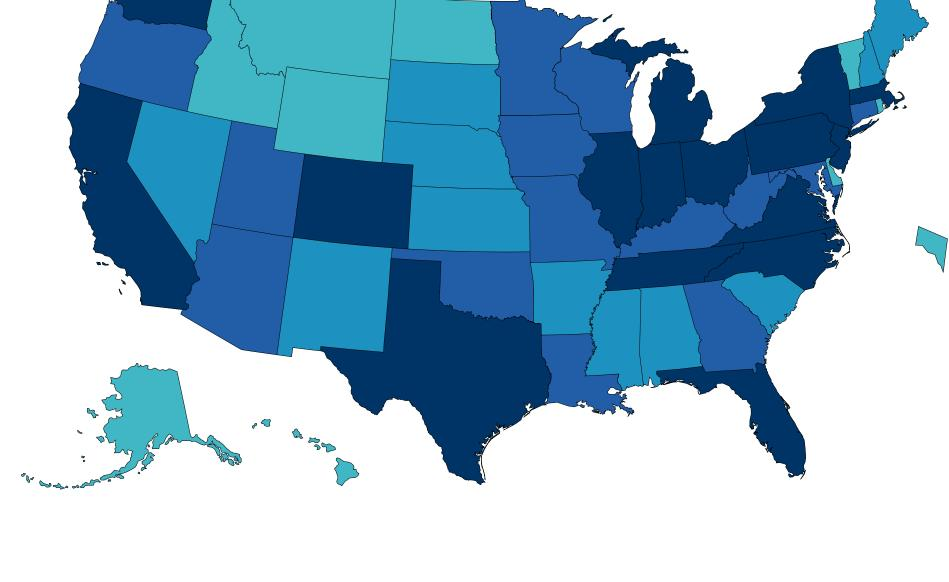


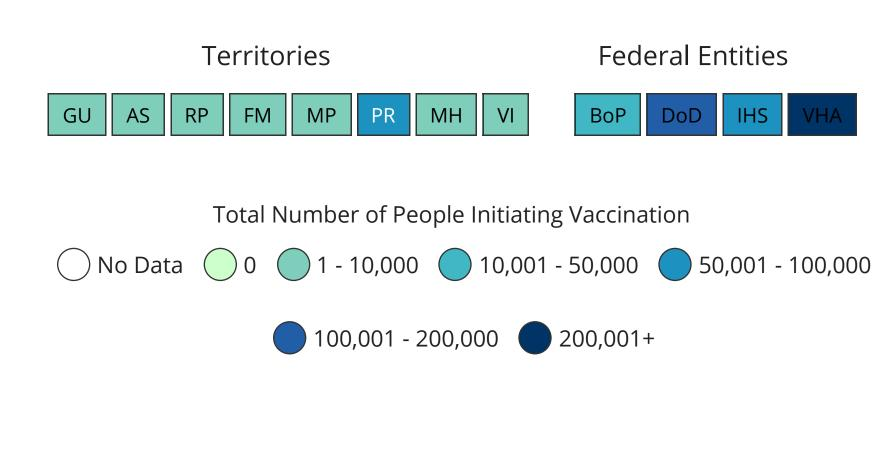
Unique Populations ▼

COVID-19 Home

Community Impact ▼

Entities





State/Territory/Federal Entity **\$**

COVID-19 Vaccinations in the United States

CDC | Updated: Jan 13 2021 12:16PM

Vaccination data reported on the CDC COVID Data Tracker may differ from data reported by states and territories for several reasons:

Want to know more about COVID-19 vaccinations?

Learn more about recommendations, product information, and more on CDC's COVID-19 Vaccination landing page.

160975

57800

Data may be updated on different schedules and reflect data "as of" different dates or times of day. There may be a delay between the time a vaccination record appears in a state or jurisdictional system and when it is received by CDC. Occasionally, there are technical issues related to data processing or transmission. For example, there may be missing or invalid data that result in some of the records being rejected by CDC systems, or doses reported to CDC through more than one data stream may not be able to be deduplicated. When issues arise, CDC works closely with the states,

110709

17794

Data Tracker are updated daily, Monday through Friday, between 1:30 pm and 6:00 pm. Updates will occur the following day when reporting coincides with a federal holiday.

8982

9987

territories, and federal entities to resolve the problem. CDC receives vaccine administration information from multiple sources, including jurisdictional immunization information systems, pharmacies, federal agencies receiving a direct vaccine allocation, and the Vaccine Administration Management System (VAMS), which supports temporary, mobile, or satellite clinics. Validation and

business rules applied to prevent data duplication may cause data presented on the COVID Data Tracker to differ from what is in state immunization systems and dashboards. Every effort is made to reconcile doses administered that are reported through more than one system but, in certain circumstances, some vaccine doses administered could be counted more than once. Healthcare providers report doses administered to federal, state, territorial, and local agencies up to 72 hours after administration. There may be additional lag for data to be transmitted from the federal, state, territorial, or local agency to CDC. A large difference between the number of doses distributed and the number of people initiating vaccination is expected at this point in the COVID-19 vaccination program due to several factors, including the time between doses being shipped and received, the time it takes for administered doses to be reported to CDC, and management of available vaccine stocks by jurisdictions and federal pharmacy partners.

Data on doses of Pfizer-BioNTech and Moderna vaccine distributed and administered include those received by CDC as of 6:00 am ET on the day of reporting. Vaccination data on the CDC COVID

administered. However, some federal sites may report such doses to both the jurisdiction and to the federal entity. The "Rate per 100,000" metric displays as "n/a" for federal entities because population-based rates are not applicable. Data for federal entities will display when the "Counts" metric is selected. Veterans Health Administration (VHA) totals include employees, veteran patients, and other federal partners vaccinated by VHA. Definitions:

Doses distributed and administered are reported separately for federal entities. Doses administered by federal entities are not generally attributed to the jurisdictions in which they were

Doses distributedare cumulative counts of COVID-19 vaccine doses recorded as shipped in CDC's Vaccine Tracking System (VTrckS) since December 13, 2020. Doses distributed to a state or territory include those shipped to the jurisdiction and to pharmacies in the jurisdiction through the Federal Pharmacy Partnership for Long-Term Care Program. Total doses administered are cumulative counts of individual COVID-19 vaccine doses administered as reported to CDC by state, territorial, and local public health agencies and federal entities since

West Virginia

Wyoming

December 14, 2020. People receiving 1 or more dosesand people receiving 2 doses were assigned based on information reported to CDC by state, territorial, and local public health agencies and federal entities on dose

number, administration date, recipient ID, and date of submission. Because the method used to determine dose numbers needs to be applied across multiple jurisdictions with different reporting practices, CDC's dose number estimates may differ from those reported by jurisdictions and federal entities. A dose number was determined for nearly all reported doses administered but, because

there are some missing data for dose number, the sum of people receiving 1 or more doses and people receiving 2 doses will not exactly equal the total doses administered.

Long-term care facility (LTCF) data are specific to the Federal Pharmacy Partnership for Long-Term Care (LTC) Programand primarily include skilled nursing and assisted living facilities. Doses administered refers to vaccine administered to LTCF residents and staff, as reported to CDC by the pharmacy partners participating in the program. These data do not include doses administered to LTCF residents and staff outside the Federal Pharmacy Partnership for Long-Term Care Program. Vaccine administration through the federal program launched nationally on December 21 for Pfizer-

BioNTech vaccine and on December 28 for Moderna vaccine. As of January 4, 2021, a total of 56 jurisdictions have started the program. Program start dates varied based on the jurisdiction.

of Micronesia, Guam, Northern Mariana Islands, Palau, Republic of Marshall Islands, and United States Virgin Islands. Differences in the relative size of populations targeted for vaccination across jurisdictions should be considered when comparing population-based rates across jurisdictions.

Privacy

FOIA

Rates per 100,000 population use the U.S. Census Bureau 2019 American Community Survey 1-year population estimates. 2018 population estimates are used for American Samoa, Federated States



HAVE QUESTIONS?

Visit CDC-INFO

Call 800-232-4636



CONNECT WITH CDC

6177

3075

U.S. Department of Health & Human Services USA.gov

CDC INFORMATION

About CDC

Jobs

Funding

Policies