

Search

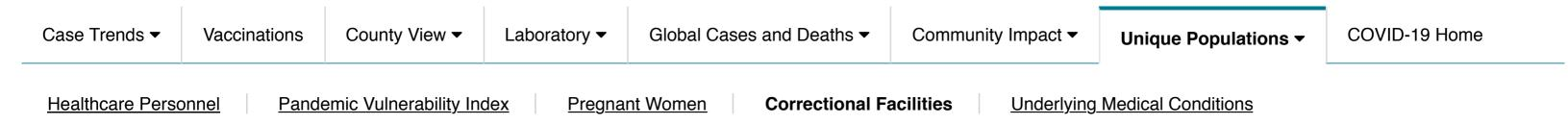
A-Z Index

Q

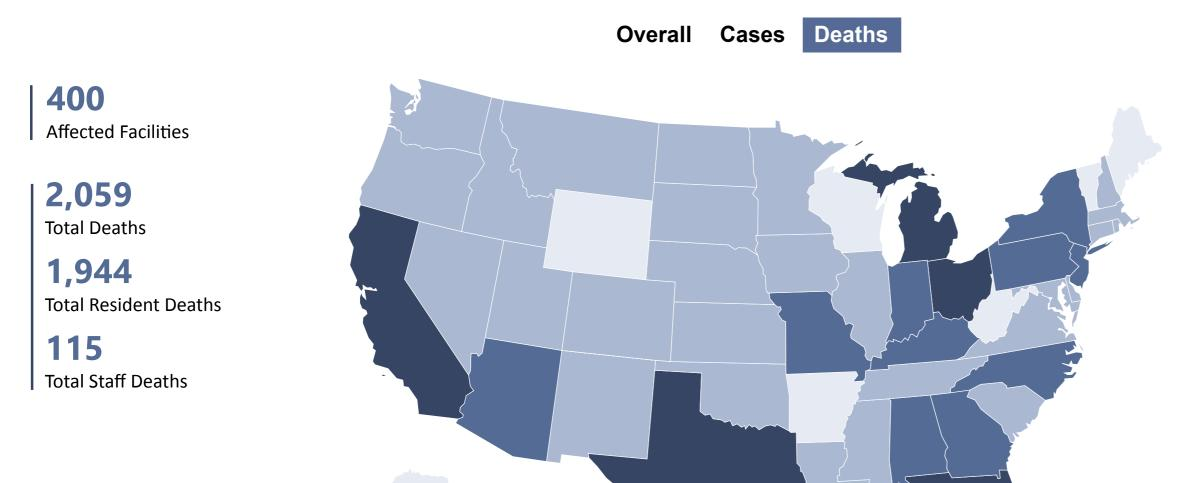
Coronavirus Disease 2019 (COVID-19)

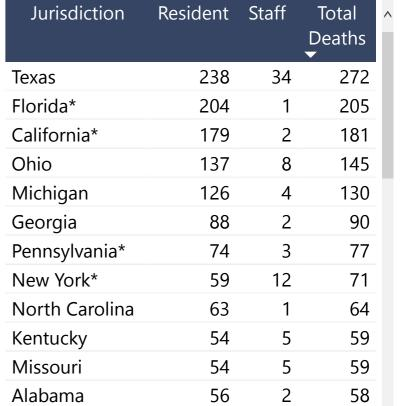
CDC COVID Data Tracker

Maps, charts, and data provided by the CDC



Confirmed COVID-19 Deaths in US Correctional and Detention Facilities By State





Last updated 12-Jan-21	Total Number of Deaths ● A: 0 Deaths ● B: 1-50 Deaths ● C: 51-99 Deaths ● D: 100+ Deaths	31-Mar-20 Reported data from	08-Jan-21 Data Through		
		louiciana*	20	R	<i>1</i> 7
		Virginia	49	0	49 🗸
		Arizona*	51	0	51
		New Jersey	52	0	52
		Indiana	51	4	55

Deaths are reported by state Department of Corrections and the Federal Bureau of Prisons at the facility-level unless indicated by *, which designates cumulative state-wide totals (countywide for DC) from one or more facilities, not named, in addition to deaths reported from any named facilities. Data contain cumulative confirmed COVID-19 counts in U.S. correctional and detention facilities, separately for staff and residents, starting from March 31, 2020. Data collected from the Department of Corrections websites are principally represented by prisons, with exception of a few states that include jails. Citation: UCLA Law COVID-19 Behind Bars Data Project, <u>https://law.ucla.edu/centers/criminal-justice/criminal-justice-program/relatedprograms/covid-19-behind-bars-data-project/</u>

Microsoft Power BI

< 3 of 3 >

in 🎔 F 🖻 🗸

Want to learn more about COVID-19 in correctional facilities?

Find more information and resources

View and Download COVID-19 Case Surveillance Public Use Data

HAV	'E QUESTIONS?	
	Visit CDC-INFO	

Call 800-232-4636

Email CDC-INFO

• Open 24/7

CDC INFORMATION About CDC Jobs

Funding

Policies

File Viewers & Players

FOIA No Fear Act OIG

Privacy

Nondiscrimination

Accessibility

CONNECT WITH CDC

F ♥ ◎ in ♣

U.S. Department of Health & Human Services



